MILLIMAN RESEARCH REPORT

Medicare Shared Savings Program: ACO financial results for 2020

October 2021

Matthew Smith, FSA, MAAA Brent Jensen, FSA, MAAA Colleen Norris, FSA, MAAA Jacob Anderson

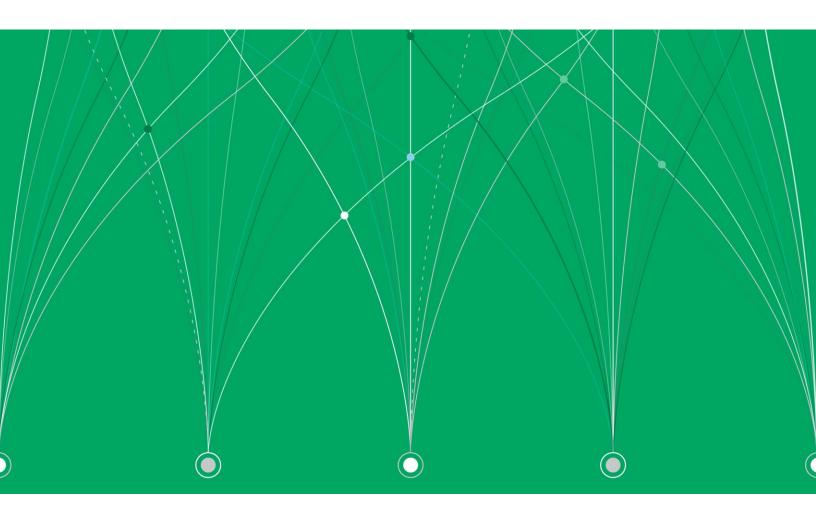




Table of Contents

INTRODUCTION	1
THE MSSP ACO MARKET	2
FIGURE 1A: ACO PARTICIPANTS BY YEAR	2
FIGURE 1B: TRACK 1 ACO PARTICIPANTS BY YEAR	3
FIGURE 1C: UPSIDE ONLY ACO PARTICIPANTS BY YEAR	3
FIGURE 1D: ACO PARTICIPANTS WITH UPSIDE AND DOWNSIDE RISK BY YEAR	4
FIGURE 2A: MSSP TRACK DETAIL	5
FIGURE 2B: ANNUAL DISTRIBUTION OF ACOS BY TRACK	5
FIGURE 3: DISTRIBUTION OF ACOS BY 2020 MEMBERSHIP LEVELS	6
FIGURE 4: DISTRIBUTION OF ACOS BY 2020 PROVIDER LEVELS	6
GROSS SAVINGS RATES	7
FIGURE 5A: 2020 GROSS SAVINGS RATE DISTRIBUTION	7
FIGURE 5B: 2018 GROSS SAVINGS RATE DISTRIBUTION	7
FIGURE 6: AVERAGE GROSS SAVINGS RATE BY YEAR	8
FIGURE 7: AVERAGE GROSS SAVINGS RATE DISTRIBUTION BY YEAR	8
OBSERVATIONS ON GROSS SAVINGS RATES	9
FIGURE 8: GROSS SAVINGS RATE DISTRIBUTION BY MSSP RISK LEVEL	9
FIGURE 9: GROSS SAVINGS RATE DISTRIBUTION BY MEMBER COUNT PERCENTILE	10
FIGURE 10: GROSS SAVINGS RATE DISTRIBUTION BY PROVIDER COUNT PERCENTILE	11
FIGURE 11: GROSS SAVINGS RATE DISTRIBUTION BY BENCHMARK PERCENTILE	11
FIGURE 12: GROSS SAVINGS RATE DISTRIBUTION BY RISK SCORE PERCENTILE	12
FIGURE 13: GROSS SAVINGS RATE DISTRIBUTION BY LOW VS HIGH REVENUE	13
FIGURE 14: GROSS SAVINGS RATE DISTRIBUTION BY INITIAL START DATE	14
FIGURE 15: GROSS SAVINGS RATE DISTRIBUTION BY QUALITY SCORE RANGE	14
FIGURE 16: GROSS SAVINGS RATE DISTRIBUTION BY QUALITY SCORE RANGE, LOW AND HIGH REVENUE	15
LIMITATIONS AND DATA RELIANCE	16
QUALIFICATIONS	16
APPENDIX A – ACO CHARACTERISTICS	17
ADDENDIV D. 2020 DATA	40

Introduction

Over the last decade accountable care organizations (ACOs) have emerged as a major force in the way healthcare is delivered in this country. The ACO model, comprised of doctors, hospitals, and other healthcare providers, aims to provide a structure for better coordinated, more efficient care, and by doing so, reduce overall healthcare expenditures.

Although various forms of "accountable care" have existed for decades, the Centers for Medicare and Medicaid Services (CMS) has been a significant force in driving the development of the modern ACO structure and the promulgation of this payment arrangement nationwide. Today, Medicare fee-for-service (FFS) ACOs exist in every state, representing a wide variety of provider arrangements. As of January 2021, there were 477 Medicare Shared Savings Program (MSSP) ACOs operating in all 50 states and the District of Columbia, serving just over 10.7 million Medicare beneficiaries; additional beneficiaries are aligned with non-MSSP ACO related organizations such as Next Generation ACOs.

Given that MSSPs represent such a large portion of the Medicare FFS landscape, it is worthwhile to look at the available data for how ACO have performed and evolved over time. We can then use this data to better understand what MSSP features may be associated with financial success. It is just as important to see what factors are not correlated with success or failure in the program.

In order to provide insights on these drivers, this report analyzes and summarizes the calendar year (CY) 2020 experience for ACOs under MSSP as reported by the 2020 Shared Savings Program (SSP) ACO Public Use Files (PUFs), published by CMS.² This report also references previous PUFs, from 2015-2019, to highlight key MSSP trends and patterns in shared savings/loss rates, participation, and other key metrics.

The year 2020 was a very unusual year due to the COVID-19 pandemic, and ACO financial results may have been materially impacted by the pandemic as well as CMS's modifications to MSSP rules and regulations.³ Due to the potential for skewed results, as well as to highlight potentially longer-term observations, all of the exhibits we present relating to savings will show more than just 2020 savings outcomes. We discuss this in further detail later in the paper.

A full list of ACOs included in our analysis is provided in Appendices 1 and 2. Some ACOs may be excluded from our analysis for the following reasons:

- The ACO participated in a non-MSSP Medicare model, such as Next Generation, Pioneer, or Direct Contracting.
- The ACO did not participate in any Medicare model (such as a Commercial only ACO).
- The ACO was new to MSSP in 2021, or terminated before 2015.

To avoid having results from various markets affect the comparisons, this analysis excludes all non-Medicare results for ACOs that participate in multiple lines of business such as commercial or Medicaid.

The primary purpose of this report is to provide relevant, timely, and useful information about the state of the MSSP ACO market. Results are summarized on a composite basis for all ACOs except where otherwise noted. This report also highlights differences between various types of ACOs where relevant.

The primary financial metric analyzed for this report is the gross savings rate. The gross savings (or losses) represents the total dollars saved (or lost) against CMS's benchmarks. This is distinct from the net savings that represent the portion of the gross savings shared with the plans, which depends on the tier, quality rating, and other factors. In this paper we will use "gross savings" and "savings" interchangeably; net savings will be explicitly referred to as such where relevant.⁴

¹ Centers for Medicare and Medicaid Services (January 2021). Shared Savings Program Fast Facts. Retrieved October 15, 2021, from: https://www.cms.gov/files/document/2021-shared-savings-program-fast-facts.pdf.

² Centers for Medicare and Medicaid Services (August 2021). Performance Year Financial and Quality Results. Retrieved October 4, 2021, from: https://data.cms.gov/medicare-shared-savings-program/performance-year-financial-and-quality-results.

³ Centers for Medicare and Medicaid Services (November 2020). Medicare Shared Savings Program: CMS Flexibilities to Fight COVID-19. Retrieved October 4, 2021, from:,https://www.cms.gov/files/document/covid-ifc-2-medicare-shared-savings-program.pdf.

⁴ From the PUFs we use as gross savings the variable "sav_rate," which CMS defines as "Total Benchmark Expenditures Minus Assigned Beneficiary Expenditures as a percent of Total Benchmark Expenditures."

Additional selected metrics focus primarily on values that underlie or correlate with the savings rates. The methodology and formulas behind these metrics are documented by CMS.⁵

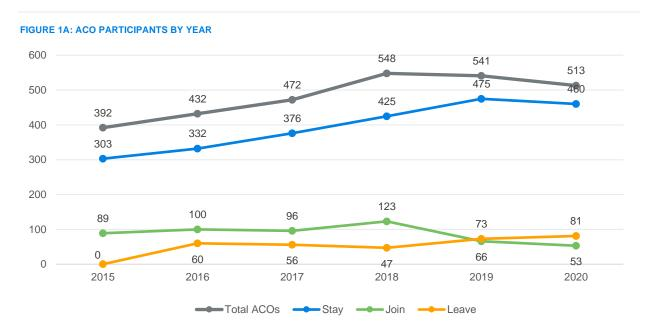
The body of this report contains summarized results of our analysis. The following appendices provide additional data that may be of interest to report users:

Appendix A provides a list of each MSSP ACO in the PUFs between 2015 and 2020, along with their CMS-provided ID, their state(s), initial start date, and risk track for each of 2015 through 2020.

Appendix B provides a list of each ACO, along with their 2020 beneficiary count, provider count, quality score, average population risk score, benchmark, and savings rate.

The MSSP ACO market

Every year, some number of ACOs join and leave the MSSP market. Figure 1A shows the total number of ACOs in the market in each year from 2015 through 2020, as well as the total number of ACOs who joined, stayed, or left MSSP. We also show summaries for Track 1 (upside only) and all Non-Track 1 (upside and downside risk) ACOs.



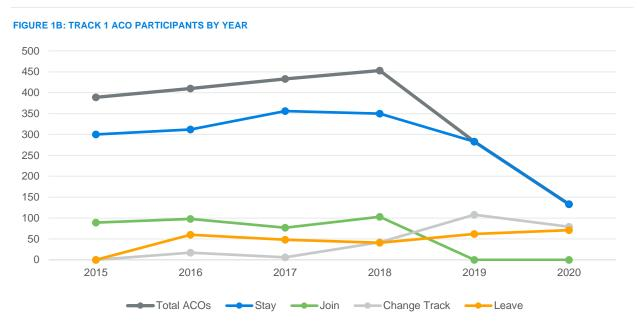
We can also examine the movement in ACOs based on risk track. Through 2019, the majority of all MSSP ACOs were participating in a Track 1 (upside only) model.

However, from 2019 onward, MSSP has seen a rapid shift away from the Track 1 model. This is due to two factors:

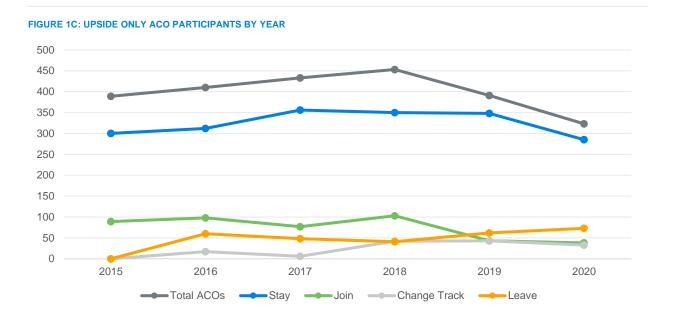
- 1. The original MSSP rules stated that ACOs could only remain in Track 1 for six years, meaning that the oldest ACOs were required to leave Track 1.
- The Pathways to Success program required that all new or renewing ACOs had to apply for a Basic or Enhanced track starting in 2019; as ACO contracts were set for three years before the introduction of Pathways to Success, renewing ACOs had to depart Track 1 in 2019, 2020, and 2021 (the latter of which will be reflected in the 2021 PUF, which will be released in 2022).

⁵ Centers for Medicare and Medicaid Services (August 2020). Medicare Shared Savings Program, Shared Savings and Losses and Assignment Methodology, Specifications. Retrieved October 4, 2021, from: https://www.cms.gov/files/document/shared-savings-losses-assignment-spec-v8.pdf-0

We track these shifts in the Figure 1B, which shows the same chart as 1A, but only for Track 1 ACOs. Completing the picture of stay/join/leave is a new line charting the number of Track 1 ACOs that changed tracks. Note that for 2019-2020, the "Stay" and "Total ACOs" line overlap, since there are no more joiners due to the restriction on new applicants for PY2020.



In addition to Track 1, two of the new Pathways to Success tracks, Basic A and Basic B, are also upside only. We can therefore follow the rate of upside only ACOs, inclusive of these two new tracks. Figure 1C shows these trends. Even including Basic A and Basic B, the number of ACOs in upside-only tracks has been substantially declining, though the two figures combined demonstrate that many ACOs have transitioned from Track 1 to either Basic A or Basic B.



While there has been an overall decrease in the number of ACOs participating in the MSSP program between 2018 and 2020, most of this decrease in participation has been driven by ACOs in upside-only risk tracks (Track 1) leaving the program, possibly to avoid taking on downside risk under the Pathways to Success model.

The number of ACOs that are already participating in some form of downside risk (see Figure 1D) has been growing steadily over time (with minimal withdrawals) and has grown significantly since the introduction of the Pathways to Success model where MSSPs are transitioned over time to taking on downside risk.

We can also observe that the rate of ACOs with two-sided risk leaving the program has steadily declined; the total number of leavers has been relatively flat year to year from 2017-2020, even as the total number of participants has rapidly increased. The inverse pattern can be observed in the upside-only tracks; from 2018-2020, the number of leavers increased, even as the total number of remaining ACOs in upside only has shrunk.

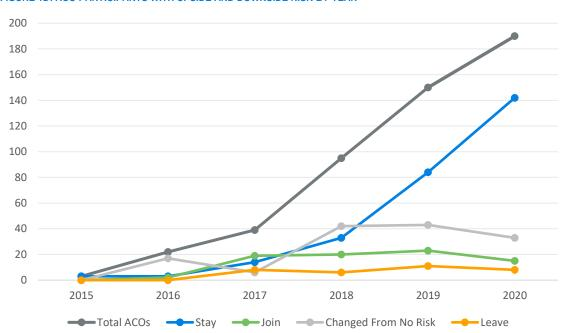


FIGURE 1D: ACO PARTICIPANTS WITH UPSIDE AND DOWNSIDE RISK BY YEAR

As noted above, we can segregate MSSPs based on the level of downside risk taken. In addition to breaking out upside only, we have organized MSSPs separately based on the level of downside risk taken as follows:

- No risk: No shared losses or downside risk (i.e., upside only)
- Low risk: Maximum shared losses at or below 10% of benchmark
- <u>High risk</u>: Maximum shared losses above 10% of benchmark

We provide additional detail in Figure 2A.6

⁶ Pre-Pathways to Success values obtained from: Centers for Medicare and Medicaid Services (July 2017). Fact Sheet: New Accountable Care Organization Model Opportunity: Medicare ACO Track 1+ Model. Retrieved October 4, 2021, from: https://www.cms.gov/Medicare/Medicare-Fee-for-Service-Payment/sharedsavingsprogram/Downloads/New-Accountable-Care-Organization-Model-Opportunity-Fact-Sheet.pdf..

Basic and Enhanced values obtained from: Centers for Medicare and Medicaid Services (April 2021). Basic and Enhanced values from CMS Shared Savings Program Participation Options for Performance Year 2022. Retrieved October 4, 2021, from: https://www.cms.gov/Medicare/Medicare-Fee-for-Service-Payment/sharedsavingsprogram/Downloads/ssp-aco-participation-options.pdf.

FIGURE 2A: MSSP TRACK DETAIL

	Pre Pathways to Success						Enhanced		
	Track 1	Track 1+	Track 2	Track 3	Level A/B	Level C	Level D	Level E	Track
Risk Level	No Risk	Low Risk	Low Risk	High Risk	None	Low Risk	Low Risk	Low Risk	High Risk
Available to New Entrants	No	No	No	No	Yes	Yes	Yes	Yes	Yes
Max Shared Savings Rate	50%	50%	60%	75%	40%	50%	50%	50%	75%
Max Savings as % of Benchmark	10%	10%	15%	20%	10%	10%	10%	10%	20%
Max Shared Losses Rate	n/a	30%	60%	75%	n/a	30%	30%	30%	75%
Max Losses as % of Benchmark	n/a	4%	5-10%	15%	n/a	1%	2%	4%	15%

Using these categories, we can also observe the changing distribution between MSSP risk levels through 2020.

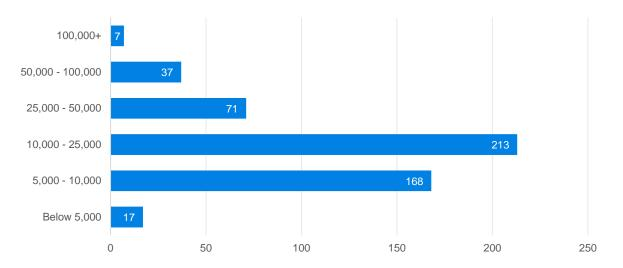
As with Figures 1C and 1D, we observe an expansion of risk-taking ACOs over time, either as a result of program requirements to move toward taking downside risk or ACOs being more inclined to take downside risk with greater upside potential. We also note that there has been substantial growth in the low-risk track MSSPs and high-risk track MSSPs beginning in 2018 and 2016, respectively.

100% 90% 80% 70% 60% 50% 40% 30% 20% 10% 0% 2015 2016 2018 2019 2017 2020 ■No Risk ■Low Risk ■High Risk

FIGURE 2B: ANNUAL DISTRIBUTION OF ACOS BY TRACK

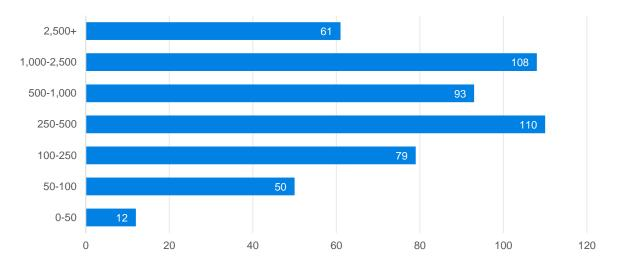
In addition to distribution across risk tracks, ACOs can vary substantially in terms of numbers of members served, with most ACOs having between 5,000 and 25,000 beneficiaries in 2020. Figure 3 shows the number of ACOs by 2020 membership levels.

FIGURE 3: DISTRIBUTION OF ACOS BY 2020 MEMBERSHIP LEVELS



Another way to examine the distribution of ACOs by size is provider count (based on the number of NPIs contracted with an ACO), as shown in Figure 4.⁷

FIGURE 4: DISTRIBUTION OF ACOS BY 2020 PROVIDER LEVELS



⁷ The count of providers defined in the PUFs is "based on the ACO's certified participant list used in financial reconciliation and information in the Medicare Provider Enrollment, Chain, and Ownership System (PECOS)." This count of providers is on a per-NPI basis.

Gross savings rates

The remainder of this report focuses on gross savings rates for ACOs. We first discuss high-level data on ACO savings rates; subsequent sections will discuss observations and correlations around these savings rates.

In our savings rates exhibits, we primarily focus on 2020, with 2018 shown as a comparison point. We add a comparison point because we consider it realistic that some of the 2020 savings results will be materially impacted by COVID-19 such that 2020 is less indicative of overall ACO trends. We decided to compare against 2018 instead of 2019 due to the large number of ACOs joining and leaving the program mid-year as CMS introduced Pathways to Success.

DISTRIBUTION OF ACO SAVINGS RATES BY YEAR

On average, ACOs have generated savings (compared to the benchmark) over time, and 2020 is no exception. In 2020, the average savings rate across ACOs was 3.7%. This savings rate represents a composite across ACOs, with considerable variances by individual ACO. Figures 5A and 5B summarize the number of ACOs within ranges of savings rates specific to 2020 and 2018, respectively.

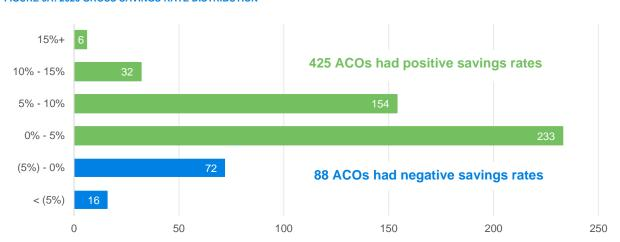


FIGURE 5A: 2020 GROSS SAVINGS RATE DISTRIBUTION

In 2020, 83% of all ACOs reported positive savings, and 37% had savings above 5%. Both values represent a substantial shift against 2018 as shown in Figure 5B.

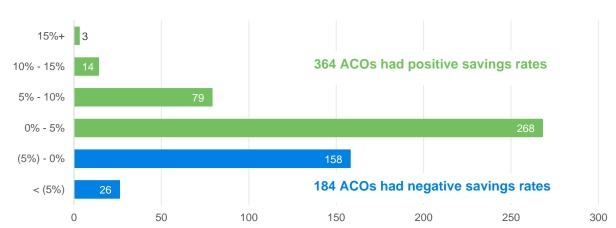
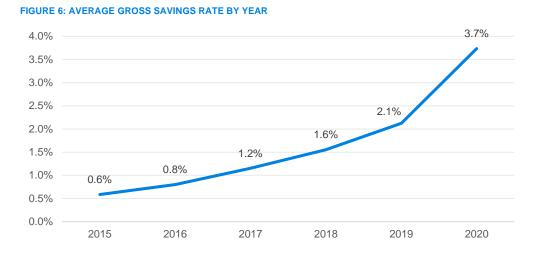


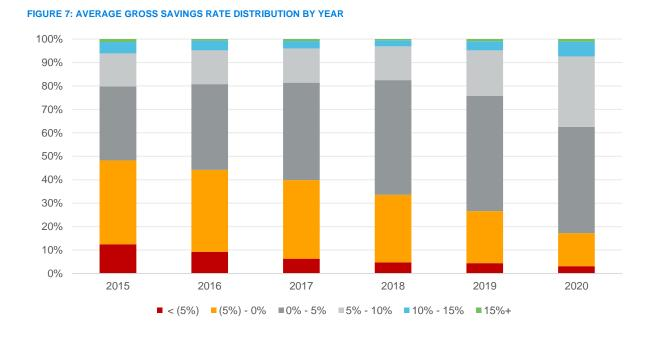
FIGURE 5B: 2018 GROSS SAVINGS RATE DISTRIBUTION

AVERAGE SAVINGS RATES BY YEAR

Savings rates for specific ACOs have varied between performance years, but the overall MSSP trend is that ACOs are generating increased savings over time. Figure 6 summarizes the average savings rate by year; while the 2020 savings rate may have been materially improved by COVID-19 impacts on claims, the longer-term pattern in savings has been relatively steady and positive. As low-performing ACOs exit the program and remaining ACOs improve their ability to manage care and expenditures, the average savings rate has increased.



Additionally, we observe a steadily decreasing share of ACOs with losses from 2015 onwards. We also observe an increasing share of ACOs with 5% or higher gains starting in 2019, predating the COVID-19 pandemic. Figure 7 illustrates these patterns.



Medicare Shared Savings Program: ACO financial results for 2020

Observations on gross savings rates

In this section, we show the distribution of achieved savings rates based on various characteristics, such as size, revenues, risk scores, and quality scores. These exhibits illustrate the variability that exists in the ACO space. Additional data underlying the results is provided in the Appendices to allow for user reference and benchmarking purposes. As noted earlier in the paper, due to the potential for the COVID-19 pandemic to skew 2020 results, and the potential skew on 2019 results due to Pathways to Success shifting the timing of around new ACOs and changes in tracks, we display results and observations for both 2020 and 2018.

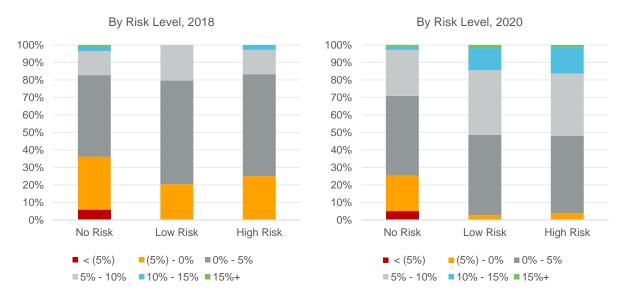
An earlier Milliman study performed statistical analyses on a number of plan characteristics, including factors outside the PUF files, against the 2019A PUF data ⁸. This analysis can reasonably be compared to that study, and indeed a number of its conclusions are similar. We recommend that interested readers consider both analyses while developing a better understanding of the underlying drivers of ACO performance.

TRACK

As shown in Figures 1A through 2B above, there has been substantial shifting in the distribution of ACOs by track in 2020. As of 2018, approximately 80% of ACOs were in Track 1, while by 2020 that number dropped to just over 25%. While some of this shift was Track 1 ACOs moving to Basic A or Basic B, there have nevertheless been substantial shifts between levels of risk. We therefore consider it important to examine the distribution of savings rates by risk levels.

In Figure 8, we show the distribution of savings rates for the same groupings of risk levels used in Figures 2A and 2B (No Risk, Low Risk, and High Risk), separately for 2018 and 2020. Over the two years, the figures below demonstrate that there has been a broad pattern of savings rates being higher for ACOs that are taking on risk, as compared to the upside-only ACOs. However, we have not observed a pattern of material savings rates differences between low-risk and high-risk ACOs.





⁸ Milliman (August 2021). What predictive analytics can tell us about key drivers of MSSP results: 2021 update. https://www.milliman.com/-/media/milliman/pdfs/2021-articles/8-25-21-what-predictive-analytics-can-tell-us.ashx

ACO SIZE

One possible characteristic associated with savings rate variation is ACO size. All else being equal, it is reasonable to expect random noise to have a relatively larger impact on savings rates for small ACOs while larger ACOs have more stable levels of savings.

As shown in Figure 9, actual savings rates for both 2018 and 2020 are broadly consistent with this theoretical expectation, with the largest gains and losses generally being associated with smaller ACOs, and relatively more average outcomes generally being associated with larger ACOs.

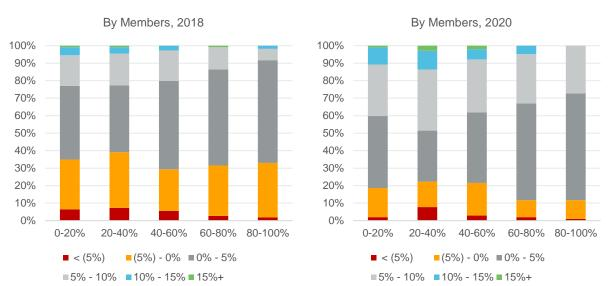


FIGURE 9: GROSS SAVINGS RATE DISTRIBUTION BY MEMBER COUNT PERCENTILE

We also tracked the savings rates based on the number of providers instead of number of beneficiaries. We show these results below. As you can see in Figure 10, the two sets of graphs broadly parallel each other. Given that we would normally expect the largest ACOs to have more beneficiaries and more providers, and the smallest ACOs to have fewer beneficiaries and fewer providers, this is not surprising.

However, we note that the tables, while broadly similar, are not precisely parallel. For instance, in 2020 the proportion of ACOs with savings rates of 5% or more decreases in each step as the size of providers grows, while this is not the case in Figure 9. Similarly, the 2020 portion of Figure 10 shows a clear maximum number of ACOs with losses in the 40% to 60% size range, while the relationship between size and savings is not nearly as distinct in terms of membership, as shown in Figure 9.

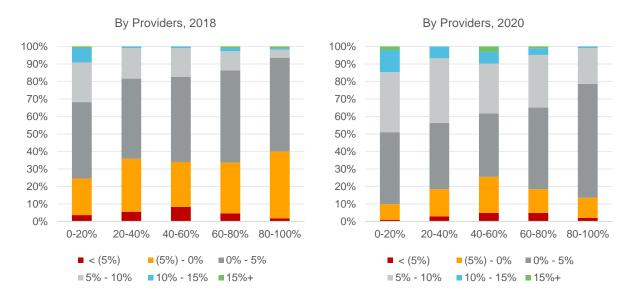


FIGURE 10: GROSS SAVINGS RATE DISTRIBUTION BY PROVIDER COUNT PERCENTILE

BENCHMARK RATES

ACOs across the country receive substantially different benchmark rates depending on area, mix of member types, and population risk score.

In Figure 11, we observe that the highest benchmark ACOs tend to achieve a wider range of results than lower benchmark ACOs; in particular, there is a higher percentage of ACOs with large gains for the ACOs with the highest 20% of benchmarks.

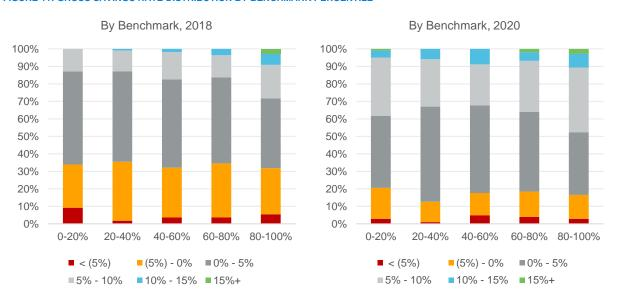


FIGURE 11: GROSS SAVINGS RATE DISTRIBUTION BY BENCHMARK PERCENTILE

RISK SCORES

Given that benchmark rates are, in part, a function of risk scores, we examined the population risk scores as well. Here, the PUFs provide normalized CMS-HCC risk scores and member counts separately by Medicare Eligibility Category:

- ESRD
- Disabled
- Aged, Dual
- Aged, Non-Dual

For the purposes of this calculation, we blended the risk scores across categories using member-weighted risk scores. Please note that a more precise calculation would factor in the impact of area as well as the baseline benchmark differences for the four categories.

Here we observe a substantial correlation between large achieved savings rates and higher population risk scores. Unlike the benchmark rates, however, there is no corresponding increase in the rate of ACOs with losses at higher risk scores.

We also note a correlation between large achieved savings rates and particularly low population risk scores. In the event that savings were driven by coding patterns, or by a handful of ACOs focusing on high-cost diseases for selected population groups, we might expect savings to be greatest for the highest risk score ACOs and lowest for the lowest risk score ACOs. Instead, we observe a pattern more like an inverted V; ACOs with highest risk scores or the lowest risk scores tend to have greater savings, and the ACOs with middling risk scores tend to have lesser savings.

By Risk Score, 2018 By Risk Score, 2020 100% 100% 90% 90% 80% 80% 70% 70% 60% 60% 50% 50% 40% 40% 30% 30% 20% 20% 10% 10% 0% 0% 0-20% 20-40% 40-60% 60-80% 80-100% 0-20% 20-40% 40-60% 60-80% 80-100% **<** (5%) **(5%)** - 0% ■ 0% - 5% < (5%)</p> -(5%) - 0%■ 0% - 5% ■5% - 10% **10%** - 15% **■**15%+ ■5% - 10% ■10% - 15% **■** 15%+

FIGURE 12: GROSS SAVINGS RATE DISTRIBUTION BY RISK SCORE PERCENTILE

LOW/HIGH REVENUE

Per the December 21, 2018, Pathways to Success final rule and press release from CMS, an ACO is designated as low or high revenue based on the ratio of the revenue of its ACO participating providers as compared to the total Medicare expenditures of the ACO's assigned beneficiaries; if the ratio is 35% or higher, the ACO is designated as "high revenue," and if it is under 35%, it is designated as "low revenue."

⁹ Centers for Medicare and Medicaid Services (December 2018). Fact Sheet: Final Rule Creates Pathways to Success for the Medicare Shared Savings Program. Retrieved October 4, 2021, from: https://www.cms.gov/newsroom/fact-sheets/final-rule-creates-pathways-success-medicare-shared-savings-program

CMS further noted that "low-revenue ACOs (which are typically composed of physician practices and rural hospitals) outperform high-revenue ACOs (typically ACOs that include hospitals)." We have analyzed the PUF data split by low versus high revenue designation and have observed a similar pattern. Figure 13 below shows the distribution of savings rates by low-revenue versus high-revenue ACOs; the low-revenue ACOs have substantially more ACOs with 5% to 10%, 10% to 15%, and 15%+ savings rates, and substantially fewer ACOs with negative savings rates.

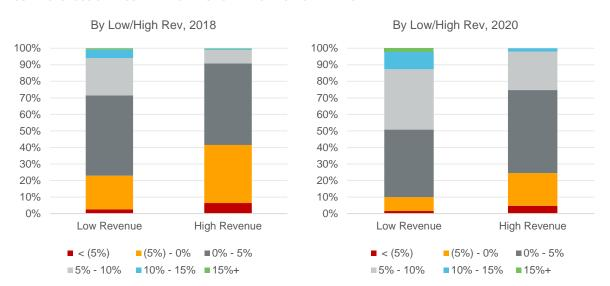


FIGURE 13: GROSS SAVINGS RATE DISTRIBUTION BY LOW VS HIGH REVENUE

INITIAL START DATE/DURATION

Another potentially relevant contributor to savings is duration of time in MSSP. It can take new ACOs some time to reach performance levels that would result in positive savings; additionally, for longer-term ACOs there may be some survivor bias, as the lowest performing ACOs are likelier to have left the program.

In Figure 14, we tracked the savings rate distribution sorted by initial start date. The left-most column is the 2012 start date, the right-most three columns are the most recent start dates (current year, prior year, two years prior), and the second column from the left represents all other time periods.

In this chart, we can see that the longest-tenured ACOs (2012 start date) have done particularly well; meanwhile, there is no clear relative pattern of over- or under-achievement for ACOs in their first, second, or third year.

However, we note that the 2018 cohort achieved lower savings rates than other cohorts in both 2018 and 2020. The 2018 cohort was the last set of ACOs that was grandfathered into Tracks 1, 2, and 3, which did not have a regional adjustment component on the first contract period. It is possible that this drove some of the observed results for this cohort.

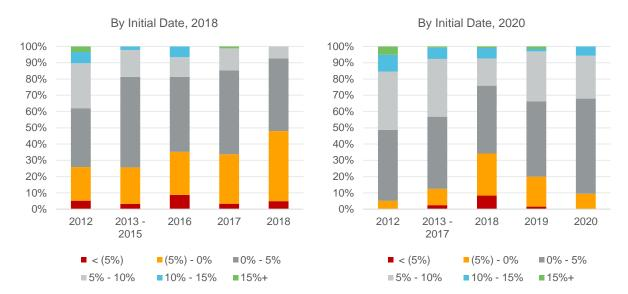


FIGURE 14: GROSS SAVINGS RATE DISTRIBUTION BY INITIAL START DATE

QUALITY

We also note that quality scores can impact net savings. As noted in CMS's documentation, the final (net) shared savings rate is the product of the quality score and the gross sharing rate.¹⁰

However, we considered it possible that there would be an additional association between quality scores and <u>gross</u> savings. We therefore tested the relationship between quality scores and gross savings rates based on the 2018 and 2020 data, as shown in Figure 15. As you can see, we did not observe a strong relationship between quality scores and achieved gross savings rates. In particular, we note that in 2018, ACOs that received a 1.0 quality score did relatively worse than the other observed cohorts on a gross savings basis.

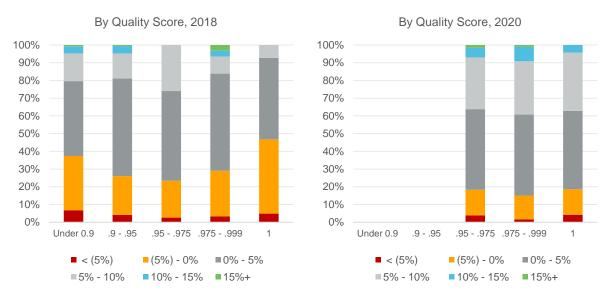


FIGURE 15: GROSS SAVINGS RATE DISTRIBUTION BY QUALITY SCORE RANGE

¹⁰ Centers for Medicare and Medicaid Services (August 2020). Medicare Shared Savings Program, Shared Savings and Losses and Assignment Methodology, Specifications. Retrieved October 4, 2021, from: https://www.cms.gov/files/document/shared-savings-losses-assignment-spec-v8.pdf-0

We also note that there was a substantial increase to the quality scores between 2018 and 2020, as well as a substantial increase in the overall savings rate in the same time period. These increases were at least in part due to the COVID-19 pandemic (savings rate) as well as the exemptions and modifications introduced during the COVID-19 pandemic (quality scores).

However, in neither 2018 nor 2020 was there a clear relationship between achieved quality score and achieved savings rate inside of either time period.

To further illustrate the relationship between quality score and gross savings, Figure 16 shows the breakdown of savings and quality measures separately for low-revenue and high-revenue plans. Part of the apparent inverse relationship between quality and gross savings in 2018 may be a function of the low-revenue plans (which typically had higher levels of gross savings) tending to have lower quality scores, and the high-revenue plans (which typically had lower levels of gross savings) tending to have higher quality scores.

Here we note the distinction between gross savings and net savings, as quality scores are a direct factor in the net savings amounts. Therefore, even if there is no apparent relationship between quality and gross savings, there may be one with net savings.

We also note that in 2018, a quality score of 1 for both low-revenue and high-revenue plans was associated with average savings rates barely over 0%. This pattern did not repeat in 2020.

FIGURE 16: GROSS SAVINGS RATE DISTRIBUTION BY QUALITY SCORE RANGE, LOW AND HIGH REVENUE

Low Revenue

	2	018	2	020
Quality Score	Count	Savings	Count	Savings
Below 0.9	56	3.2%		
0.9 - 0.925	33	4.8%		
0.925 - 0.95	50	3.3%		
0.95 - 0.975	44	2.8%	115	5.4%
0.975 - 1	16	2.3%	96	5.9%
1	36	0.4%	49	3.7%

High Revenue

	2	018	2	020
Quality Score	Count	Savings	Count	Savings
Below 0.9	91	0.4%		
0.9 - 0.925	34	1.0%		
0.925 - 0.95	52	0.0%		
0.95 - 0.975	33	2.2%	142	2.4%
0.975 - 1	15	1.1%	90	2.5%
1	88	0.2%	21	2.4%

Limitations and data reliance

The results contained in this report were compiled using data and information available in the CMS PUFs. This data was retrieved as of October 4, 2021, from CMS's database.

The information was relied upon as reported and without audit. We performed a limited review of the data for reasonableness and consistency. To the extent that the data reported contained material errors or omissions, the values contained within this report would likewise contain similar reporting errors.

This report is intended for informational purposes only. Milliman makes no representations or warranties regarding the contents of this report. Likewise, readers of this report are instructed that they are to place no reliance upon this report that would result in the creation of any duty or liability under any theory of law by Milliman or its employees to third parties.

The views expressed in this research paper are made by the authors and do not represent the opinions of Milliman, Inc. Other Milliman consultants may hold alternative views and reach different conclusions from those shown.

Qualifications

Guidelines issued by the American Academy of Actuaries require actuaries to include their professional qualifications in all actuarial communications. Matthew Smith, Brent Jensen, and Colleen Norris are members of the American Academy of Actuaries and meet the qualification standards for performing the analyses in this report.



Milliman is among the world's largest providers of actuarial and related products and services. The firm has consulting practices in life insurance and financial services, property & casualty insurance, healthcare, and employee benefits. Founded in 1947, Milliman is an independent firm with offices in major cities around the globe.

milliman.com

CONTACT

Matthew Smith matthew.smith@milliman.com

Brent Jensen brent.jensen@milliman.com

Colleen Norris colleen.norris@milliman.com

Jacob Anderson jacob.anderson@milliman.com

Appendix A – ACO Characteristics

						Track by Year				
2015-2017 ID	2018-2020 ID	Name	State (most recent year)	Initial Start Date	2015	2016	2017	2018	2019	2020
A67373	A1001	Palm Beach Accountable Care Organization	FL	Jul-12	Track 1	Track 1	Track 1	Track 1	Enhanced	Enhanced
A38665	A1002	CCACO	NY, NJ	Apr-12	Track 1	Track 1	Track 1	Track 1	Track 1	
A76261	A1006	Hackensack Alliance ACO	NJ, NY	Apr-12	Track 1	Track 1	Track 1	Track 1	Basic B	Basic B
A39692		Primary Partners, LLC	FL	Apr-12	Track 1					
A38596	A1021	NH Accountable Care Partners	NH, MA	Jul-12	Track 1	Track 1	Track 1	Track 1	Track 1	
A60892	A1023	Arizona Connected Care, LLC	AZ	Apr-12	Track 1	Track 1	Track 1	Track 1	Basic B	Basic B
A58483	A1026	Atlantic ACO	NJ	Apr-12	Track 1	Track 1	Track 1	Track 1	Basic E	Basic E
A61599	A1027	Florida Physicians Trust, LLC	FL	Apr-12	Track 1	Track 1	Track 1	Track 1	Basic E	Basic E
A46707	A1032	Premier ACO Physicians Network, LLC	CA	Apr-12	Track 1	Track 1	Track 1	Track 1	Basic B	Basic B
A28708	A1033	Advocate Physician Partners Accountable Care, Inc.	IL	Jul-12	Track 1	Track 1	Track 1	Track 1+	Basic E	Basic E
A04423		Catholic Medical Partners-Accountable Care IPA, Inc.	NY	Apr-12	Track 1					
A85439	A1037	RGV ACO Health Providers, LLC	TX	Apr-12	Track 2				Enhanced	Enhanced
A15929	A1041	West Florida ACO, LLC	FL	Apr-12	Track 1				Enhanced	Enhanced
A64206		Crystal Run Healthcare ACO, LLC	NY, PA	Apr-12	Track 1					
A09903		Jackson Purchase Medical Associates, PSC	IL, KY	Apr-12	Track 1					
A86333		Accountable Healthcare Alliance, PC	MI	Jul-12	Track 1	Track 1				
A76034	A1051	Coastal Carolina Quality Care, Inc.	NC	Apr-12	Track 1	Track 1	Track 1	Track 1+	Enhanced	Enhanced
A05657	A1052	Quality Independent Physicians, LLC	KY, IN	Jul-12	Track 1	Track 1	Track 1	Track 1+	Basic E	Basic E
A67604		AppleCare Medical ACO, LLC	CA	Apr-12	Track 1					
A53334	A1058	Physicians Healthcare Collaborative, LLC	NC	Jan-13	Track 1	Track 1	Track 1	Track 1	Basic B	Basic B
A51279	A1059	Optimus Healthcare Partners, LLC	NJ	Apr-12	Track 1	Track 1	Track 1	Track 1	Basic B	Basic B
A34178	A1061	Ascension Care Management Health Partners Tennessee	TN	Jul-12	Track 1				Enhanced	Enhanced
A24802	A1063	Summa Accountable Care Organization	OH	Jul-12	Track 1	Track 1	Track 1	Track 1	Basic E	Basic E
A01714	A1066	Essentia Health	MN, WI, ND	Jul-12	Track 1				Enhanced	Enhanced
A33196	A1070	Allcare Options, LLC	FL	Jul-12	Track 1	Track 1	Track 1	Track 1	Basic B	Basic B
A05273	A1071	Accountable Care Coalition of Texas, Inc.	TX	Apr-12	Track 1	Track 1	Track 1	Track 1	Track 1	
A65596	A1072	Integrated Care Alliance, LLC	FL	Jul-12	Track 1	Track 1	Track 1	Track 1+		
A27119		Accountable Care Coalition of Northwest Florida, LLC	FL, AL	Jul-12	Track 1	Track 1				

MILLIMAN RESEARCH REPORT

				Initial Start		Track by Year				
2015-2017 ID	2018-2020 ID	Name	State (most recent year)	Date	2015	2016	2017	2018	2019	2020
A99401	A1079	Accountable Care Organization of the North Country, LLC	NY	Apr-12	Track 1	Track 1	Track 1	Track 1	Track 1	
A92107	A1080	Central Maine ACO	ME	Jul-12	Track 1	Track 1	Track 1	Track 1	Basic B	Basic B
A18256	A1083	Accountable Care Coalition of Southeast Wisconsin, LLC	WI	Apr-12	Track 1	Track 2	Track 2	Track 2	Basic E	Basic E
A70756	A1084	Accountable Care Coalition of Coastal Georgia, LLC	GA, SC	Apr-12	Track 1	Track 1	Track 1	Track 1		
A51059		Physicians Collaborative Trust of the Mississippi Gulf Coast, LLC	MS	Apr-12	Track 1					
A20167		North Country ACO	NH, VT	Apr-12	Track 1					
A55129	A1095	Beaumont ACO	MI	Jul-12	Track 1	Track 1	Track 1	Track 1	Enhanced	Enhanced
A30913		Accountable Care Partners, LLC	FL	Jul-12	Track 1					
A09897	A1100	Accountable Care Coalition of The Tri-Counties, LLC	SC	Jul-12	Track 1	Track 1	Track 1	Track 1		
A67345	A1109	WellStar Clinical Partners Medicare ACO, LLC	GA	Jul-12	Track 1	Track 1	Track 1	Track 1	Track 1	
A88776		MARYLAND ACCOUNTABLE CARE ORGANIZATION OF WESTERN MD LLC	MD, PA, WV	Jul-12	Track 1					
A47438		MARYLAND ACCOUNTABLE CARE ORGANIZATION OF EASTERN SHORE LLC	DE, MD	Jul-12	Track 1					
A64629	A1131	Florida Medical Clinic ACO, LLC	FL	Jul-12	Track 1	Track 1	Track 1	Track 1+	Basic E	Basic E
A82596		Accountable Care Coalition of Mount Kisco, LLC	NY, CT	Apr-12	Track 1	Track 1	Track 1			
A16226		St. Thomas Medical Group PLLC	TN	Jul-12	Track 1					
A38110		Medical Practitioners For Affordable Care, LLC	FL	Jul-12	Track 1	Track 1				
A61297		Harbor Medical Associates, PC	MA	Jul-12	Track 1					
A44053	A1153	Texoma ACO, LLC	TX	Jul-12	Track 1	Track 1	Track 1	Track 1		
A87823	A1161	CHS Physician Partners ACO, LLC	NY	Jul-12	Track 1	Track 1	Track 1	Track 1	Basic B	Basic B
A89093		Mosaic Life Care	MO, KS	Jul-12	Track 2					
A97325		John Muir Health Medicare ACO	CA	Jul-12	Track 1					
A65526	A1175	Memorial Hermann Accountable Care Organization	TX	Jul-12	Track 1	Track 1	Track 1	Track 1	Basic B	Basic B
A40874	A1180	Chautauqua Region Associated Medical Partners, LLC	NY, PA	Jul-12	Track 1	Track 1	Track 1	Track 1	Track 1	
A34413		Triad HealthCare Network	NC	Jul-12	Track 1					
A01334		AtlantiCare Health Solutions, Inc.	NJ	Jan-13	Track 1	Track 1				
A52780	A1196	Methodist Alliance for Patients and Physicians	TX	Jul-12	Track 1	Track 1	Track 1	Track 1	Enhanced	Enhanced
A15852		Genesis Accountable Care Organization, LLC	IL, IA	Jul-12	Track 1					
A91882		Revere Health	UT, AZ, NV	Jul-12	Track 1	Track 1	Track 1			

MILLIMAN RESEARCH REPORT

				Initial Start		Track by Year				
2015-2017 ID	2018-2020 ID	Name	State (most recent year)	Date	2015	2016	2017	2018	2019	2020
A05872	A1199	WESTMED Medical Group	NY, CT	Jul-12	Track 1	Track 1	Track 1	Track 1	Enhanced	Enhanced
A46043	A1202	Circle Health Alliance, LLC	MA, NH	Jul-12	Track 1	Track 1	Track 1	Track 1	Track 1	
A10273	A1204	BJC HealthCare ACO, LLC	MO, IL	Jul-12	Track 1				Enhanced	Enhanced
A64218		MPS ACO Physicians, LLC	СТ	Jul-12	Track 1					
A70411		Torrance Memorial Integrated Physicians, LLC	CA	Jul-12	Track 1					
A12621	A1211	CHS ACO	IL	Jul-12	Track 1	Track 1	Track 1	Track 1		
A91115	A1214	John C. Lincoln Accountable Care Organization, LLC	AZ	Jul-12	Track 1	Track 1	Track 1	Track 1		
A03202	A2266	Augusta Care Partners, LLC	VA	Jan-14	Track 1	Track 1	Track 1	Track 1	Track 1	Basic B
A58588	A1215	Mercy Health Select, LLC	OH, KY, MI	Jul-12	Track 1				Enhanced	Enhanced
A46075	A1216	Southern Kentucky Health Care Alliance	KY, VA	Jul-12	Track 1	Track 1	Track 1	Track 1	Basic B	Basic B
A52797	A1218	Mount Sinai Care, LLC	NY	Jul-12	Track 1	Track 1	Track 1	Track 1	Track 1	
A66733	A1220	ProHEALTH Accountable Care Medical Group, PLLC	NY, FL	Jul-12	Track 1	Track 1	Track 1	Track 1	Basic B	Basic B
A82170		Deaconess Care Integration, LLC	IL, IN, KY	Jul-12	Track 1					
A69375		North Coast Medical ACO, Inc.	CA	Jul-12	Track 1					
A98813	A1225	Cumberland Center for Healthcare Innovation	TN	Jul-12	Track 1	Track 1	Track 1	Track 1	Basic E	Basic E
A43014		Indiana University Health ACO, Inc.	IN	Jul-12	Track 1	Track 1				
A42388		Mercy ACO	IA, IL	Jul-12	Track 1	Track 1				
A05913		FPG Healthcare, LLC	FL	Jul-12	Track 1					
A10213		Mercy-CR/UI Health Care Accountable Care Organization	IA	Jul-12	Track 1					
A40070		ProHealth Solutions, LLC	WI	Jul-12	Track 1	Track 1				
A26898		Accountable Care Options, LLC	FL	Jul-12	Track 1					
A79251	A1241	AnewCare Collaborative, LLC	VA, TN	Jul-12	Track 1	Track 1	Track 1	Track 1	Basic B	Basic B
A62480	A1242	Baptist Integrated Physician Partners	TX, MA, FL	Jul-12	Track 1	Track 1	Track 1	Track 1+	Basic E	Basic E
A71891		ProMedica Physician Group, Inc.	MI, OH	Jul-12	Track 1					
A71489	A1247	RWJBH Accountable Care, LLC	NJ	Jul-12	Track 1	Track 1	Track 1	Track 1	Basic B	Basic B
A78144	A1251	Coastal Medical, Inc.	RI, MA	Jul-12	Track 1	Track 1	Track 1	Track 1+	Basic E	Basic E
A64316	A1252	The Polyclinic	WA	Jul-12	Track 1	Track 1	Track 1	Track 1	Basic E	Basic E
A95753	A1257	Independent Physicians' ACO of Chicago LLC	IL	Jan-13	Track 1	Track 1	Track 1	Track 1		
A09762	A1262	University Hospitals Coordinated Care Organization	ОН	Jul-12	Track 1	Track 1	Track 1	Track 1	Basic B	Basic B

1945 1945 1946					Initial Start		Track by Year				
	2015-2017 ID	2018-2020 ID	Name	State (most recent year)		2015	2016	2017	2018	2019	2020
Marie Community Accountable Care Organization, LLC ME	A31344	A1263	Greater Baltimore Health Alliance	MD, PA	Jul-12	Track 1	Track 1	Track 1	Track 1		
1982 A1277 Accountable Care Coalition of Syracuse, LLC NY March Ma	A10764		Total Accountable Care Organization, LLC	MA	Jan-13	Track 1					
1964 September 1965 Sept	A59256	A1274	Maine Community Accountable Care Organization, LLC	ME	Jul-12	Track 1	Track 1	Track 1	Track 1		
March Marc	A13682	A1277	Accountable Care Coalition of Syracuse, LLC	NY	Jul-12	Track 1	Track 1	Track 1	Track 1	Track 1	
	A05247		Essential Care Partners, LLC	TX	Jul-12	Track 1	Track 1	Track 1			
Select S	A14573	A1290	MaineHealth Accountable Care Organization	ME, NH	Jul-12	Track 1	Track 1	Track 1	Track 1	Basic B	
Accountable Care Coalistion of Western Georgia, LLC GA, AL Jan-13 Track 1 Tr	A67273		UnityPoint Health Partners	IL, IA, WI	Jul-12	Track 1					
Medicare Value Partners IL Jan-13 Track 1 Trac	A55185	A1297	POM ACO	MI	Jan-13	Track 1	Track 1	Track 1	Track 1	Basic E	Basic E
Healthcare Provider ACO, Inc. NY Jul-12 Track 1	A75525		Accountable Care Coalition of Western Georgia, LLC	GA, AL	Jan-13	Track 1	Track 1	Track 1			
67663 Aurora Accountable Care Organization LLC WI Jul-12 Track 1 Track 1 <t< th=""><td>A33458</td><td>A1307</td><td>Medicare Value Partners</td><td>IL</td><td>Jan-13</td><td>Track 1</td><td>Track 1</td><td>Track 1</td><td>Track 1</td><td>Track 1</td><td></td></t<>	A33458	A1307	Medicare Value Partners	IL	Jan-13	Track 1	Track 1	Track 1	Track 1	Track 1	
Section Sect	A51314		Healthcare Provider ACO, Inc.	NY	Jul-12	Track 1					
Accountable Care Organization of New England, LLC MA Jan-13 Track 1 Accountable Care Coalition of Maryland, LLC. MD Jul-12 Track 1 Track	A07663		Aurora Accountable Care Organization LLC	WI	Jul-12	Track 1					
Accountable Care Coalition of Maryland, LLC. MD Jul-12 Track 1	A88215		Golden Life Accountable Care Organization (ACO)	CA	Jul-12	Track 1					
Asian American Accountable Care Organization, LLC NY Jul-12 Track 1 Tra	A12881		Accountable Care Organization of New England, LLC	MA	Jan-13	Track 1					
A1393 Physicians ACO TX Jul-12 Track 1	A04598		Accountable Care Coalition of Maryland, LLC.	MD	Jul-12	Track 1					
AdS848 ApolloMed Accountable Care Organization Inc. CA, TX, HI Jul-12 Track 1 Track 1 Track 1 Track 1 Track 1 Track	A21965	A1392	Asian American Accountable Care Organization, LLC	NY	Jul-12	Track 1	Track 1	Track 1	Track 1	Basic E	Basic E
TP-ACO L.L.C. TN, LA, FL, TX, AR, NC Jul-12 Track 1 Trac	A03682	A1393	Physicians ACO	TX	Jul-12	Track 1	Track 1	Track 1	Track 1+	Track 1+	
A1403 AHN Accountable Care Organization, LLC IN Jul-12 Track 1	A45848		ApolloMed Accountable Care Organization Inc.	CA, TX, HI	Jul-12	Track 1	Track 1	Track 1			
Reliance Health Network FL Jul-12 Track 1 Trac	A74604	A1401	TP-ACO L.L.C.	TN, LA, FL, TX, AR, NC	Jul-12	Track 1	Track 1	Track 1	Track 1	Enhanced	
A1409 Balance ACO NY, NJ Jul-12 Track 1 Track 1 <t< th=""><td>A97609</td><td>A1403</td><td>AHN Accountable Care Organization, LLC</td><td>IN</td><td>Jul-12</td><td>Track 1</td><td>Track 1</td><td>Track 1</td><td>Track 1</td><td>Basic E</td><td>Basic E</td></t<>	A97609	A1403	AHN Accountable Care Organization, LLC	IN	Jul-12	Track 1	Track 1	Track 1	Track 1	Basic E	Basic E
23779 SEMAC MI Jul-12 Track 1 Track 1<	A81218		Reliance Health Network	FL	Jul-12	Track 1					
83851 Meridian Health Systems ACO Corporation CA, DC, FL, GA, LA, NC, SC, TN, TX Jul-12 Track 1 Track 1 Track 1 Track 1+ 60499 A1418 Arizona Care Network AZ Jan-13 Track 1 Track 1 Track 1+ 36859 Baroma Healthcare International, LLC FL Jan-13 Track 1 Track 1 Track 1+ 88560 Yavapai Accountable Care, LLC AZ, TX Jan-13 Track 1 Track 1 Track 1 Track 1 30070 A1444 Colorado Accountable Care, LLC CO Jan-13 Track 1 Track 1 Track 1 Track 1	A00755	A1409	Balance ACO	NY, NJ	Jul-12	Track 1	Track 1	Track 1	Track 1	Track 1	
A7 A1418 Arizona Care Network AZ Jan-13 Track 1 Track 1 Track 1 Track 1 Track 1 Track 1 AZ Jan-13 Track 1 Trac	A23779		SEMAC	MI	Jul-12	Track 1	Track 1	Track 1			
Baroma Healthcare International, LLC FL AZ, TX Jan-13 Track 1	A83851		Meridian Health Systems ACO Corporation	CA, DC, FL, GA, LA, NC, SC, TN, TX	Jul-12	Track 1					
485560 Yavapai Accountable Care, LLC AZ, TX Jan-13 Track 1 30070 A1444 Colorado Accountable Care, LLC CO Jan-13 Track 1 <	A60499	A1418	Arizona Care Network	AZ	Jan-13	Track 1	Track 1	Track 1	Track 1+		
30070 A1444 Colorado Accountable Care, LLC CO Jan-13 Track 1 Track 1 Track 1 Track 1	A36859		Baroma Healthcare International, LLC	FL	Jan-13	Track 1					
	A85560		Yavapai Accountable Care, LLC	AZ, TX	Jan-13	Track 1					
A73700 Doctors Connected VA Jan-13 Track 1 Track 1	A30070	A1444	Colorado Accountable Care, LLC	CO	Jan-13	Track 1	Track 1	Track 1	Track 1		
	A73700		Doctors Connected	VA	Jan-13	Track 1	Track 1				

MILLIMAN RESEARCH REPORT

				Initial Start		Track by Year				
2015-2017 ID	2018-2020 ID	Name	State (most recent year)	Date	2015	2016	2017	2018	2019	2020
A94529		Physicians Collaborative Trust ACO LLC	FL	Jan-13	Track 1	Track 1	Track 1			
A32235	A1459	Alegent Health Partners, LLC	NE, IA	Jan-13	Track 1				Enhanced	Enhanced
A83794		Pioneer Valley Accountable Care, LLC	CT, MA	Jan-13	Track 1					
A19579		Primary Care Alliance	FL	Jan-13	Track 1	Track 1	Track 1			
A00843		St. Luke's Clinic Coordinated Care, Ltd.	ID, OR	Jan-13	Track 1	Track 1				
A45761		UCLA Faculty Practice Group	CA	Jan-13	Track 1	Track 1	Track 1			
A80267	A1473	Marshfield Clinic, Inc.	WI	Jan-13	Track 1	Track 1	Track 1	Track 1		
A01645	A1478	Community Health Network	MN, WI	Jan-13	Track 1	Track 1	Track 1	Track 1		
A66698		Primary Partners	FL	Jan-13	Track 1					
A69939	A1484	Meridian Accountable Care Organization, LLC	NJ	Jan-13	Track 1	Track 1	Track 1	Track 1	Basic B	Basic B
A99470		Accountable Care Coalition of DeKalb, LLC.	GA	Jan-13	Track 2	Track 2				
A05967		Accountable Care Coalition of South Georgia, LLC.	FL, GA	Jan-13	Track 1					
A71510	A1488	Northwest Ohio ACO, LLC	OH, MI	Jan-13	Track 1	Track 1	Track 1	Track 1	Enhanced	Enhanced
A21778	A1490	Lahey Clinical Performance ACO	MA, NH	Jan-13	Track 1	Track 1	Track 1	Track 1	Basic B	Basic B
A95164		Mercy ACO, LLC	MO, AR	Jan-13	Track 1	Track 1	Track 1			
A73727	A1494	Indiana Lakes ACO	IN, MI	Jan-13	Track 1	Track 1	Track 1	Track 1+	Enhanced	Enhanced
A83092	A1498	Saint Francis HealthCare Partners ACO Inc.	CT, MA	Jan-13	Track 1	Track 1	Track 1	Track 1+	Track 1+	
A32930		OneCare Vermont Accountable Care Organization, LLC	VT	Jan-13	Track 1	Track 1	Track 1			
A96588	A1501	AMITA Health Accountable Care Organization, LLC	IL	Jan-13	Track 1	Track 1	Track 1	Track 1+	Basic E	Basic E
A34796		Maryland Collaborative Care, LLC.	MD, DC	Jan-13	Track 1	Track 2				
A28700		Virginia Collaborative Care, LLC.	VA	Jan-13	Track 1	Track 2				
A42036		Cedars-Sinai Medical Care Foundation	CA	Jan-13	Track 1	Track 1	Track 1			
A69364		VirtuaCare	NJ	Jan-13	Track 1	Track 1	Track 1			
A02541	A1515	Commonwealth Primary Care ACO	AZ	Jan-13	Track 1	Track 1	Track 1	Track 1	Basic B	Basic B
A12533	A1522	Southcoast Accountable Care Organization, LLC	MA, RI	Jan-13	Track 1	Track 1	Track 1	Track 1	Basic B	Basic B
A45364		APCN-ACO, A MEDICAL PROFESSIONAL CORPORATION	CA	Jan-13	Track 1	Track 1	Track 1			
A38167		North Jersey ACO, LLC	NJ, NY	Jan-13	Track 1	Track 1	Track 1			
A73340	A1535	Ochsner Accountable Care Network, LLC	LA, MS	Jan-13	Track 1	Track 1	Track 1	Track 1+	Enhanced	Enhanced
A81035	A1536	Christie Clinic Physician Services, LLC	IL	Jan-13	Track 1	Track 1	Track 1	Track 1	Track 1	

				Initial Start		Track by Year				
2015-2017 ID	2018-2020 ID	Name	State (most recent year)	Date	2015	2016	2017	2018	2019	2020
A94621	A1539	Orlando Health Collaborative Care	FL	Jan-13	Track 1	Track 1	Track 1	Track 1	Enhanced	Enhanced
A70850	A1540	ACO Health Partners, LLC	FL, NC, MS, NJ, IN	Jan-13	Track 1	Track 1	Track 1	Track 1	Basic B	Basic B
A43744		Central Jersey ACO LLC	NJ	Jan-13	Track 1					
A91256	A1544	SERPA-ACO	NE	Jan-13	Track 1	Track 1	Track 1	Track 1	Track 1	
A72294	A1545	Accountable Care Coalition of North Texas, LLC.	TX	Jan-13	Track 1	Track 2	Track 2	Track 2		
A54859	A1552	Keystone ACO	PA	Jan-13	Track 1	Track 1	Track 1	Track 1+	Basic E	Basic E
A30316		NATURE COAST ACO LLC	FL	Jan-13	Track 1					
A84785	A1557	MCM ACCOUNTABLE CARE ORGANIZATION, LLC	FL	Jan-13	Track 1	Track 1	Track 1	Track 1	Enhanced	Enhanced
A82661	A1562	Meritage ACO, LLC	CA	Jan-13	Track 1	Track 1	Track 1	Track 1		
A13613		Advocare Well Network	NJ	Jan-13	Track 1					
A76577		UW Health ACO, Inc.	WI	Jan-13	Track 1	Track 1	Track 1			
A66307		Copeland - Beajow Medical Institute, Chtd DBA Internal Medicine Associates	NV	Jan-13	Track 1					
A97296		Physicians Accountable Care Organization, LLC	NM	Jan-13	Track 1					
A39327		Accountable Care Coalition of Central Georgia, LLC.	GA	Jan-13	Track 1	Track 1				
A86799	A1596	Accountable Care Coalition of Georgia, LLC.	GA	Jan-13	Track 1	Track 1	Track 1	Track 1	Basic C	Basic C
A48354	A1617	Northern Ohio Medical Specialists, LLC	OH	Jan-13	Track 1	Track 1	Track 1	Track 1	Basic B	Basic B
A10419	A1622	Morehouse Choice ACO-ES	GA	Jan-13	Track 1	Track 1	Track 1	Track 1	Basic B	Basic B
A09602		Lower Shore ACO, LLC	DE, MD, VA	Jan-13	Track 1					
A25914	A1628	Integral Healthcare, LLC	FL	Jan-13	Track 1	Track 1	Track 1	Track 1	Enhanced	Enhanced
A02472	A1637	American Health Network of Ohio PC	ОН	Jan-13	Track 1	Track 1	Track 1	Track 1	Basic E	Basic E
A07870	A1638	Millennium Accountable Care Organization, LLC	FL	Jan-13	Track 1				Enhanced	Enhanced
A43641		National ACO	CA, TN, PA	Jan-13	Track 1	Track 1				
A51491	A1652	Billings Clinic	MT, WY	Jan-13	Track 1	Track 1	Track 1	Track 1	Basic B	Basic B
A05696		KCMPA-ACO, LLC	KS, MO	Jan-13	Track 1	Track 1	Track 1			
A54437	A1669	Integrated ACO LLC	TX	Jan-13	Track 1	Track 1	Track 1	Track 1	Basic B	
A00934	A1675	HHC ACO Inc	NY	Jan-13	Track 1	Track 1	Track 1	Track 1	Enhanced	Enhanced
A22020		Good Help ACO	VA, SC, NY, KY, OH, PA	Jan-13	Track 1	Track 1				
A78337	A1694	Rainier Health Network	WA	Jan-13	Track 1	Track 1	Track 1	Track 1+	Basic E	Basic E
A42284	A1702	American Health Alliance, LLC	FL, GA	Jan-13	Track 1	Track 1	Track 1	Track 1+	Enhanced	Enhanced

						Track by Year				
2015-2017 ID	2018-2020 ID	Name	State (most recent year)	Initial Start Date	2015	2016	2017	2018	2019	2020
A87771		Indiana Care Organization LLC	IN	Jan-13	Track 1	Track 1				
A22066	A1706	Qualuable Medical Professionals, LLC	TN, VA	Jan-13	Track 1	Track 1	Track 1	Track 1		
A85241		Caribbean Accountable Care, LLC	PR	Jan-13	Track 1					
A62243		Accountable Care Coalition of Greater Augusta & Statesboro, LLC.	GA, SC	Jan-13	Track 1					
A92374	A1717	Union Health ACO	IN, IL	Jan-13	Track 1	Track 1	Track 1	Track 1		
A34443	A1722	Central Florida Physicians Trust	FL	Jan-13	Track 1	Track 1	Track 1	Track 1+	Basic E	Basic E
A11103	A1736	Amarillo Legacy Medical ACO	TX	Jan-13	Track 1	Track 1	Track 1	Track 1	Basic E	Basic E
A67733	A1737	The Premier HealthCare Network LLC	GA, MD, FL	Jan-13	Track 1	Track 1	Track 1	Track 1	Basic B	Basic B
A19446	A1744	Akira Health, Inc.	CA, AZ	Jan-13	Track 1	Track 1	Track 1	Track 1		
A64801	A1749	HARTFORD HEALTHCARE ACCOUNTABLE CARE ORGANIZATION, INC.	СТ	Jan-13	Track 1	Track 1	Track 1	Track 1	Basic B	Basic B
A59962		Winchester Community ACO	MA, NH	Jan-13	Track 1					
A76576	A1761	Paradigm ACO, LLC	FL	Jan-13	Track 1	Track 1	Track 1	Track 1	Enhanced	Enhanced
A94912	A1769	Rio Grande Valley Health Alliance, LLC	TX	Jan-13	Track 1				Enhanced	Enhanced
A92852		ACCOUNTABLE CARE CLINICAL SERVICES, PC	CA, CT, IL, IA, MA, NY, OH, PA	Jan-13	Track 1					
A64742	A1784	Southern Maryland Integrated Care, LLC	MD, DC	Jan-13	Track 1	Track 1	Track 1	Track 1		
A18259		KentuckyOne Health Partners, LLC	KY	Jan-13	Track 1	Track 1				
A17182	A1821	AAMC Collaborative Care Network, LLC	MD	Jan-13	Track 1	Track 1	Track 1	Track 1		
A31015		Northern Maryland Collaborative Care LLC	MD	Jan-13	Track 1	Track 2				
A54790		Owensboro ACO	IN, KY	Jan-13	Track 1					
A65320	A2000	ProHealth Physicians ACO, LLC	СТ	Jan-13	Track 1	Track 1	Track 1	Track 1	Basic B	Basic B
A68749		Physician Alliance of Kansas, Inc.	KS	Jan-14	Track 1					
A16779	A2011	Sunshine ACO LLC	TX	Jan-14	Track 1	Track 1	Track 3			
A41997	A2013	ACO Providers	TX	Jan-14	Track 1	Track 1	Track 1	Track 1	Track 1	
A50496	A2016	Redwood Community Care Organization, LLC	CA	Jan-14	Track 1	Track 1	Track 1	Track 1		
A80939		Primary Comprehensive Care ACO LLC	IL, NC	Jan-14	Track 1	Track 1				
A55446	A2018	NJ Physicians ACO LLC	NJ	Jan-14	Track 1	Track 1	Track 1	Track 1	Track 1	
A66745	A2019	Lancaster General Health Community Care Collaborative, LLC	PA	Jan-14	Track 1	Track 1	Track 1	Track 1	Track 1	Basic E
A07425	A2021	Covenant ACO, Inc.	TX, NM	Jan-14	Track 1	Track 1	Track 3		Basic E	Basic E
A74161	A2024	Delaware Valley ACO	PA, NJ	Jan-14	Track 1	Track 1	Track 1	Track 1	Track 1	Enhanced

				leddel Orest			Track by Year				
2015-2017 ID	2018-2020 ID	Name	State (most recent year)	Initial Start Date	2015	2016	2017	2018	2019	2020	
A29052	A2029	Innovation Care Partners MSSP	AZ	Jan-14	Track 1	Track 1	Track 1	Track 2	Track 2	Track 2	
A50010		PHYSICIAN FIRST ACO	FL	Jan-14	Track 1	Track 1					
A63217		Care Coordination Services, LLC	VA, WV	Jan-14	Track 1	Track 1					
A45396	A2032	North Collaborative Care	MN	Jan-14	Track 1	Track 1	Track 3		Enhanced	Enhanced	
A28160	A2033	ACMG	FL, SC	Jan-14	Track 1	Track 1	Track 1	Track 1	Track 1	Enhanced	
A65270	A2035	Midwest Health Coalition ACO	NE, IA	Jan-14	Track 1	Track 1	Track 1	Track 1	Track 1	Basic B	
A78634		Carolinas ACO, LLC	VA, NC, SC	Jan-14	Track 1	Track 1					
A90093	A2057	Privia Quality Network, LLC	VA, MD, DC	Jan-14	Track 1	Track 1	Track 1	Track 1	Track 1	Enhanced	
A19855	A2058	Northern Michigan Health Network	MI	Jan-14	Track 1	Track 1	Track 1	Track 1	Track 1		
A69078		NEPA ACO Company, LLC	NJ	Jan-14	Track 1	Track 1					
A54247		Allied Physicians ACO, LLC	CA	Jan-14	Track 1	Track 1					
A07527	A2067	Premier Patient Healthcare, LLC	TX, OK	Jan-14	Track 1	Track 1	Track 1	Track 1+	Track 1+	Basic E	
A80995	A2070	Renown Accountable Care, LLC	NV	Jan-14	Track 1	Track 1	Track 1	Track 1	Track 1	Basic B	
A78902	A2074	Orange Accountable Care of South Florida, LLC	FL	Jan-14	Track 1	Track 1	Track 1	Track 1	Track 1		
A11600		Accountable Care Coalition of Greater Houston, LLC.	TX	Jan-14	Track 1						
A97104	A2083	First Coast Health Alliance, LLC	FL	Jan-14	Track 1	Track 1	Track 1	Track 1	Track 1	Basic B	
A46189	A2084	Genuine Health ACO LLC	FL	Jan-14	Track 1	Track 1	Track 1	Track 1+	Track 1+	Basic E	
A60540	A2085	Physician Direct Accountable Care Organization LLC	MI	Jan-14	Track 1	Track 1	Track 1	Track 1	Track 1		
A63462		River Health ACO,LLC	PA	Jan-14	Track 1						
A79092	A2087	ACONA	AL	Jan-14	Track 1	Track 1	Track 1	Track 1			
A52095	A2097	Mercy Health Corporation	IL, WI	Jan-14	Track 1	Track 1	Track 1	Track 1	Track 1	Basic B	
A55910	A2098	The Accountable Care Organization, Ltd.	MI, NC, TX, IN	Jan-14	Track 1	Track 1	Track 1	Track 1	Track 1	Enhanced	
A29818	A2100	FamilyHealth ACO, LLC	NY	Jan-14	Track 1	Track 1	Track 1	Track 1	Track 1	Basic E	
A81860	A2105	Allegiance ACO	NJ, PA	Jan-14	Track 1	Track 1	Track 1	Track 1	Track 1		
A74238	A2107	Primary PartnerCare ACO Independent Practice Association, Inc.	NY	Jan-14	Track 1	Track 1	Track 1	Track 1	Track 1	Basic B	
A13467		Premier Choice ACO, Inc.	CA	Jan-14	Track 1	Track 1					
A35862		National Rural ACO	CA, IN, MI	Jan-14	Track 1						
A69881		New York State Elite (NYSE) Accountable Care Organization (ACO) Inc	NY	Jan-14	Track 1	Track 1					
A53129		Huntington Care Network ACO, LLC	CA	Jan-14	Track 1	Track 1	Track 1				

MILLIMAN RESEARCH REPORT

				Initial Start		Track by Year					
2015-2017 ID	2018-2020 ID	Name	State (most recent year)	Date	2015	2016	2017	2018	2019	2020	
A39818	A2120	Live Oak Care	GA, AL	Jan-14	Track 1	Track 1	Track 1	Track 1	Track 1	Basic B	
A60310		THP-Meritus ACO, LLC	MD, PA, WV	Jan-14	Track 1	Track 1					
A13131		Premier Care Network LLC	AZ, CA, MO, NV	Jan-14	Track 1						
A29332		Physician Collaborative of Kansas City LLC	KS, MO	Jan-14	Track 1						
A26254	A2129	Central US ACO, LLC	MO, OK, AR, KY	Jan-14	Track 1	Track 1	Track 1	Track 1	Basic B	Basic B	
A80460		Foothill Accountable Care Medical Group, Inc.	CA	Jan-14	Track 1						
A39151	A2141	MD Value Care	VA	Jan-14	Track 1	Track 1	Track 1	Track 1	Track 1	Basic C	
A12732	A2142	Buena Vida y Salud LLC	TX	Jan-14	Track 1	Track 1	Track 1	Track 1	Track 1	Basic B	
A82427		Delmarva Health Network	DE, MD	Jan-14	Track 1	Track 1					
A02094	A2147	Health Choice Care, LLC	FL, RI, NC, MO	Jan-14	Track 1	Track 1	Track 1	Track 1	Track 1	Basic C	
A89091	A2148	Georgia Physicians for Accountable Care, LLC	GA	Jan-14	Track 1	Track 1	Track 1	Track 1	Track 1	Basic E	
A02865	A2154	MetroHealth Care Partners	ОН	Jan-14	Track 1	Track 1	Track 3			Enhanced	
A33172		LHS Health Network, LLC	NJ	Jan-14	Track 1	Track 1					
A34484		Select Health Network ACO, LLC	IN, MI	Jan-14	Track 1	Track 1					
A58599		MBA ACO	CA	Jan-14	Track 1	Track 1					
A07886		RRHS ACO, Inc.	NY	Jan-14	Track 1						
A10440	A2164	Arkansas Health Network	AR	Jan-14	Track 1	Track 1	Track 1	Track 2	Track 2	Track 2	
A17931		Emerald Physicians	MA	Jan-14	Track 1	Track 1	Track 1				
A80878	A2171	Tidewater Accountable Care Organization, LLC	VA	Jan-14	Track 1	Track 1	Track 1	Track 1	Track 1	Basic B	
A07386	A2187	CaroMont ACO	NC, SC	Jan-14	Track 1	Track 1	Track 1	Track 1	Track 1	Basic E	
A36039	A2189	Loudoun Medical Group ACO LLC	VA, WV	Jan-14	Track 1	Track 1	Track 1	Track 1	Track 1	Basic B	
A27492	A2193	Adirondacks ACO, LLC	NY	Jan-14	Track 1	Track 1	Track 1	Track 1	Track 1	Basic B	
A76825	A2198	Reliance ACO LLC	MI	Jan-14	Track 1	Track 1	Track 1	Track 1	Track 1	Basic C	
A40650	A2202	Oklahoma Health Initiatives	OK, KS	Jan-14	Track 1	Track 1	Track 1	Track 1	Track 1	Basic B	
A22925	A2205	St Vincents Accountable Care Organization LLC	FL, GA	Jan-14	Track 1	Track 1	Track 1	Track 1	Track 1	Basic B	
A47465	A2207	CHA ACO, LLC	IN, MI	Jan-14	Track 1	Track 1	Track 3			Enhanced	
A01307	A2210	Antelope Valley ACO	CA, CT	Jan-14	Track 1	Track 1	Track 1	Track 1	Track 1		
A29971	A2217	Rocky Mountain Accountable Health Network, Inc	MT, WY	Jan-14	Track 1	Track 1	Track 1	Track 1	Track 1	Basic B	
A37594		WakeMed Key Community Care, LLC	NC	Jan-14	Track 1						

MILLIMAN RESEARCH REPORT

				Initial Start		Track by Year					
2015-2017 ID	2018-2020 ID	Name	State (most recent year)	Date	2015	2016	2017	2018	2019	2020	
A25380		Accountable Care Alliance of Ventura, LLC	CA	Jan-14	Track 1	Track 1	Track 1				
A81718	A2227	Health Point ACO, LLC	FL	Jan-14	Track 1	Track 1	Track 1	Track 1+	Track 1+	Enhanced	
A40225	A2246	PMC ACO	MI	Jan-14	Track 1	Track 1	Track 1	Track 1	Track 1	Basic C	
A07004	A2247	St Joseph Health Partners ACO	TX	Jan-14	Track 1	Track 1	Track 1	Track 1	Track 1	Basic B	
A17106		Arkansas Accountable Care, LLC	AR	Jan-14	Track 1	Track 1					
A15030	A2251	Silver State ACO LLC	NV	Jan-14	Track 1	Track 1	Track 1	Track 1	Track 1	Enhanced	
A73981	A2252	Physician Health Partners, LLC	CO	Jan-14	Track 1	Track 1	Track 1	Track 1	Track 1		
A90742		Kansas Primary Care Alliance, LLC	KS, MO	Jan-14	Track 1	Track 1	Track 1				
A81453		Well Virginia	VA	Jan-14	Track 1	Track 1					
A87886		Integrity Health Innovations, LLC	MN, WI	Jan-14	Track 1	Track 1					
A38185		Mid-Atlantic Primary Care ACO	MD, DC, VA	Jan-14	Track 1	Track 1					
A74976	A2543	North Central Arizona Accountable Care, LLC	AZ	Jan-15	Track 1	Track 1	Track 1	Track 1+	Track 1+	Track 1+	
A39529	A2272	SSM ACO, LLC	MO, IL	Jan-14	Track 1	Track 1	Track 1	Track 3			
A79168	A2278	Johns Hopkins Medicine Alliance for Patients, LLC	MD, DC	Jan-14	Track 1	Track 1	Track 1	Track 1	Track 1		
A02128	A2284	GGC ACO, LLC	MI	Jan-14	Track 1	Track 1	Track 1	Track 1	Track 1	Basic C	
A49262	A2286	Broward Guardian, LLC	FL	Jan-14	Track 1	Track 1	Track 1	Track 3			
A36517	A2287	Via Christi Health Alliance in Accountable Care, Inc.	KS	Jan-14	Track 1	Track 1	Track 1	Track 1	Track 1		
A46995		UT Southwestern Accountable Care Network	TX	Jan-14	Track 1	Track 1					
A39975	A2299	Gulf Coast Health Partners	FL, AL, MS	Jan-14	Track 1	Track 1	Track 1	Track 1	Track 1	Basic B	
A23908	A2302	Illinois Health Partners ACO, LLC	IL	Jan-14	Track 1	Track 1	Track 1	Track 1	Track 1		
A72235	A2308	Bayview Physicians Group	VA, NC	Jan-14	Track 1	Track 1	Track 1	Track 1+	Track 1+	Basic E	
A07620	A2309	Seton Accountable Care Organization, Inc.	TX	Jan-14	Track 1	Track 1	Track 1	Track 1	Track 1	Basic E	
A06665	A2311	JFK Health ACO	NJ	Jan-14	Track 1	Track 1	Track 1	Track 1	Track 1	Basic B	
A68137		Community Health Accountable Care, LLC	VT, NH, NY	Jan-14	Track 1	Track 1	Track 1				
A74254	A2321	UPSA ACO LLC	TX	Jan-14	Track 1	Track 1	Track 1	Track 1	Track 1		
A82420	A2336	USMD Physician Services	TX	Jan-14	Track 1	Track 1	Track 1	Track 1	Track 1		
A60743	A2337	Ingalls Care Network, LLC	IL, IN	Jan-14	Track 1	Track 1	Track 1	Track 1	Track 1	Basic B	
A17898	A2342	Health Connect Partners, LLC	WA, CA, AK	Jan-14	Track 1	Track 1	Track 1	Track 1	Track 1	Basic B	
A86442		SW Provider Partners LLC	TX	Jan-14	Track 1	Track 1					

				Initial Orang		Track by Year					
2015-2017 ID	2018-2020 ID	Name	State (most recent year)	Initial Start Date	2015	2016	2017	2018	2019	2020	
A92615		BAROMA Healthcare Holdings	LA, TX	Jan-14	Track 1						
A70064	A2361	Partners In Care ACO, Inc.	NJ	Jan-14	Track 1	Track 1	Track 1	Track 1	Track 1		
A02854	A2366	Akira Health of Fresno Inc.	CA, GU	Jan-14	Track 1	Track 1	Track 1	Track 1	Track 1	Basic B	
A08611	A2369	South Bend Clinic Accountable Care	IN, MI	Jan-14	Track 1	Track 1	Track 1				
A09282		Baroma Healthcare, LLC	FL	Jan-14	Track 1						
A23786	A2391	Clinical Partners of Colorado Springs, LLC	CO	Jan-14	Track 1	Track 1	Track 1	Track 1	Track 1		
A38301	A2392	Physicians Accountable Care of Utah	UT	Jan-14	Track 1	Track 1	Track 1	Track 1+	Track 1+	Basic E	
A71307		HCP ACO California, LLC	CA, NV, FL	Jan-14	Track 1	Track 1					
A23727	A2419	Duke Connected Care, LLC	NC	Jan-14	Track 1	Track 1	Track 1			Track 3	
A43717	A2424	Louisiana Physicians 2014 ACO	LA	Jan-14	Track 1	Track 1	Track 1	Track 1	Track 1	Basic E	
A18812	A2437	RWJ Partners LLC	NJ	Jan-14	Track 1	Track 1	Track 1	Track 1	Track 1		
A91435		Cleveland Quality Healthnet	ОН	Jan-14	Track 1	Track 1	Track 1				
A08181	A2448	Accountable Care Coalition of Mississippi, LLC.	MS	Jan-14	Track 1	Track 1	Track 2	Track 2	Track 2		
A24804	A2452	Alliance for Integrated Care of New York, LLC	NY	Jan-14	Track 1	Track 1	Track 1	Track 1	Track 1	Basic B	
A67365		Accountable Care Coalition of Maryland Primary Care, LLC.	MD, DC	Jan-14	Track 1	Track 1					
A46666		Genesis Accountable Physician Network, LLC	TX	Jan-14	Track 1						
A49168	A2490	CMG ACO, LLC	CT, NY	Jan-15	Track 1	Track 1	Track 1	Track 1	Track 1	Track 1	
A91307	A2492	Frederick Integrated Healthcare Network LLC	MD	Jan-15	Track 1	Track 1	Track 1	Track 1	Track 1	Track 1	
A95248	A2499	Holy Cross Physician Partners ACO, LLC	FL	Jan-15	Track 1	Track 1	Track 1	Track 1	Track 1		
A11353	A2500	WellSpan Population Health Services	PA, MD	Jan-15	Track 1	Track 1	Track 1	Track 1	Track 1	Track 1	
A05950		Health Alliance Integrated Care, LLC	ID, OR	Jan-15	Track 1	Track 1					
A25744	A2505	PACN	NC	Jan-15	Track 1	Track 1	Track 1	Track 1	Track 1	Track 1	
A74448	A2506	Cotton-O'Neil ACO Ilc	KS	Jan-15	Track 1	Track 1	Track 1	Track 1	Track 1	Track 1	
A73551	A2507	St. Francis Accountable Health Network	KS	Jan-15	Track 1	Track 1	Track 1	Track 1	Track 1	Track 1	
A75637		Loyola Physician Partners ACO, LLC	IL	Jan-15	Track 1						
A17964		RHS Regional Health Network, LLC	IL	Jan-15	Track 1	Track 1					
A49534	A2528	Capital Health Accountable Care Organization, LLC	NJ, PA	Jan-15	Track 1	Track 1	Track 1	Track 1	Track 1	Track 1	
A72677	A2530	Signature Partners in Health LLC	VA	Jan-15	Track 1	Track 1	Track 1	Track 1	Track 1	Track 1	
A73256		Trinity Health Michigan d/b/a St. Mary Mercy Hospital	MI, GA	Jan-15	Track 1	Track 1					

				Initial Start		Track by Year					
2015-2017 ID	2018-2020 ID	Name	State (most recent year)	Date	2015	2016	2017	2018	2019	2020	
A99784		Health Collaborative of Central Ohio LLC	ОН	Jan-15	Track 1						
A83232		Arkansas HIgh Performance Network ACO, LLC	AR	Jan-15	Track 1	Track 1	Track 1				
A07732		Mary Washington Health Alliance, LLC.	VA	Jan-15	Track 1	Track 1	Track 1				
A65633	A2542	Baylor Scott & White Quality Alliance	TX	Jan-15	Track 1	Track 1	Track 1	Track 1	Basic E	Basic E	
A88553	A2550	Franciscan ACO, Inc.	IN, IL	Jan-15	Track 1	Track 1	Track 1	Track 1	Track 1	Track 1	
A60323	A2551	Physicians ACO, LLC	FL	Jan-15	Track 1	Track 1	Track 1	Track 1	Track 1	Track 1	
A59161	A2552	LifeBridge Health ACO, LLC	MD	Jan-15	Track 1	Track 1	Track 1	Track 1	Track 1	Track 1	
A34814	A2557	DE MSSP	DE, PA, MD	Jan-15	Track 1	Track 1	Track 1		Enhanced	Enhanced	
A07334		Connected Care, LLC	MI	Jan-15	Track 1	Track 1	Track 1				
A29195	A2559	Healthcare Partners of the North Country	NY	Jan-15	Track 1	Track 1	Track 1	Track 1	Track 1	Track 1	
A60023		Advanced Premier Physicians ACO	CA	Jan-15	Track 1	Track 1	Track 1				
A81088	A2569	Doctors ACO, LLC	GA, OH, IN, AL	Jan-15	Track 1	Track 1	Track 1	Track 1	Enhanced	Enhanced	
A23513	A2570	SLPA ACO, LLC	MO, IL	Jan-15	Track 1	Track 1	Track 1	Track 1	Track 1	Track 1	
A86004	A2571	NewYork Quality Care	NY, NJ	Jan-15	Track 1	Track 1	Track 1	Track 1	Track 1	Track 1	
A95812	A2575	Prisma Health Upstate Network, LLC	SC	Jan-15	Track 1	Track 1	Track 1	Track 1+	Track 1+	Track 1+	
A92234		CHWN ACO	IL	Jan-15	Track 1	Track 1	Track 1				
A60552	A2580	Innovative Health Alliance of New York, LLC	NY	Jan-15	Track 1	Track 1	Track 1	Track 1	Track 1	Track 1	
A59192	A2581	Franciscan Riverview Health ACO	IN	Jan-15	Track 1	Track 1	Track 1	Track 1	Track 1	Track 1	
A83956	A2584	Carroll ACO, LLC	MD, PA	Jan-15	Track 1	Track 1	Track 1	Track 1	Track 1	Track 1	
A74449		Quality Health Alliance-ACO LLC	PA, NJ	Jan-15	Track 1	Track 1					
A51793	A2587	Springfield Clinic ACO, LLC	IL	Jan-15	Track 1	Track 1	Track 1	Track 1	Track 1	Track 1	
A39107	A2591	Mission Health Partners, Inc.	NC	Jan-15	Track 1	Track 1	Track 1	Track 1	Track 1	Track 1	
A25701	A2592	BayCare Physician Partners ACO, LLC	FL	Jan-15	Track 1	Track 1	Track 1			Track 3	
A24605	A2596	Carolina Medical Home Network Accountable Care Organization LLC	NC	Jan-15	Track 1	Track 1	Track 1	Track 1	Track 1	Track 1	
A14417	A2597	Genesys PHO, L.L.C.	MI	Jan-15	Track 1	Track 1	Track 1	Track 1	Track 3	Track 3	
A71487	A2598	UMASS Memorial Accountable Care Organization, INC.	MA	Jan-15	Track 1	Track 1	Track 1	Track 1	Track 1	Track 1	
A34708	A2599	Ascension Care Management Health Partners Evansville, LLC	IN, KY, IL	Jan-15	Track 1	Track 1	Track 1	Track 1	Track 1	Track 1	
A75625	A2600	Ascension Care Management Health Partners Indianapolis, LLC	IN	Jan-15	Track 1	Track 1	Track 1	Track 1	Track 1	Track 1	
A17606	A2601	Ascension Care Management Health Partners Birmingham, LLC	AL	Jan-15	Track 1	Track 1	Track 1	Track 1			

				1.22.10		Track by Year				
2015-2017 ID	2018-2020 ID	Name	State (most recent year)	Initial Start Date	2015	2016	2017	2018	2019	2020
A47392	A2602	Valley Connected Care	NC	Jan-15	Track 1	Track 1	Track 1	Track 1	Track 1	Track 1
A23437	A2612	Bassett Accountable Care Partners, LLC	NY	Jan-15	Track 1	Track 1	Track 1	Track 1	Track 1	Track 1
A81076	A2616	Mercy Health ACO, LLC	MO, OK, AR	Jan-15	Track 1	Track 1	Track 1	Track 1	Track 1	Track 1
A87355	A2617	Penn State Health Care Partners	PA	Jan-15	Track 1	Track 1	Track 1	Track 1	Track 1	Track 1
A85343	A2619	IRCCO	IL	Jan-15	Track 1	Track 1	Track 1	Track 1	Track 1	Track 1
A96888	A2620	Northwestern Medicine Physician Network ACO	IL	Jan-15	Track 1	Track 1	Track 1	Track 1	Track 1	Track 1
A33146	A2622	Reid ACO	IN, OH	Jan-15	Track 1	Track 1	Track 1	Track 1	Track 1	
A65906		Northwest Rural ACO	OR, WA	Jan-15	Track 1					
A37598		National Rural ACO II LLC	CA, IL, IN, IA	Jan-15	Track 1					
A35510		NEQCA Accountable Care, Inc.	MA	Jan-15	Track 1	Track 1	Track 1			
A60506	A2628	Adena Healthcare Collaborative, LLC	ОН	Jan-15	Track 1	Track 1	Track 1	Track 1	Track 1	Track 1
A63260	A2631	WCHN ACO	CT, NY	Jan-15	Track 1	Track 1	Track 1	Track 1	Track 1	Track 1
A86344	A2634	Akira Health of Los Angeles Inc	CA	Jan-15	Track 1	Track 1	Track 1	Track 1	Track 1	Track 1
A24144		Physicians Accountable Care Solutions, LLC	PA, UT, WV, CT, CA, IL, NY, CO, OH	Jan-15	Track 1	Track 1	Track 1			
A32730		MHT-ACO	TX, OK, LA, MI, GA	Jan-15	Track 1	Track 1				
A87299	A2643	PA MSSP PMA	PA	Jan-15	Track 1	Track 1	Track 1			Enhanced
A66096		Arkansas High Performance Network ACO of FQHC, LLC	AR, KY	Jan-15	Track 1	Track 1	Track 1			
A07433	A2645	Mission Health Care Network, LLC	TN, GA	Jan-15	Track 1	Track 1	Track 1	Track 1	Track 1	Track 1
A55003		CHESS MSSP, LLC	NC	Jan-15	Track 1	Track 1	Track 1			
A57266	A2654	West Tennessee Clinical Partners	KY, TN	Jan-15	Track 1	Track 1	Track 1	Track 1	Track 1	Track 1
A03716		Bluegrass Clinical Partners LLC	KY, FL, TN	Jan-15	Track 1	Track 1	Track 1			
A47655	A2656	Chrysalis Medical Services, LLC	NJ	Jan-15	Track 1	Track 1	Track 1	Track 1	Track 1	Basic C
A76834	A2660	Integrated Medical Staff of Jackson, P.C.	TN	Jan-15	Track 1	Track 1	Track 1	Track 1	Track 1	Track 1
A02219	A2662	Texas Rural ACO	TX	Jan-15	Track 1	Track 1	Track 1	Track 1		
A94900		Western Maryland Physician Network LLC	MD, WV, PA, VA	Jan-15	Track 1	Track 1	Track 1			
A79410	A2666	BMC Integrated Care Services, Inc.	MA	Jan-15	Track 1	Track 1	Track 1	Track 1+	Track 1+	Track 1+
A48017		SSMOK ACO, LLC	OK	Jan-15	Track 1	Track 1				
A98243	A2671	USMM ACCOUNTABLE CARE PARTNERS, LLC	TX, MI, OH, FL, WA, WI, IL, VA, MO	Jan-15	Track 1	Track 1	Track 1	Track 1	Enhanced	Enhanced
A50281	A2675	Pricare ACO, LLC	KY	Jan-15	Track 1	Track 1	Track 1	Track 1	Track 1	

					Initial Start		Track by Year					
APPENDED	2015-2017 ID	2018-2020 ID	Name	State (most recent year)		2015	2016	2017	2018	2019	2020	
ABSSS Oneinge Accountable Circle of New York NY Jan-15 Track 1 T	A71749		Integra Community Care Network LLC	RI, MA, CT	Jan-15	Track 1	Track 1					
A88B4DS A28B4L Coastall Planins Network, LLC NC Jan-15 Track 1 Track 1<	A47336	A2680	Suburban Health ACO	IN	Jan-15	Track 1	Track 1	Track 1	Track 1	Track 1		
ASB87 ASB9A-Connected AZ, NM Jan-16 Track 1	A07769	A2683	Orange Accountable Care of New York	NY	Jan-15	Track 1	Track 1	Track 1	Track 1	Track 1	Track 1	
Add 1 An Add 1 An Add 1 An Add 1 An	A69405	A2684	Coastal Plains Network, LLC	NC	Jan-15	Track 1	Track 1	Track 1	Track 1	Track 1	Track 1	
A25910 A2695 Northeast Medical Group ACO, LLC CT, NY, RI Jan-15 Track 1 Track	A05496	A2687	ASPA-Connected	AZ, NM	Jan-15	Track 1	Track 1	Track 1	Track 1	Track 1	Track 1	
Art 1986 A 2704 Richmond Quality, LLC NY, NJ Jan-15 Track 1 A 2705 Inspire Care Connect, LLC NJ Jan-15 Track 1	A80674		Arkansas High Performance Network ACO of CAH	AR	Jan-15	Track 1	Track 1					
A2766 Inspira Care Connect, LLC NJ Jan-15 Track 1 Trac	A42910	A2695	Northeast Medical Group ACO, LLC	CT, NY, RI	Jan-15	Track 1	Track 1	Track 1	Track 1	Track 1	Track 1	
A2766 PON - Central Texas, LLC TX Jan-15 Track 1 Track	A15196	A2704	Richmond Quality, LLC	NY, NJ	Jan-15	Track 1	Track 1	Track 1	Track 1	Track 1	Track 1	
A4489 A2710 Baylor St. Luke's Health Network ACO TX Jan-15 Track 1 A48401	A93114	A2705	Inspira Care Connect, LLC	NJ	Jan-15	Track 1	Track 1	Track 1	Track 1	Track 1	Track 1	
AB401 PrimeCare Select ND, SD Jan-15 Track 1 T	A79694	A2706	PQN - Central Texas, LLC	TX	Jan-15	Track 1	Track 1	Track 1	Track 1	Track 1	Track 1	
A3261 A2714 Rural Solutions, LLC MS, AL Jan-15 Track 1	A44499	A2710	Baylor St. Luke's Health Network ACO	TX	Jan-15	Track 1	Track 1	Track 1	Track 1	Track 1	Track 1	
A25997 A2729 Cleveland Clinic Medicare ACO, LLC OH Jan-15 Track 1 Trac	A48401		PrimeCare Select	ND, SD	Jan-15	Track 1	Track 1					
A47101 A2733 The Health Network of Western Kentucky, LLC KY Jan-15 Track 1 Tra	A93261	A2714	Rural Solutions, LLC	MS, AL	Jan-15	Track 1	Track 1	Track 1	Track 1	Track 1	Track 1	
A29177 A2735 Lehigh Valley Health Network Accountable Care Organization, LLC PA Jan-15 Track 1	A25097	A2729	Cleveland Clinic Medicare ACO, LLC	OH	Jan-15	Track 1	Track 1	Track 1	Track 1+	Track 1+	Track 1+	
A23015 A2740 Keystone Clinical Partners, LLC PA Jan-15 Track 1	A47101	A2733	The Health Network of Western Kentucky, LLC	KY	Jan-15	Track 1	Track 1	Track 1	Track 1	Track 1	Track 1	
A54062 A2753 Prime Healthcare ACO CA, NV Jan-16 Track 1 Track	A29177	A2735	Lehigh Valley Health Network Accountable Care Organization, LLC	PA	Jan-15	Track 1	Track 1	Track 1	Track 1	Track 1	Track 1	
A20488 A2754 UM ACO DE, PA, MD DE, PA, MD Jan-16 Track 1 Trac	A23015	A2740	Keystone Clinical Partners, LLC	PA	Jan-15	Track 1	Track 1	Track 1	Track 1+	Track 1+	Track 1+	
A71640 A2759 Valley Health Alliance CT Jan-16 Track 1 Track 1 Track 1 Track 1 Track 1 A95141 A2762 LHP Accountable Care LA Jan-16 Track 1 Track 1 Track 1 Track 1 Basic B Basic B A66885 A2763 Access Care Oklahoma, LLC OK Jan-16 Track 1 Track 1 Track 1 Basic B Basic B A99459 A2765 GulfCoast Accountable Care Network, LLC FL Jan-16 Track 1 Track 1 Track 1 Basic B Basic B A70007 A2767 OICP OH Jan-16 Track 1 Track 1 Track 1 Basic B Basic B A69673 A2772 Citrus ACO FL Jan-16 Track 1 Track 1 Track 1 Enhanced Enhanced A72971 A2773 Think ACO, LLC NE, IA Jan-16 Track 1 Track 1 Track 1 Enhanced Enhanced A20168 A2778 Physician Quality Partners, LLC NC Jan-16 Track 1 Track 1 Track 1 Track 1 Basic B Basic B A96978 A2782 AmpliPHY of Texas ACO LLC TX Jan-16 Track 1 Track 1 Track 1 Track 1 Basic B Basic B	A54062	A2753	Prime Healthcare ACO	CA, NV	Jan-16		Track 1	Track 1	Track 1			
A95141 A2762 LHP Accountable Care LA Jan-16 Track 1 Track 1 Track 1 Basic B Basic B A66885 A2763 Access Care Oklahoma, LLC OK Jan-16 Track 1 Track 1 Track 1 Track 1 Basic B Basic B A99459 A2765 GulfCoast Accountable Care Network, LLC FL Jan-16 Track 1 Track 1 Track 1 Basic B Basic B A70007 A2767 OICP OH Jan-16 Track 1 Track 1 Track 1 Basic B Basic B A66973 A2772 Citrus ACO FL Jan-16 Track 1 Track 1 Track 1 Track 1 Enhanced Enhanced A72971 A2773 Think ACO, LLC NE, IA Jan-16 Track 1 Track 1 Track 1 Enhanced Enhanced A20168 A2778 Physician Quality Partners, LLC NC Jan-16 Track 1 Track 1 Track 1 Basic B Basic B A96978 A2782 AmpliPHY of Texas ACO LLC TX Jan-16 Track 1 Track 1 Track 1 Track 1 Basic B Basic B	A20488	A2754	UM ACO	DE, PA, MD	Jan-16		Track 1	Track 1	Track 1	Basic B	Basic B	
A66885 A2763 Access Care Oklahoma, LLC OK Jan-16 Track 1 Track 1 Track 1 Track 1 Basic B Basic B A99459 A2765 GulfCoast Accountable Care Network, LLC FL Jan-16 Track 1 Track 1 Track 1 Basic B A70007 A2767 OICP OH Jan-16 Track 1 Track 1 Track 1 Basic B A69673 A2772 Citrus ACO FL Jan-16 Track 1 Track 1 Track 1 Enhanced Enhanced A72971 A2773 Think ACO, LLC NE, IA A2778 Physician Quality Partners, LLC NC Jan-16 Track 1 Track 1 Track 1 Basic B A96978 A2782 AmpliPHY of Texas ACO LLC TX Jan-16 Track 1 Track 1 Track 1 Track 1 Basic B A96978 A2782 AmpliPHY of Texas ACO LLC TX Jan-16 Track 1 Track 1 Track 1 Track 1	A71640	A2759	Valley Health Alliance	СТ	Jan-16		Track 1	Track 1	Track 1	Track 1		
A99459 A2765 GulfCoast Accountable Care Network, LLC FL Jan-16 Track 1 Track 1 Track 1 Track 1 Basic E Basic E A70007 A2767 OICP OH Jan-16 Track 1 Track 1 Track 1 Track 1 Basic B Basic B A69673 A2772 Citrus ACO FL Jan-16 Track 1 Track 1 Track 1 Track 1 Enhanced Enhanced A72971 A2773 Think ACO, LLC NE, IA A20168 A2778 Physician Quality Partners, LLC NC Jan-16 Track 1 Track 1 Track 1 Track 1 Basic B Basic B A96978 A2782 AmpliPHY of Texas ACO LLC TX Jan-16 Track 1 Track 1 Track 1 Track 1 Track 1	A95141	A2762	LHP Accountable Care	LA	Jan-16		Track 1	Track 1	Track 1	Basic B	Basic B	
A70007 A2767 OICP OH Jan-16 Track 1 Track 1 Track 1 Basic B Basic B A69673 A2772 Citrus ACO FL Jan-16 Track 1 Track 1 Track 1 Track 1 Enhanced Enhanced A72971 A2773 Think ACO, LLC NE, IA Jan-16 Track 1 Track 1 Track 1 Track 1 Enhanced Enhanced A20168 A2778 Physician Quality Partners, LLC NC Jan-16 Track 1 Track 1 Track 1 Track 1 Basic B Basic B A96978 A2782 AmpliPHY of Texas ACO LLC TX Jan-16 Track 1 Track 1 Track 1 Track 1	A66885	A2763	Access Care Oklahoma, LLC	OK	Jan-16		Track 1	Track 1	Track 1	Basic B		
A69673 A2772 Citrus ACO FL Jan-16 Track 1 Track 1 Track 1 Track 1 Enhanced Enhanced A72971 A2773 Think ACO, LLC NE, IA Jan-16 Track 1 Track 1 Track 1 Track 1 Track 1 Enhanced Enhanced A20168 A2778 Physician Quality Partners, LLC NC Jan-16 Track 1 Track 1 Track 1 Track 1 Basic B Basic B A96978 A2782 AmpliPHY of Texas ACO LLC TX Jan-16 Track 1 Track 1 Track 1 Track 1	A99459	A2765	GulfCoast Accountable Care Network, LLC	FL	Jan-16		Track 1	Track 1	Track 1	Basic E	Basic E	
A72971 A2773 Think ACO, LLC NE, IA Jan-16 Track 1 Track 1 Track 1 Track 1 Enhanced Enhanced A20168 A2778 Physician Quality Partners, LLC NC Jan-16 Track 1 Tra	A70007	A2767	OICP	OH	Jan-16		Track 1	Track 1	Track 1	Basic B		
A20168 A2778 Physician Quality Partners, LLC NC Jan-16 Track 1 Track 1 Track 1 Basic B Basic B A96978 A2782 AmpliPHY of Texas ACO LLC TX Jan-16 Track 1 Track 1 Track 1 Track 1	A69673	A2772	Citrus ACO	FL	Jan-16		Track 1	Track 1	Track 1	Enhanced	Enhanced	
A96978 A2782 AmpliPHY of Texas ACO LLC TX Jan-16 Track 1 Track 1 Track 1	A72971	A2773	Think ACO, LLC	NE, IA	Jan-16		Track 1	Track 1	Track 1	Enhanced	Enhanced	
·	A20168	A2778	Physician Quality Partners, LLC	NC	Jan-16		Track 1	Track 1	Track 1	Basic B	Basic B	
A12439 A2783 HSHS ACO, L.L.C. IL Jan-16 Track 1 Track 1 Track 1 Basic B Basic B	A96978	A2782	AmpliPHY of Texas ACO LLC	TX	Jan-16		Track 1	Track 1	Track 1			
	A12439	A2783	HSHS ACO, L.L.C.	IL	Jan-16		Track 1	Track 1	Track 1	Basic B	Basic B	

				Initial Start		Track by Year					
2015-2017 ID	2018-2020 ID	Name	State (most recent year)	Date	2015	2016	2017	2018	2019	2020	
A54464	A2801	Central Florida ACO	FL	Jan-16		Track 1	Track 1	Track 1	Basic B	Basic C	
A61540	A2802	Space Coast ACO	FL	Jan-16		Track 1	Track 1	Track 1	Basic B	Basic C	
A53342	A2806	Eastern Kentucky Clinical Partners, LLC	KY, WV	Jan-16		Track 1	Track 1	Track 1			
A84924	A2809	KY MSSP	KY, IL, MO	Jan-16		Track 1	Track 1	Track 1	Enhanced	Enhanced	
A24077	A2811	Abacus Health LLC	AZ	Jan-16		Track 1	Track 1	Track 1	Basic B	Basic B	
A91712	A2814	University of Iowa Health Alliance Accountable Care Organization, LLC	IA, IL	Jan-16		Track 1	Track 1	Track 1+			
A33500	A2820	Accountable Care Coalition of Northeast Georgia, LLC	GA, SC	Jan-16		Track 1	Track 1	Track 1	Basic B	Basic B	
A71684	A2824	Hudson Accountable Care, LLC	NY, CT	Jan-16		Track 1	Track 1	Track 1	Basic C	Basic C	
A50347	A2827	Baptist Physician Alliance ACO LLC	AL	Jan-16		Track 1	Track 1	Track 1	Basic B		
A78429	A2830	CareAlliance: An Accountable Care Organization, LLC	GA	Jan-16		Track 1	Track 1	Track 1			
A65119	A2831	Community Care Partnership of Maine, LLC	ME	Jan-16		Track 1	Track 1	Track 1	Basic B	Basic B	
A09392	A2832	Matrix ACO LLC	NJ, NY, MD, DC, OH	Jan-16		Track 1	Track 1	Track 1	Track 1		
A03133	A2833	Integrated Health Collaborative, LLC	OH	Jan-16		Track 1	Track 1	Track 1	Basic B	Basic B	
A64090	A2840	Next ACO of Nature Coast	FL	Jan-16		Track 1	Track 1	Track 1	Enhanced	Enhanced	
A99911	A2841	Prisma Health Midlands Network, LLC	SC	Jan-16		Track 1	Track 1	Track 1	Basic B	Basic B	
A90925	A2844	Central Minnesota ACO, LLC	MN	Jan-16		Track 1	Track 1	Track 1+	Basic E	Basic E	
A54198		Mercy Accountable Care Network, LLC	PA	Jan-16		Track 1					
A58031	A2852	Winding River ACO	TX, NC, KY, VA	Jan-16		Track 1	Track 1	Track 1			
A59816	A2856	Prairie Hills Care Organization	SD, MN, ND	Jan-16		Track 1	Track 1	Track 1	Track 1		
A38977	A2858	Great Plains Care Organization	IA, MN	Jan-16		Track 1	Track 1	Track 1	Track 1		
A61487	A2860	Mountain Prairie ACO	NM, CO, NE	Jan-16		Track 1	Track 1	Track 1			
A84870	A2861	Iowa Rural ACO	IA, IL	Jan-16		Track 1	Track 1	Track 1			
A97980	A2862	Illinois Rural ACO	IL	Jan-16		Track 1	Track 1	Track 1			
A43071	A2864	Suburban Health ACO 2	IN	Jan-16		Track 1	Track 1	Track 1			
A75055	A2866	Indiana Rural ACO	IN, KY	Jan-16		Track 1	Track 1	Track 1			
A45565	A2867	Greater Michigan Rural ACO	MI	Jan-16		Track 1	Track 1	Track 1			
A17748	A2869	Southern Michigan Rural ACO	MI, WI	Jan-16		Track 1	Track 1	Track 1			
A69337	A2871	New Hampshire Rural ACO	NH, VT	Jan-16		Track 1	Track 1	Track 1			
A41540	A2872	Ohio River Basin ACO	OH, WV	Jan-16		Track 1	Track 1	Track 1			

				Initial Start		Track by Year					
2015-2017 ID	2018-2020 ID	Name	State (most recent year)	Date	2015	2016	2017	2018	2019	2020	
A55037	A2876	Magnolia-Evergreen ACO	MS, WA, ID	Jan-16		Track 1	Track 1	Track 1			
A85619	A2879	North Mississippi Connected Care Alliance	MS, AL	Jan-16		Track 1	Track 1	Track 1+	Basic E		
A80689	A2880	Hattiesburg Clinic ACO	MS	Jan-16		Track 1	Track 1	Track 1	Basic B	Basic B	
A33509	A2882	Deep South Regional ACO	SC, GA, FL	Jan-16		Track 1	Track 1	Track 1			
A55033		Care Covenant	TX	Jan-16		Track 1	Track 1				
A46443	A2890	Minnesota Rural ACO	MN, WI	Jan-16		Track 1	Track 1	Track 1			
A60541	A2892	MORIN ACO	IN, MO, OR	Jan-16		Track 1	Track 1	Track 1			
A38567	A2893	Mountain West ACO	MT, ID, WY	Jan-16		Track 1	Track 1	Track 1			
A27169	A2895	High Sierras-Northern Plains ACO	CA, ND, NV, AZ	Jan-16		Track 1	Track 1	Track 1			
A53441	A2909	FL MSSP	FL	Jan-16		Track 1	Track 1	Track 1+	Basic E	Basic E	
A94144	A2915	TPN Health Partners, LLC	NE	Jan-16		Track 1	Track 1	Track 1	Basic B	Basic B	
A17196	A2916	KS MSSP	KS	Jan-16		Track 1	Track 1	Track 1	Enhanced	Enhanced	
A18013	A2918	LA MSSP 2016	LA	Jan-16		Track 1	Track 1	Track 1	Enhanced	Enhanced	
A79194	A2920	WV MSSP 2016	WV, KY	Jan-16		Track 1	Track 1	Track 1	Enhanced	Enhanced	
A84144	A2949	Heartland Physicians ACO, Inc.	IA, MO	Jan-16		Track 1	Track 1	Track 1	Track 1		
A47151		Sandhills Accountable Care Alliance, LLC	NC	Jan-16		Track 1	Track 1				
A66931	A2952	Alliance ACO, LLC	TX	Jan-16		Track 1	Track 1	Track 1	Basic B	Basic B	
A10162		St. Josephs Health Accountable Care Organization LLC	NY	Jan-16		Track 1					
A33934	A2971	Accountable Care Organization of Floyd Medical Center, LLC	GA, AL	Jan-16		Track 1	Track 1	Track 1	Track 1		
A20938	A2972	Delaware Care Collaboration DCC LLC	DE, MD, PA	Jan-16		Track 1	Track 1	Track 1	Basic B	Basic B	
A02551	A2973	LTC ACO	PA, NJ, MD, WV, CT, AL, NH, TX, KY, NM, MA, DE, FL	Jan-16		Track 1	Track 1	Track 1	Enhanced	Enhanced	
A12017	A2975	Baptist Health Care Partners, LLC	KY, IN, IL	Jan-16		Track 1	Track 1	Track 1	Basic B	Basic B	
A57853	A3004	Life Health Services, LLC	СТ	Jan-16		Track 1	Track 1	Track 1	Basic B	Basic B	
A40908	A3009	MILESTONE HEALTH, INC.	FL	Jan-16		Track 1	Track 1	Track 1			
A12141		Health Leaders Medicare ACO Network	LA	Jan-16		Track 1	Track 1				
A56403	A3012	Consolidated Medical Practices of Memphis, PLLC	TN, MS	Jan-16		Track 1	Track 1	Track 1	Basic B	Basic B	
A06512	A3016	ProMedica Health Network, Inc.	OH, MI	Jan-16		Track 1	Track 1	Track 1	Basic B	Basic B	
A93592	A3020	Kentucky Physicians for Accountable Care, LLC	KY, MN, WI	Jan-16		Track 1	Track 1	Track 1			
A27912	A3021	Princeton HealthCare Partners, LLC	NJ, PA	Jan-16		Track 1	Track 1	Track 1	Basic B	Basic B	

				Initial Start		Track by Year					
2015-2017 ID	2018-2020 ID	Name	State (most recent year)	Date	2015	2016	2017	2018	2019	2020	
A38726	A3029	CHRISTUS Health Quality Care Alliance	TX, LA, NM	Jan-16		Track 1	Track 1	Track 1	Basic B	Basic B	
A22038	A3030	Northwell Health ACO	NY, CT	Jan-16		Track 1	Track 1	Track 1	Basic B	Basic B	
A26666	A3043	Kentucky Primary Care Alliance	KY, TN	Jan-16		Track 1	Track 1	Track 1			
A82552	A3046	Empire State Health Partners, LLC	NY	Jan-16		Track 1	Track 1	Track 1	Track 1		
A20392	A3047	MS MSSP	MS, TN	Jan-16		Track 1	Track 1	Track 1	Enhanced	Enhanced	
A50190	A3053	eBrightHealth ACO	DE, MD, PA	Jan-16		Track 1	Track 1	Track 1	Basic B	Basic C	
A68005		Bay Area Medical Associates Accountable Care Organization, LLC.	CA	Jan-16		Track 1					
A47940		CHRISTUS Louisiana ACO	LA	Jan-16		Track 1	Track 1				
A28055	A3070	Western Kentucky Clinical Partners, LLC	KY	Jan-16		Track 1	Track 1	Track 1			
A19490	A3073	AccoCare	SD	Jan-16		Track 1	Track 1	Track 1	Basic B	Basic B	
A87238	A3075	Tar River Health Alliance, LLC	NC	Jan-16		Track 1	Track 1	Track 1	Basic B	Basic B	
A53560	A3083	Affiliated ACO, LLC	MN	Jan-16		Track 1	Track 1	Track 1			
A23652	A3086	GHN ACO, LLC	TX	Jan-16		Track 1	Track 1	Track 1			
A53506	A3091	California ACO	CA	Jan-16		Track 1	Track 1	Track 1	Track 1		
A48272	A3094	Avant MSO	SC	Jan-16		Track 1	Track 1	Track 1	Basic E	Basic E	
A20311	A3102	San Juan Accountable Care Organization, LLC	CO	Jan-16		Track 1	Track 1	Track 1	Track 1		
A57563	A3103	Accountable Care of NEFL, LLC	FL	Jan-16		Track 1	Track 1	Track 1	Basic B	Basic C	
A76184	A3104	Rocky Mountain Accountable Care Organization, LLC	CO, WY	Jan-16		Track 1	Track 1	Track 1	Track 1		
A08783	A3105	Prime Accountable Care , LLC	MI, NY, IL	Jan-16		Track 1	Track 1	Track 1	Basic B	Basic B	
A16388	A3118	MissouriHealth+	MO	Jan-16		Track 1	Track 1	Track 1			
A76503		CHRISTUS Santa Rosa Quality Care Alliance, LLC	TX	Jan-16		Track 1					
A28163	A3143	CVCHiP	NC, VA	Jan-16		Track 1	Track 1	Track 1	Track 1		
A26399	A3151	Beacon Rural Health, LLC	ME	Jan-16		Track 1	Track 1	Track 1	Enhanced	Enhanced	
A74494	A3155	Peninsula Regional Clinically Integrated Network, LLC	MD, DE, VA	Jan-16		Track 1	Track 1	Track 1	Track 1		
A69266	A3173	Baxter Physician Partners	AR, MO	Jan-16		Track 1	Track 1	Track 1	Basic B	Basic B	
A17421		Oregon ACO LLC	OR, WA	Jan-16							
A19727	A3178	Care4Texans, LLC	TX	Jan-16		Track 1	Track 1	Track 1			
A03907	A3187	MedStar Accountable Care, LLC	MD, DC	Jan-16							
A78012	A3195	Cayuga Health Partners	NY	Jan-16		Track 1	Track 1	Track 1	Basic B	Basic B	

				Initial Start			Track by Year					
2015-2017 ID	2018-2020 ID	Name	State (most recent year)	Date	2015	2016	2017	2018	2019	2020		
A13888	A3218	Health First Partners , LLC	FL	Jan-16		Track 1	Track 1	Track 1	Basic B	Basic B		
A64119	A3224	Aurora Accountable Care Organization LLC	WI	Jan-17			Track 3			Enhanced		
A40581	A3227	NexCentra Health Partners, LLC	KS	Jan-17			Track 1	Track 1				
A88846	A3228	East Texas Accountable Care Organization, LLC	TX	Jan-17			Track 1	Track 1	Track 1	Basic B		
A92936	A3236	Privia Quality Network of Georgia	GA	Jan-17			Track 1	Track 1	Track 1	Basic C		
A11599	A3237	Independent Physicians ACO, LLC	SC	Jan-17			Track 1	Track 1	Track 1			
A63633	A3238	Southern California Integrated Care Network, LLC	CA	Jan-17			Track 1	Track 1	Track 1			
A11338	A3239	North State Quality Care Network, LLC	CA	Jan-17			Track 1	Track 1	Track 1			
A01930	A3240	WakeMed Key Community Care, LLC	NC	Jan-17			Track 1	Track 1	Track 1			
A02768	A3250	Piedmont Clinic ACO LLC	GA, AL	Jan-17			Track 1	Track 1	Track 1	Basic B		
A30142	A3253	Foundation Accountable Care Network	CA	Jan-17			Track 1	Track 1	Track 1	Basic E		
A60477		Palm Accountable Care Organization, LLC	FL	Jan-17			Track 1					
A42909	A3257	Piedmont Community Health Collaborative, LLC	NC	Jan-17			Track 1	Track 1	Track 1			
A62769	A3270	Michigan 2017 ACO	MI	Jan-17			Track 1	Track 1	Basic E	Basic E		
A06844	A3272	Netrin Primary Care ACO, LLC	MD, DC	Jan-17			Track 1	Track 1	Track 1	Basic B		
A94589	A3273	Nebraska Health Network, LLC	NE, IA	Jan-17			Track 1	Track 1	Track 1	Basic E		
A93187	A3277	Ventura County Foundation for Medical Care ACO	CA	Jan-17			Track 1	Track 1	Track 1			
A35853	A3280	Prime Care Managers, LLC	TX, AR	Jan-17			Track 1	Track 1	Track 1	Basic B		
A68742	A3281	Roper St. Francis Health Alliance	SC	Jan-17			Track 1	Track 1	Track 1	Basic B		
A51677	A3283	Healthcare Solutions Network	OH, KY, IN	Jan-17			Track 1	Track 1	Track 1	Basic B		
A17907	A3285	Collom & Carney Clinic ACO, LLC	TX, AR, OK	Jan-17			Track 1	Track 1	Track 1			
A81399	A3287	NPG Health Collaborative LLC	NE, IA, KS	Jan-17			Track 1	Track 1	Track 1	Basic B		
A13910	A3299	CA Santa Barbara MSSP	AR	Jan-17			Track 1	Track 1	Basic E	Basic E		
A70186	A3301	Utah 2017 ACO	UT, NV	Jan-17			Track 1	Track 1	Basic E	Basic E		
A73083	A3303	Missouri 2017 ACO	MO, KY, IL	Jan-17			Track 1	Track 1	Track 1			
A27712	A3309	Best Health, ACO LLC	KS	Jan-17			Track 1	Track 1				
A58996	A3317	McLaren High Performance Network, LLC	MI	Jan-17			Track 1	Track 1	Track 1	Basic B		
A66075	A3318	Community Care Collaborative of Pennsylvania and New Jersey LLC	PA	Jan-17			Track 1	Track 1	Track 1	Basic E		
A28428	A3320	Texas Panhandle Clinical Partners ACO LLC	TX, NM	Jan-17			Track 1	Track 1	Track 1	Basic B		

				Initial Start			Track by	/ Year		
2015-2017 ID	2018-2020 ID	Name	State (most recent year)	Date	2015	2016	2017	2018	2019	2020
A85734	A3323	Richmond Good Help ACO	VA	Jan-17			Track 1	Track 1	Track 1	Basic B
A21780	A3324	Hampton Roads Good Help ACO	VA	Jan-17			Track 1	Track 1	Track 1	Basic B
A81899	A3325	Southeastern Health Partners Medicare ACO, LLC	SC, NC	Jan-17			Track 1	Track 1	Track 1	Basic B
A08031	A3326	Kentucky Good Help ACO	KY, OH	Jan-17			Track 1	Track 1	Track 1	
A60591	A3328	Healthy Communities ACO, LLC	NY, PA, NJ	Jan-17			Track 1	Track 1	Track 1	
A61428	A3332	University of Maryland Quality Care Network, LLC	MD	Jan-17			Track 1	Track 1		
A83175		South Shore Physician-Hospital Organization, Inc	MA	Jan-17			Track 1			
A86437	A3355	Allied Providers ACO LLC	TX	Jan-17			Track 1	Track 1		
A80158	A3356	Kennebec Region Health Alliance	ME	Jan-17			Track 1	Track 1	Track 1	
A93701	A3367	South Texas ACO Clinical Partners LLC	TX	Jan-17			Track 2	Track 2	Track 2	Enhanced
A14287	A3378	AllCare Health Alliance	NJ	Jan-17			Track 1	Track 1	Track 1	Basic B
A40688	A3379	Pacific Accountable Care, LLC	CA	Jan-17			Track 1	Track 1	Track 1	Basic B
A94770		Primaria ACO, LLC	IN	Jan-17			Track 1			
A29197	A3388	Maury Regional Health Network, LLC	TN	Jan-17			Track 1	Track 1	Track 1	Basic B
A25421	A3391	CHESS Value, LLC	NC, VA	Jan-17			Track 1	Track 1	Track 1	Basic B
A42791	A3396	Emerald Coast ACO, LLC	FL	Jan-17			Track 1	Track 1	Track 1	
A56744	A3397	MercyOne ACO I	IA, NE	Jan-17			Track 1	Track 1	Track 1	Basic B
A78741	A3399	MHN Partners ACO	IA	Jan-17			Track 1	Track 1+	Track 1+	
A70782	A3442	MUSC Health Alliance, LLC	SC	Jan-17			Track 3			Enhanced
A10885	A3451	Care is Primary ACO LLC	PA, NJ	Jan-17			Track 1	Track 1	Track 1	
A16074	A3452	Crystal Run Healthcare ACO, LLC	NY, PA	Jan-17			Track 1	Track 1	Track 1	Basic B
A98866	A3457	PA MSSP Legacy + Gateway	PA, OH	Jan-17			Track 1	Track 1	Track 1	Enhanced
A16978	A3458	AR MI UT MSSP	PA	Jan-17			Track 1	Track 1	Track 1	Enhanced
A04812	A3462	NM Care ACO, LLC	NM	Jan-17			Track 1	Track 1	Track 1	
A36733	A3464	Onslow Partners in Care	NC, SC	Jan-17			Track 1	Track 1	Track 1	
A77005	A3466	Louisiana Primary Care Accountable Care Organization, LLC	LA	Jan-17			Track 1	Track 1	Track 1	Basic E
A24538	A3470	Affirmant Health Partners	MI	Jan-17			Track 1	Track 1	Track 1	Basic B
A70159	A3476	Rochester Regional Health ACO, Inc.	NY	Jan-17			Track 1	Track 1	Track 1	Basic B
A48800	A3477	Community Health Provider Alliance	СО	Jan-17			Track 1	Track 1	Track 1	Basic B

				Indiana Orang			Track b	y Year		
2015-2017 ID	2018-2020 ID	Name	State (most recent year)	Initial Start Date	2015	2016	2017	2018	2019	2020
A79765	A3483	BetterCARE Partners	MD, PA, WV	Jan-17			Track 1	Track 1	Track 1	
A37836	A3504	Novant Health Accountable Care Organization I, LLC	NC, SC	Jan-17			Track 1	Track 1	Track 1	Basic B
A44621	A3507	Novant Health UVA Health System Accountable Care Organization, LLC	VA	Jan-17			Track 1	Track 1	Track 1	Basic B
A10434	A3509	OneHealth Nebraska ACO, LLC	NE	Jan-17			Track 1	Track 1	Track 1	Basic C
A81280	A3520	VOP Accountable Care LLC	TX	Jan-17			Track 1	Track 1	Track 1	
A14059	A3527	Kansas Clinical Improvement Collaborative, LLC	KS	Jan-17			Track 1	Track 1	Track 1	Basic B
A31531	A3531	UCMCNACO, LLC	IL, IN	Jan-17			Track 1	Track 1	Track 1	Basic B
A28656	A3365	TC2, LLC	GA	Jan-17			Track 3			Basic E
A95421		Banner Network Colorado, LLC	CO	Jan-17			Track 2			
A33636	A3454	Trinity Health Integrated Care	NY, PA, FL, IN, ID, OR	Jan-17			Track 3			Enhanced
A86874	A3235	MACIPA	MA	Jan-17			Track 3			Basic E
A86729	A3327	New York Medical Partners ACO, LLC	NY	Jan-17			Track 1	Track 1	Basic B	Basic B
A71094	A3247	TXCIN ACO	TX	Jan-17			Track 1	Track 1+	Track 1+	Basic E
A46655	A3521	Scripps Accountable Care Organization, LLC	CA	Jan-17			Track 3			Enhanced
A37048	A3383	St Joseph's/Candler Advocate Health Network, LLC	GA, SC	Jan-17			Track 1	Track 1	Track 1	
A29630	A3536	Accountable Care Network of Independent Physicians, LLC	FL	Jan-17			Track 1	Track 1		
A32693	A3321	Osler Health ACO, LLC	NJ	Jan-17			Track 1	Track 1	Track 1	
A96182	A3336	Lifespan Health Alliance, LLC	RI, MA	Jan-17			Track 2	Track 2	Track 2	Enhanced
A60454	A3274	Premier Care Community, LLC	TX, OK	Jan-17			Track 1	Track 1	Track 1	Basic B
A47728	A3539	Orange Accountable Care Organization of South Florida LLC	FL	Jan-17			Track 3			Enhanced
A28661	A3229	Banner Health Network	AZ	Jan-17			Track 3		Enhanced	Enhanced
A79400	A3361	UOP ACO, LLC	MI	Jan-17			Track 1	Track 1	Basic B	Basic B
A91221	A3282	St. Rose Quality Care Network, LLC	NV	Jan-17			Track 1	Track 1	Track 1	
A77059		Beth Israel Deaconess Care Organization	MA, NH	Jan-17			Track 3			
A62006	A3486	Patient Care Network of Oklahoma, LLC	OK	Jan-17			Track 1	Track 1	Track 1	Basic B
A72596	A3473	Houston Methodist Coordinated Care	TX	Jan-17			Track 3		Track 3	Enhanced
A43804	A3302	WV MSSP Community Health Center	WV, MD, OH	Jan-17			Track 1	Track 1	Basic C	Basic C
A92795	A3380	MercyOne ACO III	IA, IL, WI	Jan-17			Track 3			Enhanced
A58444	A3363	VillageMD New Hampshire ACO, LLC	NH, ME	Jan-17			Track 1	Track 1	Track 1	

				Initial Start			Track b	y Year		
2015-2017 ID	2018-2020 ID	Name	State (most recent year)	Date	2015	2016	2017	2018	2019	2020
A64256	A3289	OSF Healthcare System	IL, MI	Jan-17			Track 3			Enhanced
A94754	A3319	Mid-Atlantic Collaborative Care, LLC	VA, MD, WV, PA	Jan-17			Track 1	Track 1	Track 1	Basic B
A89928	A3266	Empire ACO LLC	NY, FL	Jan-17			Track 1	Track 1	Track 1	Basic B
A89941		SPACO	FL	Jan-17			Track 3			
A55626		UCHealth Integrated Network	CO, WY	Jan-17			Track 3			
A55300	A3510	Baptist Accountable Care, LLC	TX	Jan-17			Track 3			
A47448	A3446	Caribbean Accountable Care, LLC	PR	Jan-17			Track 3			
A30824	A3394	Prime Healthcare ACO II LLC	MI, KS, MO	Jan-17			Track 1	Track 1	Track 1	
A44604	A3475	Trillium Health, LLC	MI	Jan-17			Track 1	Track 1	Track 1	Basic E
A37948	A3233	NRH ACO LLC	OK	Jan-17			Track 1	Track 1	Track 1	
	A3547	Physician Partners of Western PA LLC	PA	Jan-18				Track 1	Track 1	Track 1
	A3548	Bethesda Health Quality Alliance, LLC	FL	Jan-18				Track 1	Track 1	Track 1
	A3549	Holy Name Medical Center ACO, LLC	NJ	Jan-18				Track 1	Track 1	Track 1
	A3551	United Physicians ACO	MI	Jan-18				Track 1	Track 1	Track 1
	A3554	Community Health Center Network Of Idaho, LLC	ID, WA, OR	Jan-18				Track 1	Track 1	Track 1
	A3555	Inspire Health Partners, LLC	IN	Jan-18				Track 1	Track 1	Track 1
	A3557	Orange Accountable Care Organization LLC	FL, NJ, NM, TX	Jan-18				Track 1	Track 1	Track 1
	A3560	St. Luke's Medicare ACO	PA, NJ	Jan-18				Track 1	Track 1	Track 1
	A3562	Primary Comprehensive Care ACO LLC	IL, NC	Jan-18				Track 1	Track 1	Track 1
	A3563	ACO West Virginia	WV, PA, OH, MD	Jan-18				Track 1	Track 1	Track 1
	A3565	CPSI ACO 2 LLC	WA, ND, GU, OR, ID, SD, CO	Jan-18				Track 1		
	A3566	Myriad Health Alliance	MS, NC, AL	Jan-18				Track 1	Track 1	Track 1
	A3570	CPSI ACO 7 LLC	IA, NE, IL, WV, WI	Jan-18				Track 1		
	A3571	CPSI ACO 8 LLC	MO, LA, TX	Jan-18				Track 1		
	A3574	Care Pledge Alliance	IL, NV, GA, KY, AL, NM, WV, UT	Jan-18				Track 1	Track 1	
	A3575	Wilderness Health ACO	MN, WI	Jan-18				Track 1	Track 1	Track 1
	A3576	Berkshire ACO	MA, NY	Jan-18				Track 1	Track 1	Track 1
	A3577	Mountlake ACO	ID, MN	Jan-18				Track 1	Track 1	Track 1
	A3578	Prairie Vista Care Organization	IA, MN, SD, NE	Jan-18				Track 1	Basic B	Basic B

				Initial Start			Track by			
2015-2017 ID	2018-2020 ID	Name	State (most recent year)	Date	2015	2016	2017	2018	2019	2020
	A3579	Huntsville ACO	AL, TN	Jan-18				Track 1	Track 1	Track 1
	A3580	Caravan Health Collaborative ACO	OR, WA, FL, NC, PA, CA, NM, TX, MT, OH, MN, LA	Jan-18				Track 1	Track 1	Track 1
	A3588	Cleveland Clinic Florida Integrated Health	FL	Jan-18				Track 1	Track 1	Track 1
	A3591	ColigoCare, LLC	NJ, NY	Jan-18				Track 1	Track 1	Track 1
	A3596	Genovista Health, LLC	TX	Jan-18				Track 1+	Track 1+	Track 1+
	A3597	Pacific Private Practice Network, Inc	CA, TX	Jan-18				Track 1	Track 1	Track 1
	A3598	Acorn Network, LLC	IL, MI, IN, PA, OH, TN, NC	Jan-18				Track 1	Track 1	Track 1
	A3599	CVACC	VA	Jan-18				Track 1	Track 1	Track 1
	A3602	VillageMD Chicago ACO, LLC	GA, IN, MI, IL	Jan-18				Track 1	Track 1	Track 1
	A3603	Accountable Care Organization of Aurora, LLC	WI, MI	Jan-18				Track 1	Track 1	Track 1
	A3612	QHI ACO	CT, CA	Jan-18				Track 1	Track 1	Track 1
	A3613	UPQC	UT, NV	Jan-18				Track 1	Track 1	Track 1
	A3617	Boulder Valley Care Network, LLC	CO	Jan-18				Track 1	Track 1	Track 1
	A3620	Independent Physicians Accountable Care	FL, TX, SC, CA, VA	Jan-18				Track 1	Track 1	Track 1
	A3621	Kootenai Accountable Care, LLC	ID, WA	Jan-18				Track 1	Track 1	Track 1
	A3623	St. Luke's ACO, LLC	MO, IL	Jan-18				Track 1	Track 1	Track 1
	A3624	UC Davis Health ACO	CA	Jan-18				Track 1	Track 1	Track 1
	A3627	Keep Well ACO LLC	MO, IL, OK, FL, KS, TX	Jan-18				Track 1	Track 1	Track 1
	A3629	PathfinderHealth, LLC	AZ	Jan-18				Track 1+	Track 1+	Track 1+
	A3630	Opportunity MSSP	DE, FL, NJ, AR, GA, CO, TX, PA	Jan-18				Track 1	Track 1	Track 1
	A3631	MultiCare Connected Care, LLC	WA, ID	Jan-18				Track 1+	Track 1+	Track 1+
	A3632	Community Healthcare Partners ACO, Inc.	IN, IL	Jan-18				Track 1+	Track 1+	Track 1+
	A3633	Baptist Health/UAMS Accountable Care Alliance	AR, OK	Jan-18				Track 1+	Track 1+	Track 1+
	A3644	Lifecare ACO LLC	OK	Jan-18				Track 1	Track 1	Track 1
	A3646	PRIMARY PARTNERS LLC	FL	Jan-18				Track 1+	Track 1+	Track 1+
	A3647	CCMH-MRHC ACO	OK	Jan-18				Track 1	Track 1	Track 1
	A3648	Stillwater Collaborative Care ACO	OK	Jan-18				Track 1	Track 1	Track 1
	A3649	INTEGRIS ACO	OK	Jan-18				Track 1	Track 1	Track 1
	A3663	CHSPSC ACO 1, LLC	MS, LA	Jan-18				Track 1	Track 1	Track 1

				Initial Start		Track by Year 2016 2017 2018 2019 202					
2015-2017 ID	2018-2020 ID	Name	State (most recent year)	Date	2015	2016	2017	2018	2019	2020	
	A3664	CHSPSC ACO 2, LLC	IN	Jan-18				Track 1	Track 1	Track 1	
	A3667	GW Health Network	DC, MD, VA	Jan-18				Track 1	Track 1	Track 1	
	A3669	DOCACO GULF COAST, LLC	FL, SC	Jan-18				Track 1	Track 1	Track 1	
	A3670	The Iowa Clinic, P.C.	IA	Jan-18				Track 1			
	A3743	Accountable Care of Nevada, LLC	NV	Jan-18							
	A3671	Einstein Care Partners, LLC	PA	Jan-18				Track 1	Track 1	Track 1	
	A3675	Carolinas HealthCare System ACO, LLC	NC, SC	Jan-18				Track 1	Track 1	Track 1	
	A3677	McLeod Healthcare Network, LLC	SC, NC	Jan-18				Track 1	Track 1	Track 1	
	A3680	SIGNATURE NETWORK LLC	VA	Jan-18				Track 1			
	A3687	Northeast Georgia Health Partners	GA	Jan-18				Track 1	Track 1	Track 1	
	A3689	St. Dominic Medical Associates, LLC	MS	Jan-18				Track 1			
	A3692	CHSPSC ACO 15, LLC	TN, KY	Jan-18				Track 1+	Track 1+	Track 1+	
	A3693	CHSPSC ACO 16, LLC	AZ	Jan-18				Track 1	Track 1	Track 1	
	A3694	CHSPSC ACO 17, LLC	FL	Jan-18				Track 1	Track 1	Track 1	
	A3696	Crestwood Regional Healthcare Alliance	AL	Jan-18				Track 1	Track 1	Track 1	
	A3698	CHSPSC ACO 21, LLC	AL, GA	Jan-18				Track 1	Track 1	Track 1	
	A3702	NorthShore Physician Associates Value Based Care, LLC	IL	Jan-18				Track 1	Basic B	Basic B	
	A3712	CHSPSC ACO 6, LLC	TX, OK, AK	Jan-18				Track 1	Track 1	Track 1	
	A3714	CHSPSC ACO 7, LLC	AR, MO, OK, LA	Jan-18				Track 1	Track 1	Track 1	
	A3715	CHSPSC ACO 8, LLC	NM, OK	Jan-18				Track 1	Track 1	Track 1	
	A3716	CHSPSC ACO 9, LLC	IN	Jan-18				Track 1	Track 1	Track 1	
	A3717	The Ohio State Health ACO, LLC	ОН	Jan-18				Track 1	Track 1	Track 1	
	A3718	Foothill Accountable Care Medical Group, Inc.	CA	Jan-18				Track 1	Track 1	Track 1	
	A3719	CHSPSC ACO 10, LLC	FL	Jan-18				Track 1	Track 1	Track 1	
	A3720	HealthChoice, LLC	TN, MS, AR	Jan-18				Track 1	Track 1	Track 1	
	A3722	CHSPSC ACO 12, LLC	AL, FL, NC	Jan-18				Track 1	Track 1	Track 1	
	A3723	CHSPSC ACO 13, LLC	PA	Jan-18				Track 1	Track 1	Track 1	
	A3724	CHSPSC ACO 14, LLC	TN, WV, NC, VA	Jan-18				Track 1	Track 1	Track 1	
	A3730	Heritage Valley Healthcare Network ACO, LLC	PA, OH, WV	Jan-18				Track 1+	Track 1+	Track 1+	

				Initial Start			Track by	/ Year		
2015-2017 ID	2018-2020 ID	Name	State (most recent year)	Date	2015	2016	2017	2018	2019	2020
	A3731	Cascadia Care Network LLC	WA	Jan-18				Track 1	Track 1	Track 1
	A3732	St. Tammany Hospital Accountable Care Organization, LLC	LA	Jan-18				Track 1	Track 1	Track 1
	A3738	Alabama Physician Network, LLC	AL	Jan-18				Track 1	Track 1	Track 1
	A3739	Centrus Health of Kansas City LLC	KS, MO	Jan-18				Track 1	Track 1	Track 1
	A3745	Space Coast Independent Practice Association, LLC	FL	Jan-18				Track 1	Track 1	Track 1
	A3747	AdventHealth ACO	FL	Jan-18				Track 1	Track 1	Track 1
	A3759	Riverside Health Source, LLC	VA	Jan-18				Track 1	Track 1	Track 1
	A3760	White River Health System Clinically Integrated Network, LLC	AR	Jan-18				Track 1	Track 1	Track 1
	A3762	Accountable Care Coalition of Alabama, LLC	AL	Jan-18				Track 1	Track 1	Track 1
	A3764	Select Physicians Associates, LLC	FL, AL	Jan-18				Track 1+	Basic E	Basic E
	A3769	UC San Diego Health Accountable Care Network	CA	Jan-18				Track 1+	Track 1+	Track 1+
	A3770	Family Choice ACO, LLC	CA	Jan-18				Track 1+	Track 1+	Track 1+
	A3773	McFarland Clinic, PC	IA	Jan-18				Track 1		
	A3774	Castell Accountable Care, LLC	UT, NV, ID	Jan-18				Track 1+	Track 1+	Track 1+
	A3775	UCSF Health ACO, LLC	CA	Jan-18				Track 1+	Track 1+	
	A3783	Privia Quality Network Gulf Coast II, LLC	TX	Jan-18				Track 1	Track 1	Track 1
	A3785	CareAllies Accountable Care Network LLC	TX	Jan-18				Track 1	Track 1	Track 1
	A3791	University Health ACO, LLC	TN	Jan-18				Track 1	Track 1	Track 1
	A3795	DMH Health Network, LLC	IL	Jan-18				Track 1	Track 1	Track 1
	A3797	NCH ACO, LLC	FL	Jan-18				Track 1	Track 1	Track 1
	A3799	UC Irvine Health Accountable Care Organization	CA	Jan-18				Track 1	Track 1	Track 1
	A3819	Accountable Care Coalition of Community Health Centers, LLC	IL, DC, AR, MI, KY, RI, MD, FL	Jan-18				Track 1		
	A3822	Rush Health ACO, Inc.	IL	Jan-18				Track 1	Track 1	Track 1
	A3825	OhioHealth Medicare ACO	ОН	Jan-18				Track 1	Track 1	Track 1
	A3832	Connected Care of West Tennessee, LLC	TN, MS, KY, MO	Jan-18				Track 1	Track 1	Track 1
	A3834	Steward National Care Network, Inc.	MA, FL, AZ, OH, UT, PA, LA, NH, TX	Jan-18				Track 1+	Enhanced	Enhanced
	A3835	Connected Care of East Tennessee, LLC	TN, GA, AL	Jan-18				Track 1	Track 1	Track 1
	A3837	Healthcare Quality Partners LLC	NJ, PA	Jan-18				Track 1+	Track 1+	Track 1+
	A3839	Connected Care of Mississippi, LLC	MS	Jan-18				Track 1	Track 1	

				Initial Start			Track by	Year		
2015-2017 ID	2018-2020 ID	Name	State (most recent year)	Date	2015	2016	2017	2018	2019	2020
	A3840	Connected Care of Middle Tennessee, LLC	TN	Jan-18				Track 1	Track 1	Track 1
	A3841	KENNEDY HEALTH ALLIANCE	NJ	Jan-18				Track 1	Track 1	Track 1
	A3852	Saint Francis Hospital Medicare ACO, LLC	TN, MI, IL, MS, AR	Jan-18				Track 1+		
	A3859	Accountable Care Coalition of New Jersey, LLC	NJ	Jan-18				Track 1	Track 1	
	A3864	Baptist Physician Partners ACO, LLC	FL, GA	Jan-18				Track 1	Track 1	Track 1
	A3873	Adventist Health Accountable Care, LLC	CA	Jan-18			_	Track 1	Track 1	Track 1
	A3877	Coastal One Health Partners	CA	Jan-18				Track 1+	Track 1+	Track 1+
	A3886	PRIME ACCOUNTABLE CARE WEST, LLC	NV, AZ	Jan-18				Track 1	Track 1	Track 1
	A3891	NJ MSSP	NJ	Jan-18				Track 1	Track 1	Basic E
	A3894	Appalachia MSSP	VA, WV, KY	Jan-18				Track 1	Track 1	Track 1
	A3895	UMC Accountable Care LLC	TX, NM	Jan-18				Track 1	Track 1	Track 1
	A3896	MHC Accountable Care Organization, LLC	WV, OH, KY	Jan-18				Track 1	Track 1	Track 1
	A3899	Southeast Regional MSSP	LA, MS, TN	Jan-18				Track 1	Track 1	Basic E
	A3908	MercyOne ACO IV	IA, IL	Jan-18				Track 1	Track 1	Basic B
	A3919	Bridges Health Partners Accountable Care Organization	PA	Jan-18				Track 1+	Track 1+	Track 1+
	A3920	MSHP ACO, LLC	NY	Jan-18				Track 1+		
	A3922	Valley Medical Group-Renton	WA	Jan-18				Track 1	Track 1	Track 1
	A4502	Western Accountable Care Organization, LLC	CO, UT	Jul-19						Basic B
	A4510	Arkansas Rural Health Partnership Clinically Integrated Network, LLC	AR	Jul-19						Basic A
	A4513	CAMC Health Network LLC	WV	Jul-19						Basic A
	A4516	AtlantiCare Health Solutions, Inc.	NJ	Jul-19					Basic E	Basic E
	A4527	Stratum Med ACO	IA, WA, IL, KS, MO, MN	Jul-19						Basic A
	A4529	Fairfield Community Health Partners	OH	Jul-19						Basic A
	A4531	IHealth Accountable Care LLC	TX, NM	Jul-19						Basic A
	A4542	CA NC TN MSSP	LA	Jul-19						Basic B
	A4546	KS MSSP Community Health Center	KS, OK, MO	Jul-19					Basic B	Basic B
	A4547	Alabama Southview 2019-A ACO	AL	Jul-19					Basic E	Basic E
	A4548	NC MSSP Legacy	NC	Jul-19						Basic A
	A4551	SolutionHealth ACO LLC	NH, MA	Jul-19					Basic B	Basic B

				Initial Start			Track by	Year		
2015-2017 ID	2018-2020 ID	Name	State (most recent year)	Date	2015	2016	2017	2018	2019	2020
	A4553	CHS Physician Partners ACO II LLC	NY	Jul-19					Basic A	Basic A
	A4556	Emergent ACO, LLC	TN, NC, VA, NE, SC	Jul-19					Basic A	Basic A
	A4557	NH Value Care ACO, LLC	NH, VT	Jul-19					Basic B	Basic B
	A4558	ACO Clinical Partners, LLC	NC, LA, SC	Jul-19					Basic A	Basic A
	A4559	Beth Israel Deaconess Care Organization	MA, NH	Jul-19					Enhanced	Enhanced
	A4563	Connected Care of Southeastern Massachusetts, Inc.	MA	Jul-19					Basic E	Basic E
	A4565	LHS Health Network LLC	NJ	Jul-19					Basic E	Basic E
	A4566	Care Management of Southeast Missouri, LLC	MO	Jul-19					Basic A	Basic A
	A4568	Heartland Health ACO Inc	IA	Jul-19					Basic B	Basic B
	A4573	Bryan Health Connect ACO, LLC	NE	Jul-19					Basic A	Basic A
	A4575	Integra Community Care Network, LLC.	RI, MA, CT	Jul-19					Enhanced	Enhanced
	A4577	SOMOS ACO	NY, NJ	Jul-19					Basic D	Basic D
	A4582	Southeast Health Statera Network	AL, FL, GA	Jul-19					Basic A	Basic A
	A4585	Texoma Clinical Partners ACO, LLC	TX, OK	Jul-19					Basic A	Basic A
	A4588	McAuley Health Partners ACO, LLC	MI	Jul-19					Enhanced	Enhanced
	A4592	Vytalize Health ACO	NJ, NY, TX, LA, MS, OK, KS, TN	Jul-19					Basic A	Basic A
	A4596	Lafayette General Health ACO, LLC	LA	Jul-19					Basic A	Basic A
	A4597	Achiever Health Care Consultation and Management LLC	CA	Jul-19					Basic C	Basic C
	A4600	Zia ACO	NM	Jul-19					Basic A	Basic A
	A4601	Excelera ACO, Inc.	CA	Jul-19					Basic A	Basic A
	A4604	Caravan Collaborative Pathways	NY, AR, OR, IN, IL, MO, ID, OH, WI, NM, MN, NE, WA	Jul-19					Basic A	Basic A
	A4613	NH-Cares ACO LLC	NH	Jul-19					Basic B	Basic B
	A4614	QCIPN	HI	Jul-19					Basic A	Basic A
	A4617	Mayo Clinic Community ACO, LLC	WI, MN, IA	Jul-19					Basic A	Basic A
	A4618	Virginia Care Partners ACO	VA	Jul-19					Basic A	Basic A
	A4620	Health Plus Network	LA, TX	Jul-19					Basic A	Basic A
	A4626	West Michigan Accountable Care Organization, LLC	MI	Jul-19					Basic A	Basic A
	A4627	Eminence Health Care, LLC	FL	Jul-19					Basic C	Basic C
	A4629	TRINITY HEALTH OF NEW ENGLAND ACO LLC	CT, MA	Jul-19					Enhanced	Enhanced

				Initial Start			Track by	Year		
2015-2017 ID	2018-2020 ID	Name	State (most recent year)	Date	2015	2016	2017	2018	2019	2020
	A4630	Optimum Independent Practice Association, LLC	NY, PA	Jul-19					Basic A	Basic A
	A4638	CHI Saint Joseph Health Partners	KY	Jul-19					Enhanced	Enhanced
	A4641	Mass General Brigham ACO, LLC	MA, NH	Jul-19					Enhanced	Enhanced
	A4649	Mercycare Accountable Care Organization, LLC	IA	Jul-19					Basic E	Basic E
	A4650	Mission Health Coordinated Care	NJ	Jul-19					Basic E	Basic E
	A4651	CareConnectMD ACO, Inc.	NC, IN, GA, TX, MO, CA, KS, MA, CO, OH, SC, NV	Jul-19					Basic A	Basic A
	A4652	AdvantagePoint Health Alliance - Great Lakes, LLC	MI	Jul-19					Basic A	Basic A
	A4654	AdvantagePoint Health Alliance - Blue Ridge, LLC	VA, NC	Jul-19					Basic A	Basic A
	A4657	AdvantagePoint Health Alliance - Laurel Highlands, LLC	PA	Jul-19					Basic A	Basic A
	A4659	Care Better ACO, L.L.C.	NJ	Jul-19					Basic B	Basic B
	A4664	HC Health, LLC	TX	Jul-19					Basic A	Basic A
	A4665	SBMACO, LLC	AR, MO	Jul-19					Basic A	Basic A
	A4671	PA MSSP IMG + PMSI	PA	Jul-19					Basic E	Basic E
	A4678	UT Health San Antonio Regional Physician Network	TX	Jul-19					Basic A	Basic A
	A4681	Florence Network LLC	CA	Jul-19					Basic B	Basic B
	A4690	MercyOne ACO V	IA, NE, SD	Jul-19					Basic E	Basic E
	A4692	Avera Prairie View ACO	SD, IA, NE, MN	Jul-19					Enhanced	Enhanced
	A4701	Freedom Healthcare Alliance, LLC	SC	Jul-19					Basic E	Basic E
	A4707	Essential Health Partners ACO, LLC	IL	Jul-19					Enhanced	Enhanced
	A4709	CALIFORNIA CLINICAL PARTNERS ACO, LLC	CA	Jul-19					Enhanced	Enhanced
	A4710	Accountable Care Coalition of Southeast Partners, LLC	TX	Jul-19					Basic B	Basic B
	A4711	Crozer ACO	PA, DE	Jul-19					Basic E	Basic E
	A4723	Community Care of Brooklyn IPA, Inc.	NY	Jul-19					Basic A	Basic A
	A4728	Network ACO	CA, TN, NV	Jul-19					Enhanced	
	A4733	UHA ACO LLC	CA	Jul-19					Basic A	Basic E
	A4737	GA MSSP	GA, SC	Jan-20						Basic E
	A4742	NC MSSP 2020	NC	Jan-20						Basic E
	A4744	MS MSSP Community Health Center	MS	Jan-20						Basic E
	A4749	ACMG Health Systems, Inc.	SC, FL, GA, PA	Jan-20						Basic B

				Initial Start			Track by Year 6 2017 2018 2019			
2015-2017 ID	2018-2020 ID	Name	State (most recent year)	Date	2015	2016	2017	2018	2019	2020
	A4752	AL MSSP Jupiter	AL	Jan-20						Basic A
	A4754	Cumberland ACO, LLC	TN	Jan-20						Basic A
	A4756	TX AZ AR CO UT MSSP	NJ	Jan-20						Basic A
	A4757	AR MSSP Community Health Center	AR	Jan-20						Basic B
	A4764	Five Star ACO, LLC	SC, FL	Jan-20						Basic A
	A4765	LTC Providers ACO, Inc.	TX	Jan-20						Basic B
	A4768	Banner Network Colorado, LLC	CO	Jan-20						Basic E
	A4771	Emory Healthcare Network Advantage	GA	Jan-20						Basic A
	A4774	Pathways ACO	FL	Jan-20						Basic A
	A4775	CA MSSP Legacy	CA	Jan-20						Basic A
	A4776	WV MSSP 2020	WV, VA, OH	Jan-20						Basic B
	A4777	CA MSSP 2020	CA	Jan-20						Basic A
	A4778	Healthier Communities ACO, LLC	NY, PA, NJ	Jan-20						Basic A
	A4779	Suburban Health Organization ACO	IN	Jan-20						Basic B
	A4794	Advanced Doctors ACO, LLC	FL	Jan-20						Basic A
	A4795	Bluestone ACO	MN, FL, WI	Jan-20						Basic B
	A4796	Piedmont HealthCare Alliance, LLC	NC	Jan-20						Basic B
	A4799	Genesis Accountable Care Organization, LLC.	IA, IL	Jan-20						Enhanced
	A4803	WellStar Clinical Partners Medicare ACO, LLC	GA	Jan-20						Basic B
	A4806	DVACO-3 LLC	PA, NJ	Jan-20						Basic A
	A4807	360 ACO	CA	Jan-20						Basic A
	A4809	Shore Quality Partners ACO, LLC	NJ	Jan-20						Basic C
	A4814	Northwest Community HealthCare PHO, LLC	IL	Jan-20						Basic B
	A4818	DuPage Medical Group ACO, LLC	IL	Jan-20						Basic E
	A4824	Dignity Health Care Network LLC	CA, NV	Jan-20						Basic A
	A4825	Froedtert & The Medical College of Wisconsin ACO, LLC	WI	Jan-20						Basic C
	A4830	Stony Brook ACO LLC	NY	Jan-20						Basic A
	A4832	SSM IL ACO, LLC	IL	Jan-20						Basic C
	A4839	EXCEL HEALTH ACO LLC	TX, LA	Jan-20						Basic A

				Initial Start			Track by Y	'ear		
2015-2017 ID	2018-2020 ID	Name	State (most recent year)	Date	2015	2016	2017	2018	2019	2020
	A4842	Midwest MSSP	KS, OK, MO	Jan-20						Basic B
	A4846	Premier ACO	TX	Jan-20						Enhanced
	A4856	MD MSSP	PA, OH	Jan-20						Basic E
	A4862	NJPACO R, LLC	NJ	Jan-20						Enhanced
	A4868	Sentara Accountable Care Organization, LLC	VA, NC	Jan-20						Basic A
	A4873	Accountable Care Coalition of Northeast Partners, LLC	MD, VA, DC	Jan-20						Basic B
	A4876	Taconic ACO	NY, CT	Jan-20						Basic A
	A4884	Empire State Health Partners LLC	NY	Jan-20						Basic B
	A4885	WellMed Tampa/Orlando Medicare ACO, LLC	FL	Jan-20						Basic A
	A4888	WellMed DFW Medicare ACO, LLC	TX	Jan-20						Basic A
	A4889	WellMed Texas Medicare ACO, LLC	TX	Jan-20						Basic E
	A4893	Edward-Elmhurst Accountable Care, LLC	IL	Jan-20						Basic B
	A4894	AL MSSP Legacy	AL	Jan-20						Basic B
	A4895	WellMed Greater Texas Medicare ACO, LLC	TX	Jan-20						Basic E
	A4901	TUALITY HEALTH PLAN SERVICES	OR, WA	Jan-20						Basic A
	A4911	America's ACO, LLC	FL, IL, CA	Jan-20						Basic A
	A4922	Circle Health Alliance, LLC	MA, NH	Jan-20						Enhanced
	A4923	Accountable Care Organization of the North Country, LLC	NY	Jan-20						Basic B
	A4924	Peninsula Regional Clinically Integrated Network, LLC	MD, DE, VA	Jan-20						Basic B
	A4928	Eastern Idaho Care Partners ACO LLC	ID, WY	Jan-20						Basic A

Appendix B – 2020 Data

2015-2017 ID	2018-2020 ID	Name	Initial Start Date	Beneficiaries	Providers	Quality Score	Average Risk Score	Benchmark	Savings
**ACOs that left I	MSSP before 2020 show	v blank values							
A67373	A1001	Palm Beach Accountable Care Organization	Jul-12	80,864	1,588	1.00	1.139	12,098	7.6%
A38665	A1002	CCACO	Apr-12						
A76261	A1006	Hackensack Alliance ACO	Apr-12	33,798	1,485	0.98	0.999	11,725	-0.5%
A39692		Primary Partners, LLC	Apr-12						
A38596	A1021	NH Accountable Care Partners	Jul-12						
A60892	A1023	Arizona Connected Care, LLC	Apr-12	10,146	535	0.97	0.932	8,924	-2.0%
A58483	A1026	Atlantic ACO	Apr-12	37,348	1,361	0.97	1.018	10,870	2.4%
A61599	A1027	Florida Physicians Trust, LLC	Apr-12	13,205	208	0.98	1.216	13,185	4.0%
A46707	A1032	Premier ACO Physicians Network, LLC	Apr-12	6,730	399	0.97	1.090	14,773	6.9%
A28708	A1033	Advocate Physician Partners Accountable Care, Inc.	Jul-12	113,033	6,492	0.97	1.031	11,011	6.4%
A04423		Catholic Medical Partners-Accountable Care IPA, Inc.	Apr-12						
A85439	A1037	RGV ACO Health Providers, LLC	Apr-12	10,354	114	0.99	1.225	12,252	10.3%
A15929	A1041	West Florida ACO, LLC	Apr-12	17,553	258	0.97	1.226	12,134	9.8%
A64206		Crystal Run Healthcare ACO, LLC	Apr-12						
A09903		Jackson Purchase Medical Associates, PSC	Apr-12						
A86333		Accountable Healthcare Alliance, PC	Jul-12						
A76034	A1051	Coastal Carolina Quality Care, Inc.	Apr-12	11,427	149	0.99	1.207	10,308	9.3%
A05657	A1052	Quality Independent Physicians, LLC	Jul-12	6,885	70	0.99	1.008	9,738	3.7%
A67604		AppleCare Medical ACO, LLC	Apr-12						
A53334	A1058	Physicians Healthcare Collaborative, LLC	Jan-13	12,305	266	0.98	0.951	9,117	7.9%
A51279	A1059	Optimus Healthcare Partners, LLC	Apr-12	14,563	262	0.97	0.987	10,944	7.1%
A34178	A1061	Ascension Care Management Health Partners Tennessee	Jul-12	34,019	1,811	0.99	0.975	9,839	3.0%
A24802	A1063	Summa Accountable Care Organization	Jul-12	18,447	952	0.97	0.991	9,437	6.9%
A01714	A1066	Essentia Health	Jul-12	26,942	3,135	0.99	1.042	11,163	4.9%
A33196	A1070	Allcare Options, LLC	Jul-12	10,347	419	0.97	0.976	19,098	29.8%
A05273	A1071	Accountable Care Coalition of Texas, Inc.	Apr-12						

2015-2017 ID	2018-2020 ID	Name	Initial Start Date	Beneficiaries	Providers	Quality Score	Average Risk Score	Benchmark	Savings
**ACOs that left N	MSSP before 2020 show	blank values							
A65596	A1072	Integrated Care Alliance, LLC	Jul-12						
A27119		Accountable Care Coalition of Northwest Florida, LLC	Jul-12						
A99401	A1079	Accountable Care Organization of the North Country, LLC	Apr-12						
A92107	A1080	Central Maine ACO	Jul-12	8,313	1,317	0.97	0.945	10,272	2.4%
A18256	A1083	Accountable Care Coalition of Southeast Wisconsin, LLC	Apr-12	8,904	336	0.97	1.037	12,278	1.0%
A70756	A1084	Accountable Care Coalition of Coastal Georgia, LLC	Apr-12						
A51059		Physicians Collaborative Trust of the Mississippi Gulf Coast, LLC	Apr-12						
A20167		North Country ACO	Apr-12						
A55129	A1095	Beaumont ACO	Jul-12	25,365	801	0.97	1.037	10,356	4.6%
A30913		Accountable Care Partners, LLC	Jul-12						
A09897	A1100	Accountable Care Coalition of The Tri-Counties, LLC	Jul-12						
A67345	A1109	WellStar Clinical Partners Medicare ACO, LLC	Jul-12						
A88776		MARYLAND ACCOUNTABLE CARE ORGANIZATION OF WESTERN MD LLC	C Jul-12						
A47438		MARYLAND ACCOUNTABLE CARE ORGANIZATION OF EASTERN SHORE LLC	Jul-12						
A64629	A1131	Florida Medical Clinic ACO, LLC	Jul-12	15,606	480	0.98	1.135	10,745	0.1%
A82596		Accountable Care Coalition of Mount Kisco, LLC	Apr-12						
A16226		St. Thomas Medical Group PLLC	Jul-12						
A38110		Medical Practitioners For Affordable Care, LLC	Jul-12						
A61297		Harbor Medical Associates, PC	Jul-12						
A44053	A1153	Texoma ACO, LLC	Jul-12						
A87823	A1161	CHS Physician Partners ACO, LLC	Jul-12	31,633	906	0.98	1.124	13,953	2.7%
A89093		Mosaic Life Care	Jul-12						
A97325		John Muir Health Medicare ACO	Jul-12						
A65526	A1175	Memorial Hermann Accountable Care Organization	Jul-12	43,213	1,342	0.97	1.020	11,703	6.0%
A40874	A1180	Chautauqua Region Associated Medical Partners, LLC	Jul-12						
A34413		Triad HealthCare Network	Jul-12						
A01334		AtlantiCare Health Solutions, Inc.	Jan-13						

2015-2017 ID	2018-2020 ID	Name	Initial Start Date	Beneficiaries	Providers	Quality Score	Average Risk Score	Benchmark	Savings
**ACOs that left	MSSP before 2020 show	w blank values							
A52780	A1196	Methodist Alliance for Patients and Physicians	Jul-12	12,801	957	0.98	0.965	11,283	5.8%
A15852		Genesis Accountable Care Organization, LLC	Jul-12						
A91882		Revere Health	Jul-12						
A05872	A1199	WESTMED Medical Group	Jul-12	14,673	450	0.97	0.958	10,989	4.9%
A46043	A1202	Circle Health Alliance, LLC	Jul-12						
A10273	A1204	BJC HealthCare ACO, LLC	Jul-12	36,787	1,693	0.99	1.107	10,326	3.4%
A64218		MPS ACO Physicians, LLC	Jul-12						
A70411		Torrance Memorial Integrated Physicians, LLC	Jul-12						
A12621	A1211	CHS ACO	Jul-12						
A91115	A1214	John C. Lincoln Accountable Care Organization, LLC	Jul-12						
A03202	A2266	Augusta Care Partners, LLC	Jan-14	8,581	462	0.98	1.046	9,628	6.2%
A58588	A1215	Mercy Health Select, LLC	Jul-12	67,576	3,471	1.00	1.081	10,749	5.4%
A46075	A1216	Southern Kentucky Health Care Alliance	Jul-12	18,584	309	0.98	1.035	10,195	8.2%
A52797	A1218	Mount Sinai Care, LLC	Jul-12						
A66733	A1220	ProHEALTH Accountable Care Medical Group, PLLC	Jul-12	30,400	930	0.97	0.972	11,349	0.2%
A82170		Deaconess Care Integration, LLC	Jul-12						
A69375		North Coast Medical ACO, Inc.	Jul-12						
A98813	A1225	Cumberland Center for Healthcare Innovation	Jul-12	13,575	176	0.98	1.026	10,576	11.8%
A43014		Indiana University Health ACO, Inc.	Jul-12						
A42388		Mercy ACO	Jul-12						
A05913		FPG Healthcare, LLC	Jul-12						
A10213		Mercy-CR/UI Health Care Accountable Care Organization	Jul-12						
A40070		ProHealth Solutions, LLC	Jul-12						
A26898		Accountable Care Options, LLC	Jul-12						
A79251	A1241	AnewCare Collaborative, LLC	Jul-12	19,268	1,836	0.97	1.065	9,587	1.0%
A62480	A1242	Baptist Integrated Physician Partners	Jul-12	31,961	1,258	0.98	1.037	10,983	5.9%
A71891		ProMedica Physician Group, Inc.	Jul-12						

48

October 2021

2015-2017 ID	2018-2020 ID	Name	Initial Start Date	Beneficiaries	Providers	Quality Score	Average Risk Score	Benchmark	Savings
**ACOs that left M	ISSP before 2020 show	blank values							
A71489	A1247	RWJBH Accountable Care, LLC	Jul-12	34,089	1,695	0.97	1.001	11,206	4.4%
A78144	A1251	Coastal Medical, Inc.	Jul-12	10,015	154	0.98	1.021	9,866	4.4%
A64316	A1252	The Polyclinic	Jul-12	8,476	539	1.00	0.978	9,359	12.8%
A95753	A1257	Independent Physicians' ACO of Chicago LLC	Jan-13						
A09762	A1262	University Hospitals Coordinated Care Organization	Jul-12	47,084	1,135	1.00	0.945	8,769	5.5%
A31344	A1263	Greater Baltimore Health Alliance	Jul-12						
A10764		Total Accountable Care Organization, LLC	Jan-13						
A59256	A1274	Maine Community Accountable Care Organization, LLC	Jul-12						
A13682	A1277	Accountable Care Coalition of Syracuse, LLC	Jul-12						
A05247		Essential Care Partners, LLC	Jul-12						
A14573	A1290	MaineHealth Accountable Care Organization	Jul-12	47,480	5,058	0.97	0.979	10,559	2.2%
A67273		UnityPoint Health Partners	Jul-12						
A55185	A1297	POM ACO	Jan-13	41,756	4,068	0.97	1.063	10,705	1.5%
A75525		Accountable Care Coalition of Western Georgia, LLC	Jan-13						
A33458	A1307	Medicare Value Partners	Jan-13						
A51314		Healthcare Provider ACO, Inc.	Jul-12						
A07663		Aurora Accountable Care Organization LLC	Jul-12						
A88215		Golden Life Accountable Care Organization (ACO)	Jul-12						
A12881		Accountable Care Organization of New England, LLC	Jan-13						
A04598		Accountable Care Coalition of Maryland, LLC.	Jul-12						
A21965	A1392	Asian American Accountable Care Organization, LLC	Jul-12	8,573	393	0.97	0.851	11,210	19.5%
A03682	A1393	Physicians ACO	Jul-12						
A45848		ApolloMed Accountable Care Organization Inc.	Jul-12						
A74604	A1401	TP-ACO L.L.C.	Jul-12	11,631	257	0.98	0.949	9,315	10.3%
A97609	A1403	AHN Accountable Care Organization, LLC	Jul-12	22,567	312	0.99	1.178	10,246	5.0%
A81218		Reliance Health Network	Jul-12						
A00755	A1409	Balance ACO	Jul-12						

2015-2017 ID	2018-2020 ID	Name	Initial Start Date	Beneficiaries	Providers	Quality Score	Average Risk Score	Benchmark	Savings
**ACOs that left N	MSSP before 2020 show	blank values							
A23779		SEMAC	Jul-12						
A83851		Meridian Health Systems ACO Corporation	Jul-12						
A60499	A1418	Arizona Care Network	Jan-13						
A36859		Baroma Healthcare International, LLC	Jan-13						
A85560		Yavapai Accountable Care, LLC	Jan-13						
A30070	A1444	Colorado Accountable Care, LLC	Jan-13						
A73700		Doctors Connected	Jan-13						
A94529		Physicians Collaborative Trust ACO LLC	Jan-13						
A32235	A1459	Alegent Health Partners, LLC	Jan-13	18,658	1,211	0.97	1.003	9,882	7.5%
A83794		Pioneer Valley Accountable Care, LLC	Jan-13						
A19579		Primary Care Alliance	Jan-13						
A00843		St. Luke's Clinic Coordinated Care, Ltd.	Jan-13						
A45761		UCLA Faculty Practice Group	Jan-13						
A80267	A1473	Marshfield Clinic, Inc.	Jan-13						
A01645	A1478	Community Health Network	Jan-13						
A66698		Primary Partners	Jan-13						
A69939	A1484	Meridian Accountable Care Organization, LLC	Jan-13	31,963	1,078	0.97	1.046	12,264	-1.2%
A99470		Accountable Care Coalition of DeKalb, LLC.	Jan-13						
A05967		Accountable Care Coalition of South Georgia, LLC.	Jan-13						
A71510	A1488	Northwest Ohio ACO, LLC	Jan-13	12,087	413	0.98	1.041	9,926	2.3%
A21778	A1490	Lahey Clinical Performance ACO	Jan-13	44,182	2,066	0.97	1.004	11,191	3.9%
A95164		Mercy ACO, LLC	Jan-13						
A73727	A1494	Indiana Lakes ACO	Jan-13	6,565	314	0.97	0.936	8,806	1.1%
A83092	A1498	Saint Francis HealthCare Partners ACO Inc.	Jan-13						
A32930		OneCare Vermont Accountable Care Organization, LLC	Jan-13						
A96588	A1501	AMITA Health Accountable Care Organization, LLC	Jan-13	52,322	1,548	0.98	1.027	11,199	4.3%
A34796		Maryland Collaborative Care, LLC.	Jan-13						

2015-2017 ID	2018-2020 ID	Name	Initial Start Date	Beneficiaries	Providers	Quality Score	Average Risk Score	Benchmark	Savings
**ACOs that left N	MSSP before 2020 show	blank values							
A28700		Virginia Collaborative Care, LLC.	Jan-13						
A42036		Cedars-Sinai Medical Care Foundation	Jan-13						
A69364		VirtuaCare	Jan-13						
A02541	A1515	Commonwealth Primary Care ACO	Jan-13	9,132	147	0.99	0.935	9,652	1.8%
A12533	A1522	Southcoast Accountable Care Organization, LLC	Jan-13	22,164	867	0.98	1.101	12,215	5.5%
A45364		APCN-ACO, A MEDICAL PROFESSIONAL CORPORATION	Jan-13						
A38167		North Jersey ACO, LLC	Jan-13						
A73340	A1535	Ochsner Accountable Care Network, LLC	Jan-13	31,239	3,299	0.98	1.109	11,129	9.0%
A81035	A1536	Christie Clinic Physician Services, LLC	Jan-13						
A94621	A1539	Orlando Health Collaborative Care	Jan-13	16,434	1,457	0.97	1.006	9,823	0.8%
A70850	A1540	ACO Health Partners, LLC	Jan-13	3,832	311	0.97	1.189	17,071	9.9%
A43744		Central Jersey ACO LLC	Jan-13						
A91256	A1544	SERPA-ACO	Jan-13						
A72294	A1545	Accountable Care Coalition of North Texas, LLC.	Jan-13						
A54859	A1552	Keystone ACO	Jan-13	74,887	4,963	0.97	1.074	10,459	5.0%
A30316		NATURE COAST ACO LLC	Jan-13						
A84785	A1557	MCM ACCOUNTABLE CARE ORGANIZATION, LLC	Jan-13	5,990	119	0.97	1.369	13,957	11.7%
A82661	A1562	Meritage ACO, LLC	Jan-13						
A13613		Advocare Well Network	Jan-13						
A76577		UW Health ACO, Inc.	Jan-13						
A66307		Copeland - Beajow Medical Institute, Chtd DBA Internal Medicine Associates	Jan-13						
A97296		Physicians Accountable Care Organization, LLC	Jan-13						
A39327		Accountable Care Coalition of Central Georgia, LLC.	Jan-13						
A86799	A1596	Accountable Care Coalition of Georgia, LLC.	Jan-13	6,995	337	0.97	0.813	9,932	4.4%
A48354	A1617	Northern Ohio Medical Specialists, LLC	Jan-13	9,178	219	1.00	1.015	9,835	5.9%
A10419	A1622	Morehouse Choice ACO-ES	Jan-13	13,167	784	0.97	0.865	10,744	7.7%
A09602		Lower Shore ACO, LLC	Jan-13						

2015-2017 ID	2018-2020 ID	Name	Initial Start Date	Beneficiaries	Providers	Quality Score	Average Risk Score	Benchmark	Savings
**ACOs that left N	MSSP before 2020 show	blank values							
A25914	A1628	Integral Healthcare, LLC	Jan-13	7,910	289	0.98	1.237	10,850	1.6%
A02472	A1637	American Health Network of Ohio PC	Jan-13	4,665	61	0.99	1.081	10,173	9.6%
A07870	A1638	Millennium Accountable Care Organization, LLC	Jan-13	66,651	702	0.98	1.249	11,468	7.4%
A43641		National ACO	Jan-13						
A51491	A1652	Billings Clinic	Jan-13	11,576	720	0.98	1.046	10,368	1.9%
A05696		KCMPA-ACO, LLC	Jan-13						
A54437	A1669	Integrated ACO LLC	Jan-13						
A00934	A1675	HHC ACO Inc	Jan-13	9,268	5,899	0.97	0.859	12,471	14.1%
A22020		Good Help ACO	Jan-13						
A78337	A1694	Rainier Health Network	Jan-13	38,372	2,010	0.97	1.005	9,926	5.5%
A42284	A1702	American Health Alliance, LLC	Jan-13	9,048	77	0.99	1.331	11,918	9.1%
A87771		Indiana Care Organization LLC	Jan-13						
A22066	A1706	Qualuable Medical Professionals, LLC	Jan-13						
A85241		Caribbean Accountable Care, LLC	Jan-13						
A62243		Accountable Care Coalition of Greater Augusta & Statesboro, LLC.	Jan-13						
A92374	A1717	Union Health ACO	Jan-13						
A34443	A1722	Central Florida Physicians Trust	Jan-13	10,799	181	0.99	1.190	12,127	4.1%
A11103	A1736	Amarillo Legacy Medical ACO	Jan-13	10,588	150	0.98	0.944	9,766	2.4%
A67733	A1737	The Premier HealthCare Network LLC	Jan-13	3,418	124	0.97	0.930	11,821	3.5%
A19446	A1744	Akira Health, Inc.	Jan-13						
A64801	A1749	HARTFORD HEALTHCARE ACCOUNTABLE CARE ORGANIZATION, INC.	Jan-13	23,615	2,052	0.97	1.036	12,780	1.7%
A59962		Winchester Community ACO	Jan-13						
A76576	A1761	Paradigm ACO, LLC	Jan-13	7,688	109	0.99	1.431	11,257	7.3%
A94912	A1769	Rio Grande Valley Health Alliance, LLC	Jan-13	4,155	61	1.00	1.231	13,183	3.9%
A92852		ACCOUNTABLE CARE CLINICAL SERVICES, PC	Jan-13						
A64742	A1784	Southern Maryland Integrated Care, LLC	Jan-13						
A18259		KentuckyOne Health Partners, LLC	Jan-13						

2015-2017 ID	2018-2020 ID	Name	Initial Start Date	Beneficiaries	Providers	Quality Score	Average Risk Score	Benchmark	Savings
**ACOs that left	MSSP before 2020 show	v blank values							
A17182	A1821	AAMC Collaborative Care Network, LLC	Jan-13						
A31015		Northern Maryland Collaborative Care LLC	Jan-13						
A54790		Owensboro ACO	Jan-13						
A65320	A2000	ProHealth Physicians ACO, LLC	Jan-13	19,093	481	0.97	1.035	10,768	7.4%
A68749		Physician Alliance of Kansas, Inc.	Jan-14						
A16779	A2011	Sunshine ACO LLC	Jan-14						
A41997	A2013	ACO Providers	Jan-14						
A50496	A2016	Redwood Community Care Organization, LLC	Jan-14						
A80939		Primary Comprehensive Care ACO LLC	Jan-14						
A55446	A2018	NJ Physicians ACO LLC	Jan-14						
A66745	A2019	Lancaster General Health Community Care Collaborative, LLC	Jan-14	23,617	1,382	0.98	1.045	9,719	2.6%
A07425	A2021	Covenant ACO, Inc.	Jan-14	15,207	698	0.97	1.065	11,976	2.9%
A74161	A2024	Delaware Valley ACO	Jan-14	75,883	2,551	0.97	0.982	10,363	0.6%
A29052	A2029	Innovation Care Partners MSSP	Jan-14	50,290	2,802	0.98	0.946	9,815	3.0%
A50010		PHYSICIAN FIRST ACO	Jan-14						
A63217		Care Coordination Services, LLC	Jan-14						
A45396	A2032	North Collaborative Care	Jan-14	18,229	1,192	0.97	0.977	9,713	1.7%
A28160	A2033	ACMG	Jan-14	8,600	216	0.97	1.162	12,245	8.2%
A65270	A2035	Midwest Health Coalition ACO	Jan-14	11,767	210	0.98	0.912	9,214	2.8%
A78634		Carolinas ACO, LLC	Jan-14						
A90093	A2057	Privia Quality Network, LLC	Jan-14	70,483	1,875	0.97	0.951	8,950	9.4%
A19855	A2058	Northern Michigan Health Network	Jan-14						
A69078		NEPA ACO Company, LLC	Jan-14						
A54247		Allied Physicians ACO, LLC	Jan-14						
A07527	A2067	Premier Patient Healthcare, LLC	Jan-14	11,020	92	0.97	0.935	9,795	8.4%
A80995	A2070	Renown Accountable Care, LLC	Jan-14	19,144	1,478	0.99	1.010	11,076	3.7%
A78902	A2074	Orange Accountable Care of South Florida, LLC	Jan-14						

2015-2017 ID	2018-2020 ID	Name	Initial Start Date	Beneficiaries	Providers	Quality Score	Average Risk Score	Benchmark	Savings
**ACOs that left N	MSSP before 2020 show	blank values							
A11600		Accountable Care Coalition of Greater Houston, LLC.	Jan-14						
A97104	A2083	First Coast Health Alliance, LLC	Jan-14	8,999	235	0.97	1.065	11,848	5.3%
A46189	A2084	Genuine Health ACO LLC	Jan-14	12,606	289	0.97	1.208	13,709	6.9%
A60540	A2085	Physician Direct Accountable Care Organization LLC	Jan-14						
A63462		River Health ACO,LLC	Jan-14						
A79092	A2087	ACONA	Jan-14						
A52095	A2097	Mercy Health Corporation	Jan-14	17,804	1,971	1.00	0.978	9,870	9.2%
A55910	A2098	The Accountable Care Organization, Ltd.	Jan-14	57,930	1,211	0.97	1.009	9,990	3.8%
A29818	A2100	FamilyHealth ACO, LLC	Jan-14	11,910	926	0.97	0.880	12,461	10.6%
A81860	A2105	Allegiance ACO	Jan-14						
A74238	A2107	Primary PartnerCare ACO Independent Practice Association, Inc.	Jan-14	12,794	115	1.00	1.057	12,509	7.9%
A13467		Premier Choice ACO, Inc.	Jan-14						
A35862		National Rural ACO	Jan-14						
A69881		New York State Elite (NYSE) Accountable Care Organization (ACO) Inc	Jan-14						
A53129		Huntington Care Network ACO, LLC	Jan-14						
A39818	A2120	Live Oak Care	Jan-14	18,639	405	0.98	1.001	10,640	1.7%
A60310		THP-Meritus ACO, LLC	Jan-14						
A13131		Premier Care Network LLC	Jan-14						
A29332		Physician Collaborative of Kansas City LLC	Jan-14						
A26254	A2129	Central US ACO, LLC	Jan-14	5,524	219	0.98	1.207	13,827	-2.6%
A80460		Foothill Accountable Care Medical Group, Inc.	Jan-14						
A39151	A2141	MD Value Care	Jan-14	15,398	100	0.99	0.895	8,728	2.9%
A12732	A2142	Buena Vida y Salud LLC	Jan-14	5,086	116	0.97	1.034	12,956	1.3%
A82427		Delmarva Health Network	Jan-14						
A02094	A2147	Health Choice Care, LLC	Jan-14	12,708	758	0.97	0.839	11,475	7.9%
A89091	A2148	Georgia Physicians for Accountable Care, LLC	Jan-14	27,962	471	0.99	0.982	10,014	2.5%
A02865	A2154	MetroHealth Care Partners	Jan-14	8,886	1,548	0.97	1.054	9,947	10.7%

2015-2017 ID	2018-2020 ID	Name	Initial Start Date	Beneficiaries	Providers	Quality Score	Average Risk Score	Benchmark	Savings
**ACOs that left !	MSSP before 2020 show	blank values							
A33172		LHS Health Network, LLC	Jan-14						
A34484		Select Health Network ACO, LLC	Jan-14						
A58599		MBA ACO	Jan-14						
A07886		RRHS ACO, Inc.	Jan-14						
A10440	A2164	Arkansas Health Network	Jan-14	30,047	816	0.98	0.931	9,179	5.3%
A17931		Emerald Physicians	Jan-14		-				
A80878	A2171	Tidewater Accountable Care Organization, LLC	Jan-14	22,655	304	0.97	0.982	9,184	6.5%
A07386	A2187	CaroMont ACO	Jan-14	8,680	463	0.99	1.047	10,031	7.4%
A36039	A2189	Loudoun Medical Group ACO LLC	Jan-14	10,667	276	0.97	0.855	8,653	2.9%
A27492	A2193	Adirondacks ACO, LLC	Jan-14	23,952	1,552	0.97	0.954	10,183	3.3%
A76825	A2198	Reliance ACO LLC	Jan-14	9,367	192	0.97	1.175	12,046	4.4%
A40650	A2202	Oklahoma Health Initiatives	Jan-14	7,709	1,005	0.97	0.994	10,899	5.8%
A22925	A2205	St Vincents Accountable Care Organization LLC	Jan-14	13,580	566	0.99	1.071	11,597	6.2%
A47465	A2207	CHA ACO, LLC	Jan-14	12,317	918	0.97	0.935	9,069	5.9%
A01307	A2210	Antelope Valley ACO	Jan-14						
A29971	A2217	Rocky Mountain Accountable Health Network, Inc	Jan-14	8,900	379	0.98	0.924	9,664	3.3%
A37594		WakeMed Key Community Care, LLC	Jan-14						
A25380		Accountable Care Alliance of Ventura, LLC	Jan-14						
A81718	A2227	Health Point ACO, LLC	Jan-14	8,176	77	0.98	1.116	11,116	9.5%
A40225	A2246	PMC ACO	Jan-14	5,539	160	0.97	1.137	11,681	5.4%
A07004	A2247	St Joseph Health Partners ACO	Jan-14	7,626	358	0.97	0.969	11,592	4.9%
A17106		Arkansas Accountable Care, LLC	Jan-14						
A15030	A2251	Silver State ACO LLC	Jan-14	52,296	1,382	0.99	0.943	10,247	8.4%
A73981	A2252	Physician Health Partners, LLC	Jan-14						
A90742		Kansas Primary Care Alliance, LLC	Jan-14						
A81453		Well Virginia	Jan-14						
A87886		Integrity Health Innovations, LLC	Jan-14						

2015-2017 ID	2018-2020 ID	Name	Initial Start Date	Beneficiaries	Providers	Quality Score	Average Risk Score	Benchmark	Savings
**ACOs that left I	MSSP before 2020 show	blank values							
A38185		Mid-Atlantic Primary Care ACO	Jan-14						
A74976	A2543	North Central Arizona Accountable Care, LLC	Jan-15	15,211	560	0.97	0.926	9,474	6.0%
A39529	A2272	SSM ACO, LLC	Jan-14	19,141	1,155	0.97	1.173	10,655	2.9%
A79168	A2278	Johns Hopkins Medicine Alliance for Patients, LLC	Jan-14						
A02128	A2284	GGC ACO, LLC	Jan-14	6,253	64	0.99	1.160	10,748	8.2%
A49262	A2286	Broward Guardian, LLC	Jan-14	8,278	753	0.97	1.164	13,634	7.5%
A36517	A2287	Via Christi Health Alliance in Accountable Care, Inc.	Jan-14						
A46995		UT Southwestern Accountable Care Network	Jan-14						
A39975	A2299	Gulf Coast Health Partners	Jan-14	23,982	819	0.97	0.980	9,856	2.4%
A23908	A2302	Illinois Health Partners ACO, LLC	Jan-14						
A72235	A2308	Bayview Physicians Group	Jan-14	21,413	431	0.97	0.934	8,748	1.1%
A07620	A2309	Seton Accountable Care Organization, Inc.	Jan-14	23,810	591	0.97	0.826	8,864	8.8%
A06665	A2311	JFK Health ACO	Jan-14	13,383	399	0.97	1.048	11,764	4.0%
A68137		Community Health Accountable Care, LLC	Jan-14						
A74254	A2321	UPSA ACO LLC	Jan-14						
A82420	A2336	USMD Physician Services	Jan-14						
A60743	A2337	Ingalls Care Network, LLC	Jan-14	6,031	126	0.97	1.021	11,733	6.6%
A17898	A2342	Health Connect Partners, LLC	Jan-14	115,202	6,743	0.97	0.985	10,552	5.7%
A86442		SW Provider Partners LLC	Jan-14						
A92615		BAROMA Healthcare Holdings	Jan-14						
A70064	A2361	Partners In Care ACO, Inc.	Jan-14						
A02854	A2366	Akira Health of Fresno Inc.	Jan-14	5,508	72	0.99	1.087	15,225	3.8%
A08611	A2369	South Bend Clinic Accountable Care	Jan-14						
A09282		Baroma Healthcare, LLC	Jan-14						
A23786	A2391	Clinical Partners of Colorado Springs, LLC	Jan-14						
A38301	A2392	Physicians Accountable Care of Utah	Jan-14	10,066	359	1.00	0.899	8,479	2.2%
A71307		HCP ACO California, LLC	Jan-14						

2015-2017 ID	2018-2020 ID	Name	Initial Start Date	Beneficiaries	Providers	Quality Score	Average Risk Score	Benchmark	Savings
**ACOs that left N	MSSP before 2020 show	blank values							
A23727	A2419	Duke Connected Care, LLC	Jan-14	49,301	4,713	0.97	1.053	10,303	4.6%
A43717	A2424	Louisiana Physicians 2014 ACO	Jan-14	7,344	282	0.97	1.082	10,550	12.0%
A18812	A2437	RWJ Partners LLC	Jan-14						
A91435		Cleveland Quality Healthnet	Jan-14						
A08181	A2448	Accountable Care Coalition of Mississippi, LLC.	Jan-14						
A24804	A2452	Alliance for Integrated Care of New York, LLC	Jan-14	6,513	165	0.97	0.790	10,878	6.1%
A67365		Accountable Care Coalition of Maryland Primary Care, LLC.	Jan-14						
A46666		Genesis Accountable Physician Network, LLC	Jan-14						
A49168	A2490	CMG ACO, LLC	Jan-15	12,723	379	0.97	1.010	12,061	8.1%
A91307	A2492	Frederick Integrated Healthcare Network LLC	Jan-15	9,834	330	0.99	0.994	11,085	-6.2%
A95248	A2499	Holy Cross Physician Partners ACO, LLC	Jan-15						
A11353	A2500	WellSpan Population Health Services	Jan-15	53,727	2,235	0.97	1.039	10,179	1.0%
A05950		Health Alliance Integrated Care, LLC	Jan-15						
A25744	A2505	PACN	Jan-15	12,607	237	0.97	1.077	8,633	1.0%
A74448	A2506	Cotton-O'Neil ACO IIc	Jan-15	24,864	690	0.99	1.029	9,961	-1.2%
A73551	A2507	St. Francis Accountable Health Network	Jan-15	7,512	426	0.97	1.093	10,122	-20.6%
A75637		Loyola Physician Partners ACO, LLC	Jan-15						
A17964		RHS Regional Health Network, LLC	Jan-15						
A49534	A2528	Capital Health Accountable Care Organization, LLC	Jan-15	6,905	617	0.97	0.996	11,186	-2.2%
A72677	A2530	Signature Partners in Health LLC	Jan-15	26,646	457	1.00	0.810	8,168	8.5%
A73256		Trinity Health Michigan d/b/a St. Mary Mercy Hospital	Jan-15						
A99784		Health Collaborative of Central Ohio LLC	Jan-15						
A83232		Arkansas HIgh Performance Network ACO, LLC	Jan-15						
A07732		Mary Washington Health Alliance, LLC.	Jan-15						
A65633	A2542	Baylor Scott & White Quality Alliance	Jan-15	129,866	4,616	0.98	0.983	10,679	7.1%
A88553	A2550	Franciscan ACO, Inc.	Jan-15	51,916	2,089	1.00	1.019	10,253	5.2%
A60323	A2551	Physicians ACO, LLC	Jan-15	7,689	89	0.99	1.215	11,474	15.3%

2015-2017 ID	2018-2020 ID	Name	Initial Start Date	Beneficiaries	Providers	Quality Score	Average Risk Score	Benchmark	Savings
**ACOs that left N	MSSP before 2020 show	blank values							
A59161	A2552	LifeBridge Health ACO, LLC	Jan-15	17,932	1,056	0.97	0.956	12,852	-1.9%
A34814	A2557	DE MSSP	Jan-15	18,449	118	0.99	1.076	10,329	10.5%
A07334		Connected Care, LLC	Jan-15						
A29195	A2559	Healthcare Partners of the North Country	Jan-15	8,803	1,172	0.97	0.989	10,452	1.9%
A60023		Advanced Premier Physicians ACO	Jan-15						
A81088	A2569	Doctors ACO, LLC	Jan-15	11,834	191	0.97	0.980	10,538	4.3%
A23513	A2570	SLPA ACO, LLC	Jan-15	17,158	581	0.97	1.041	9,215	7.0%
A86004	A2571	NewYork Quality Care	Jan-15	34,239	5,540	0.97	1.066	13,218	8.6%
A95812	A2575	Prisma Health Upstate Network, LLC	Jan-15	59,673	3,406	0.97	0.978	9,668	0.8%
A92234		CHWN ACO	Jan-15						
A60552	A2580	Innovative Health Alliance of New York, LLC	Jan-15	20,770	1,853	0.99	1.022	10,558	4.2%
A59192	A2581	Franciscan Riverview Health ACO	Jan-15	5,234	232	0.97	0.952	8,694	-0.1%
A83956	A2584	Carroll ACO, LLC	Jan-15	8,723	315	0.97	0.941	11,506	-0.9%
A74449		Quality Health Alliance-ACO LLC	Jan-15						
A51793	A2587	Springfield Clinic ACO, LLC	Jan-15	21,289	618	0.97	0.961	10,047	-0.1%
A39107	A2591	Mission Health Partners, Inc.	Jan-15	50,278	4,356	0.97	0.933	8,992	3.5%
A25701	A2592	BayCare Physician Partners ACO, LLC	Jan-15	43,692	2,008	0.98	1.141	11,279	2.7%
A24605	A2596	Carolina Medical Home Network Accountable Care Organization LLC	Jan-15	7,091	252	0.97	0.886	9,424	5.5%
A14417	A2597	Genesys PHO, L.L.C.	Jan-15	9,598	393	0.97	1.087	10,825	3.6%
A71487	A2598	UMASS Memorial Accountable Care Organization, INC.	Jan-15	45,908	3,285	0.98	0.984	11,178	2.8%
A34708	A2599	Ascension Care Management Health Partners Evansville, LLC	Jan-15	11,017	558	0.98	0.964	10,268	-1.2%
A75625	A2600	Ascension Care Management Health Partners Indianapolis, LLC	Jan-15	27,573	3,086	1.00	0.943	9,250	6.1%
A17606	A2601	Ascension Care Management Health Partners Birmingham, LLC	Jan-15						
A47392	A2602	Valley Connected Care	Jan-15	9,434	1,157	1.00	1.022	10,417	-7.2%
A23437	A2612	Bassett Accountable Care Partners, LLC	Jan-15	12,004	1,489	0.98	0.961	11,733	1.8%
A81076	A2616	Mercy Health ACO, LLC	Jan-15	134,096	6,801	0.97	1.058	10,110	4.6%
A87355	A2617	Penn State Health Care Partners	Jan-15	12,769	2,031	0.97	0.983	10,574	-3.2%

2015-2017 ID	2018-2020 ID	Name	Initial Start Date	Beneficiaries	Providers	Quality Score	Average Risk Score	Benchmark	Savings
**ACOs that left I	MSSP before 2020 show	blank values							
A85343	A2619	IRCCO	Jan-15	42,104	6,652	0.97	0.972	11,294	-6.8%
A96888	A2620	Northwestern Medicine Physician Network ACO	Jan-15	73,403	4,370	0.98	0.952	10,472	-1.3%
A33146	A2622	Reid ACO	Jan-15						
A65906		Northwest Rural ACO	Jan-15						
A37598		National Rural ACO II LLC	Jan-15						
A35510		NEQCA Accountable Care, Inc.	Jan-15						
A60506	A2628	Adena Healthcare Collaborative, LLC	Jan-15	8,309	809	0.97	1.076	11,247	0.3%
A63260	A2631	WCHN ACO	Jan-15	18,616	1,091	0.98	0.993	11,809	-0.9%
A86344	A2634	Akira Health of Los Angeles Inc	Jan-15	4,713	59	0.97	0.877	11,243	7.5%
A24144		Physicians Accountable Care Solutions, LLC	Jan-15						
A32730		MHT-ACO	Jan-15						
A87299	A2643	PA MSSP PMA	Jan-15	7,973	47	0.98	1.028	10,041	13.4%
A66096		Arkansas High Performance Network ACO of FQHC, LLC	Jan-15						
A07433	A2645	Mission Health Care Network, LLC	Jan-15	24,398	668	0.97	0.970	9,367	3.9%
A55003		CHESS MSSP, LLC	Jan-15						
A57266	A2654	West Tennessee Clinical Partners	Jan-15	30,698	389	0.97	0.998	9,810	5.0%
A03716		Bluegrass Clinical Partners LLC	Jan-15						
A47655	A2656	Chrysalis Medical Services, LLC	Jan-15	5,101	32	0.97	1.170	13,338	7.7%
A76834	A2660	Integrated Medical Staff of Jackson, P.C.	Jan-15	10,888	206	0.97	0.978	9,323	6.4%
A02219	A2662	Texas Rural ACO	Jan-15						
A94900		Western Maryland Physician Network LLC	Jan-15						
A79410	A2666	BMC Integrated Care Services, Inc.	Jan-15	13,164	1,999	0.97	0.981	12,020	9.5%
A48017		SSMOK ACO, LLC	Jan-15						
A98243	A2671	USMM ACCOUNTABLE CARE PARTNERS, LLC	Jan-15	17,714	1,203	0.98	1.787	26,699	6.0%
A50281	A2675	Pricare ACO, LLC	Jan-15						
A71749		Integra Community Care Network LLC	Jan-15						
A47336	A2680	Suburban Health ACO	Jan-15						

2015-2017 ID	2018-2020 ID	Name	Initial Start Date	Beneficiaries	Providers	Quality Score	Average Risk Score	Benchmark	Savings
**ACOs that left !	MSSP before 2020 show	v blank values							
A07769	A2683	Orange Accountable Care of New York	Jan-15	11,140	76	0.99	1.016	11,931	10.0%
A69405	A2684	Coastal Plains Network, LLC	Jan-15	40,770	3,112	1.00	0.984	9,856	1.2%
A05496	A2687	ASPA-Connected	Jan-15	6,459	189	0.97	0.938	9,517	4.3%
A80674		Arkansas High Performance Network ACO of CAH	Jan-15						
A42910	A2695	Northeast Medical Group ACO, LLC	Jan-15	26,472	1,559	0.98	1.044	12,535	8.5%
A15196	A2704	Richmond Quality, LLC	Jan-15	6,277	275	0.97	0.929	10,666	10.7%
A93114	A2705	Inspira Care Connect, LLC	Jan-15	13,252	281	0.97	0.982	11,372	1.8%
A79694	A2706	PQN - Central Texas, LLC	Jan-15	10,082	344	1.00	1.014	9,552	0.6%
A44499	A2710	Baylor St. Luke's Health Network ACO	Jan-15	16,405	1,582	0.97	1.037	12,604	8.8%
A48401		PrimeCare Select	Jan-15						
A93261	A2714	Rural Solutions, LLC	Jan-15	12,291	907	0.97	0.875	11,378	4.8%
A25097	A2729	Cleveland Clinic Medicare ACO, LLC	Jan-15	81,426	7,172	0.98	1.108	10,515	2.3%
A47101	A2733	The Health Network of Western Kentucky, LLC	Jan-15	7,876	333	0.97	1.056	10,371	-2.7%
A29177	A2735	Lehigh Valley Health Network Accountable Care Organization, LLC	Jan-15	40,875	1,670	0.98	1.026	9,787	-1.3%
A23015	A2740	Keystone Clinical Partners, LLC	Jan-15	8,215	169	0.97	1.061	9,955	9.3%
A54062	A2753	Prime Healthcare ACO	Jan-16						
A20488	A2754	UM ACO	Jan-16	10,066	137	0.97	0.958	9,928	7.7%
A71640	A2759	Valley Health Alliance	Jan-16						
A95141	A2762	LHP Accountable Care	Jan-16	7,658	485	0.98	0.962	9,714	-0.4%
A66885	A2763	Access Care Oklahoma, LLC	Jan-16	16,779	541	0.97	1.043	12,058	1.2%
A99459	A2765	GulfCoast Accountable Care Network, LLC	Jan-16	14,021	91	0.97	1.146	10,842	4.8%
A70007	A2767	OICP	Jan-16	17,681	576	0.97	1.104	11,131	0.5%
A69673	A2772	Citrus ACO	Jan-16	11,196	78	0.99	1.266	9,621	15.1%
A72971	A2773	Think ACO, LLC	Jan-16	6,971	67	0.98	1.063	9,594	3.1%
A20168	A2778	Physician Quality Partners, LLC	Jan-16	19,638	356	0.99	0.996	9,898	2.0%
A96978	A2782	AmpliPHY of Texas ACO LLC	Jan-16						
A12439	A2783	HSHS ACO, L.L.C.	Jan-16	19,282	629	0.98	1.071	10,812	6.2%

60

October 2021

2015-2017 ID	2018-2020 ID	Name	Initial Start Date	Beneficiaries	Providers	Quality Score	Average Risk Score	Benchmark	Savings
**ACOs that left N	MSSP before 2020 show	blank values							
A54464	A2801	Central Florida ACO	Jan-16	7,677	130	0.99	1.087	11,633	4.9%
A61540	A2802	Space Coast ACO	Jan-16	5,602	39	1.00	1.149	12,355	2.2%
A53342	A2806	Eastern Kentucky Clinical Partners, LLC	Jan-16						
A84924	A2809	KY MSSP	Jan-16	6,686	36	0.98	1.190	9,246	11.3%
A24077	A2811	Abacus Health LLC	Jan-16	27,473	217	0.97	0.976	8,605	8.2%
A91712	A2814	University of Iowa Health Alliance Accountable Care Organization, LLC	Jan-16						
A33500	A2820	Accountable Care Coalition of Northeast Georgia, LLC	Jan-16	7,945	69	0.97	0.947	9,153	-1.1%
A71684	A2824	Hudson Accountable Care, LLC	Jan-16	9,906	551	0.98	0.928	10,997	13.3%
A50347	A2827	Baptist Physician Alliance ACO LLC	Jan-16						
A78429	A2830	CareAlliance: An Accountable Care Organization, LLC	Jan-16						
A65119	A2831	Community Care Partnership of Maine, LLC	Jan-16	16,678	863	0.98	0.909	10,570	3.7%
A09392	A2832	Matrix ACO LLC	Jan-16						
A03133	A2833	Integrated Health Collaborative, LLC	Jan-16	11,095	648	0.98	1.017	9,537	1.9%
A64090	A2840	Next ACO of Nature Coast	Jan-16	7,347	48	0.99	1.209	10,625	-0.4%
A99911	A2841	Prisma Health Midlands Network, LLC	Jan-16	15,663	1,590	0.98	0.970	9,329	3.1%
A90925	A2844	Central Minnesota ACO, LLC	Jan-16	14,350	2,408	1.00	1.052	11,692	8.1%
A54198		Mercy Accountable Care Network, LLC	Jan-16						
A58031	A2852	Winding River ACO	Jan-16						
A59816	A2856	Prairie Hills Care Organization	Jan-16						
A38977	A2858	Great Plains Care Organization	Jan-16						
A61487	A2860	Mountain Prairie ACO	Jan-16						
A84870	A2861	Iowa Rural ACO	Jan-16						
A97980	A2862	Illinois Rural ACO	Jan-16						
A43071	A2864	Suburban Health ACO 2	Jan-16						
A75055	A2866	Indiana Rural ACO	Jan-16						
A45565	A2867	Greater Michigan Rural ACO	Jan-16						
A17748	A2869	Southern Michigan Rural ACO	Jan-16						

2015-2017 ID	2018-2020 ID	Name	Initial Start Date	Beneficiaries	Providers	Quality Score	Average Risk Score	Benchmark	Savings
**ACOs that left M	ISSP before 2020 show	blank values							
A69337	A2871	New Hampshire Rural ACO	Jan-16						
A41540	A2872	Ohio River Basin ACO	Jan-16						
A55037	A2876	Magnolia-Evergreen ACO	Jan-16						
A85619	A2879	North Mississippi Connected Care Alliance	Jan-16						
A80689	A2880	Hattiesburg Clinic ACO	Jan-16	19,821	692	0.99	1.039	11,152	5.7%
A33509	A2882	Deep South Regional ACO	Jan-16						
A55033		Care Covenant	Jan-16						
A46443	A2890	Minnesota Rural ACO	Jan-16						
A60541	A2892	MORIN ACO	Jan-16						
A38567	A2893	Mountain West ACO	Jan-16						
A27169	A2895	High Sierras-Northern Plains ACO	Jan-16						
A53441	A2909	FL MSSP	Jan-16	8,278	31	1.00	1.179	9,929	6.7%
A94144	A2915	TPN Health Partners, LLC	Jan-16	5,125	513	1.00	1.048	10,996	-0.4%
A17196	A2916	KS MSSP	Jan-16	14,133	365	0.98	1.001	9,668	9.8%
A18013	A2918	LA MSSP 2016	Jan-16	15,225	91	0.97	1.082	10,569	12.6%
A79194	A2920	WV MSSP 2016	Jan-16	8,121	70	0.98	1.108	9,301	9.0%
A84144	A2949	Heartland Physicians ACO, Inc.	Jan-16						
A47151		Sandhills Accountable Care Alliance, LLC	Jan-16						
A66931	A2952	Alliance ACO, LLC	Jan-16	8,894	120	0.97	1.061	12,216	3.4%
A10162		St. Josephs Health Accountable Care Organization LLC	Jan-16						
A33934	A2971	Accountable Care Organization of Floyd Medical Center, LLC	Jan-16						
A20938	A2972	Delaware Care Collaboration DCC LLC	Jan-16	7,650	103	0.98	0.967	10,537	3.0%
A02551	A2973	LTC ACO	Jan-16	6,186	1,867	0.97	1.455	30,104	-0.6%
A12017	A2975	Baptist Health Care Partners, LLC	Jan-16	55,309	2,146	0.97	0.999	9,520	3.5%
A57853	A3004	Life Health Services, LLC	Jan-16	8,608	634	0.97	1.038	12,318	4.5%
A40908	A3009	MILESTONE HEALTH, INC.	Jan-16						
A12141		Health Leaders Medicare ACO Network	Jan-16						

2015-2017 ID	2018-2020 ID	Name	Initial Start Date	Beneficiaries	Providers	Quality Score	Average Risk Score	Benchmark	Savings
**ACOs that left N	MSSP before 2020 show	blank values							
A56403	A3012	Consolidated Medical Practices of Memphis, PLLC	Jan-16	10,660	120	0.97	0.968	9,920	-1.6%
A06512	A3016	ProMedica Health Network, Inc.	Jan-16	24,743	2,650	0.97	1.046	10,347	3.1%
A93592	A3020	Kentucky Physicians for Accountable Care, LLC	Jan-16						
A27912	A3021	Princeton HealthCare Partners, LLC	Jan-16	6,782	314	0.97	0.963	10,198	7.7%
A38726	A3029	CHRISTUS Health Quality Care Alliance	Jan-16	63,512	2,694	0.97	1.039	11,401	4.5%
A22038	A3030	Northwell Health ACO	Jan-16	66,902	8,569	0.97	0.978	11,986	2.8%
A26666	A3043	Kentucky Primary Care Alliance	Jan-16						
A82552	A3046	Empire State Health Partners, LLC	Jan-16						
A20392	A3047	MS MSSP	Jan-16	17,673	232	0.97	1.046	10,499	11.1%
A50190	A3053	eBrightHealth ACO	Jan-16	41,415	2,192	0.99	1.009	10,454	4.6%
A68005		Bay Area Medical Associates Accountable Care Organization, LLC.	Jan-16						
A47940		CHRISTUS Louisiana ACO	Jan-16						
A28055	A3070	Western Kentucky Clinical Partners, LLC	Jan-16						
A19490	A3073	AccoCare	Jan-16	6,331	278	0.98	0.878	9,903	2.1%
A87238	A3075	Tar River Health Alliance, LLC	Jan-16	8,299	108	0.98	1.016	10,102	7.3%
A53560	A3083	Affiliated ACO, LLC	Jan-16						
A23652	A3086	GHN ACO, LLC	Jan-16						
A53506	A3091	California ACO	Jan-16						
A48272	A3094	Avant MSO	Jan-16	17,304	190	0.99	0.936	9,424	1.3%
A20311	A3102	San Juan Accountable Care Organization, LLC	Jan-16						
A57563	A3103	Accountable Care of NEFL, LLC	Jan-16	3,635	74	0.97	1.156	11,594	6.2%
A76184	A3104	Rocky Mountain Accountable Care Organization, LLC	Jan-16						
A08783	A3105	Prime Accountable Care , LLC	Jan-16	6,407	281	0.98	1.091	12,852	-3.9%
A16388	A3118	MissouriHealth+	Jan-16						
A76503		CHRISTUS Santa Rosa Quality Care Alliance, LLC	Jan-16						
A28163	A3143	CVCHiP	Jan-16						
A26399	A3151	Beacon Rural Health, LLC	Jan-16	10,546	1,599	0.97	1.059	11,331	4.9%

A17-21	2015-2017 ID	2018-2020 ID	Name	Initial Start Date	Beneficiaries	Providers	Quality Score	Average Risk Score	Benchmark	Savings
Add	**ACOs that left	MSSP before 2020 show	blank values							
A17421	A74494	A3155	Peninsula Regional Clinically Integrated Network, LLC	Jan-16						
A3727 A3178 Care-Efectame, LLC Jan-16 A39907 A3167 MediSiar Accountable Care, LLC Jan-16 Companies <	A69266	A3173	Baxter Physician Partners	Jan-16	8,854	284	0.97	1.021	9,917	-3.5%
A3937 A3187 Medistar Accountable Care, LLC Jan-16 7,094 684 0,97 0,952 9,209 -2 A73012 A3198 Cayuga Health Partners Jan-16 7,094 684 0,97 0,952 9,209 -2 A13888 A3218 Health First Partners, LLC Jan-17 2,772 1,277 0,39 1,023 0,00 0 A41919 A3222 Nav-Certin Health Partners, LLC Jan-17 2,777 1,277 0,39 1,023 0,00 1,00 1,00 1,00 0 0 A42936 A3227 Nox-Certin Health Partners, LLC Jan-17 31,009 5,09 0,39 0,100 1,140 0 A3293 A2328 East Tewas Accountable Care Organization, LLC Jan-17 31,009 0,09 0,39 0,26 9,68 0 A11599 A3237 Independent Physistions ACO, LLC Jan-17 31,00 0,97 0,26 9,24 5 A11599 A3238 Southern California	A17421		Oregon ACO LLC	Jan-16						
A78012 A319S Cayuga Health Partners A1808A A3218 Health First Partners, LLC A1808A A3218 Autora Accountable Care Organization LLC A1808A A3218 Autora Accountable Care Organization LLC A1808A A3224 Autora Accountable Care Organization LLC A1808A A3224 Next Passa Accountable Care Organization LLC A1808A A3228 East Texas Accountable Care Organization LLC A1808A A3228 East Texas Accountable Care Organization LLC A1808A A3228 Privis Quality Network of Gorgia A1809A A3230 Privis Quality Network of Gorgia A1809A A3230 Independent Physicians ACO, LLC A1819A A3230 North State Quality Care Network, LLC A1819A A3230 North State Quality Care Network, LLC A1819A A3230 North State Quality Care Network, LLC A1819A A3230 Privis Quality Care Network A1819A A3230 Privis Qua	A19727	A3178	Care4Texans, LLC	Jan-16						
A1388 A3218 Health First Parmens LLC Jan-16 7,101 40 1.00 1.137 9,700 0.00 1.44119 A3224 Aurora Accountable Care Organization LLC Jan-17 23,727 1,277 0.99 1.023 1.003 1.003 1.449 A6081 A3227 NexCentra Health Parmers, LLC Jan-17 5,811 43 0.97 1.030 11,439 0.04 A3288 East Pexas Accountable Care Organization, LLC Jan-17 5,811 43 0.97 1.030 11,439 0.04 A3289 A3280 Priva Quality Network of Georgia Jan-17 31,609 508 0.98 0.98 0.999 9.888 6.04 A3298 A3298 North State Quality Care Network, LLC Jan-17 7.344 0.97 0.990 0.990 9.888 0.090 9.988 0.090 9.988 0.090 9.888 0.090 9.990 9.990 9.888 0.090 9.990 9.990 9.888 0.090 9.990 9.888 0.090 9.990 9.888 0.090 9.990 9.888 0.090 9.990 9.888 0.090 9.990 9.888 0.090 9.990 9.888 0.090 9.990 9.888 0.090 9.990 9.888 0.090 9.990 9.888 0.090 9.990 9.990 9.990 9.990 9.990 9.990 9.990 9.990 9.990 9.990 9.990 9.990 9.990 9	A03907	A3187	MedStar Accountable Care, LLC	Jan-16						
A64119 A3224 Aurora Accountable Care Organization LLC Jan-17 23,727 1,277 0,99 1,023 1,001 4,001	A78012	A3195	Cayuga Health Partners	Jan-16	7,094	684	0.97	0.952	9,209	-0.8%
A40681 A3227 NexCentra Health Partners, LLC Jan-17 5,811 43 0,97 1,030 1,149 0 A82836 A3228 East Texas Accountable Care Organization, LLC Jan-17 5,811 43 0,97 1,030 1,1499 0 A92836 A3236 Privia Quality Network of Georgia Jan-17 31,609 508 0,98 0,99 9,668 6 A11599 A3237 Independent Physicians ACO, LLC Jan-17 31,609 508 0,98 0,999 9,668 6 A11398 A3237 Independent Physicians ACO, LLC Jan-17 31,609 508 0,98 0,999 9,668 6 A11338 A3238 Southern Calliforthia Integrated Care Network, LLC Jan-17 70,348 2,139 0,97 0,926 9,248 6 A01930 A3250 Pedmont Clinic ACO LLC Jan-17 7,034 9,19 0,97 1,176 1,171 6 A60477 Pedmont Community Health Collaborative, LLC Jan-17	A13888	A3218	Health First Partners , LLC	Jan-16	7,101	40	1.00	1.137	9,700	0.9%
A88846 A3228 East Texas Accountable Care Organization, LLC Jan-17 5.811 43 0.97 1.030 11.499 0.04 A92336 A3236 Privia Quality Network of Georgia Jan-17 31.609 508 0.98 0.999 9.666 6 A11599 A3237 Independent Physicians ACO, LLC Jan-17 31.609 508 0.98 0.999 9.666 6 A63633 A3237 Independent Physicians ACO, LLC Jan-17 31.73 31.73 31.73 31.73 31.73 31.73 31.73 31.73 31.73 31.73 31.73 31.73 31.73 31.74 31.73 31.74	A64119	A3224	Aurora Accountable Care Organization LLC	Jan-17	23,727	1,277	0.99	1.023	10,001	4.1%
A32936 A3236 Privia Quality Network of Georgia Jan-17 31,609 508 0,98 0,999 9,668 6 A11599 A3237 Independent Physicians ACO, LLC Jan-17 Jan-17 <t< th=""><td>A40581</td><td>A3227</td><th>NexCentra Health Partners, LLC</th><td>Jan-17</td><td></td><td></td><td></td><td></td><td></td><td></td></t<>	A40581	A3227	NexCentra Health Partners, LLC	Jan-17						
A11589 A327 Independent Physicians ACO, LLC A63633 A328 Southern California Integrated Care Network, LLC A63633 A328 Southern California Integrated Care Network, LLC A611338 A329 North State Quality Care Network, LLC A01930 A3240 WakeMed Key Community Care, LLC A01930 A3250 Piedmont Cinic ACO LLC A02768 A3250 Piedmont Cinic ACO LLC A0417 70,348 2,139 0,97 0,926 9,248 6 A30442 A3253 Foundation Accountable Care Network A0417 Jan-17 A4299 A3257 Piedmont Community Health Collaborative, LLC A02768 A3270 Michigan 2017 ACO A02769 A3270 Netrin Primary Care ACO, LLC A0417 Jan-17 A05844 A3272 Netrin Primary Care ACO, LLC A0417 Jan-17 A05850 A3270 Ventura County Foundation for Medical Care ACO A0417 Jan-17 A05850 A3260 Pirme Care Managers, LLC A05851 A3261 Roper St. Francis Health Alliance A05874 A3281 Healthcare Solutions Network A05874 Jan-17 A05883 A3280 Healthcare Solutions Network A05875 Jan-17 A05883 A3281 Roper St. Francis Health Alliance A05877 Jan-17 A05883 A3281 Roper St. Francis Health Alliance A05877 Jan-17 A05883 A3281 Healthcare Solutions Network A05887 Jan-17 A05883 A3281 Roper St. Francis Health Alliance A05887 Jan-17 A05883 A3281 Roper St. Francis Health Alliance A05887 Jan-17 A05883 A3281 Roper St. Francis Health Alliance A05887 Jan-17 A05883 A3281 Roper St. Francis Health Alliance A05887 Jan-17 A05883 A3281 Roper St. Francis Health Alliance A05887 Jan-17 A05883 A3281 Jan-17 A05883 A3281 Roper St. Francis Health Alliance A05887 Jan-17 A05883 A3281 Jan-17 A05883	A88846	A3228	East Texas Accountable Care Organization, LLC	Jan-17	5,811	43	0.97	1.030	11,499	0.5%
A3238 Southern California Integrated Care Network, LLC Jan-17 A11338 A3239 North State Quality Care Network, LLC Jan-17 A01930 A3240 WakeMed Key Community Care, LLC Jan-17 A02768 A3250 Pledmont Clinic ACO LLC Jan-17 70,348 2,139 0.97 0.926 9,248 6 A30142 A3253 Foundation Accountable Care Network Jan-17 70,348 1,469 0.97 0.926 9,248 6 A60477 Palm Accountable Care Organization, LLC Jan-17 1,469 0.97 0.176 14,712 6 A6269 A3270 Michigan 2017 ACO Jan-17 7,334 97 0.99 1,135 10,289 11 A94589 A3273 Netrine Primary Care ACO, LLC Jan-17 9,408 88 1,00 0,940 11,330 15 A93187 A3277 Ventura County Foundation for Medical Care ACO Jan-17 16,236 267 1,00 0,985 10,068 6 A68742	A92936	A3236	Privia Quality Network of Georgia	Jan-17	31,609	508	0.98	0.999	9,666	6.0%
A11338 A329 North State Quality Care Network, LLC Jan-17 A01930 A3240 WakeMed Key Community Care, LLC Jan-17 A02768 A3250 Piedmont Clinic ACO LLC Jan-17 70,348 2,139 0,97 0,926 9,248 6 A30142 A3253 Foundation Accountable Care Network Jan-17 9,566 1,469 0,97 1,176 14,712 6 A60477 Palm Accountable Care Organization, LLC Jan-17 A42909 A3257 Piedmont Community Health Collaborative, LLC Jan-17 A62769 A3270 Michigan 2017 ACO Jan-17 7,334 97 0,99 1,135 10,289 11 A66844 A3272 Netrin Primary Care ACO, LLC Jan-17 9,408 88 1,00 0,940 11,330 5 A94689 A3273 Nebraska Health Network, LLC Jan-17 3,355 2,041 0,98 1,027 10,050 3 A93187 A3270 Ventura County Foundation for Medical Care ACO Jan-17 16,236 2,67 1,00 0,985 10,608 6 A68742 A3281 Roper St. Francis Health Alliance Jan-17 26,296 679 0,98 0,927 9,438 2 A516677 A3283 Healthcare Solutions Network Jan-17 56,891 2,932 1,00 1,076 10,897 4	A11599	A3237	Independent Physicians ACO, LLC	Jan-17						
A01930 A3240 WakeMed Key Community Care, LLC Jan-17 A02768 A3250 Piedmont Clinic ACO LLC Jan-17 A02768 A3253 Foundation Accountable Care Network Jan-17 A02768 A3253 Foundation Accountable Care Network Jan-17 A02768 A3257 Piedmont Community Health Collaborative, LLC Jan-17 A02769 A3270 Michigan 2017 ACO Jan-17 A06844 A3272 Netrin Primary Care ACO, LLC Jan-17 A04859 A3273 Nebraska Health Network, LLC Jan-17 A35853 A3260 Prime Care Managers, LLC Jan-17 A35853 A3280 Prime Care Managers, LLC Jan-17 A368742 A3281 Roper St. Francis Health Alliance Jan-17 A36874 Jan-17 A36884 A3283 Healthcare Solutions Network A97 A328 A988 A997 A998 A997 A998 A997 A998 A998	A63633	A3238	Southern California Integrated Care Network, LLC	Jan-17						
A02768 A3250 Piedmont Clinic ACO LLC Jan-17 70,348 2,139 0.97 0.926 9,248 6 A30142 A3253 Foundation Accountable Care Network Jan-17 9,566 1,469 0.97 1.176 14,712 6 A60477 Palm Accountable Care Organization, LLC Jan-17 A42909 A3257 Piedmont Community Health Collaborative, LLC Jan-17 A62769 A3270 Michigan 2017 ACO Jan-17 7,334 97 0.99 1.135 10,289 11 A06844 A3272 Netrin Primary Care ACO, LLC Jan-17 9,408 88 1.00 0.940 11,330 5 A94589 A3273 Nebraska Health Network, LLC Jan-17 33,355 2,041 0.98 1.027 10,050 33 A93187 A3277 Ventura County Foundation for Medical Care ACO Jan-17 A35853 A3280 Prime Care Managers, LLC Jan-17 16,236 267 1.00 0.985 10,608 6 A68742 A3281 Roper St. Francis Health Alliance Jan-17 56,891 2,932 1.00 1.076 10,897 4 A56874 A3283 Healthcare Solutions Network Jan-17 56,891 2,932 1.00 1.076 10,897 4	A11338	A3239	North State Quality Care Network, LLC	Jan-17						
A30142 A3253 Foundation Accountable Care Network Jan-17 9,566 1,469 0.97 1.176 14,712 6.74	A01930	A3240	WakeMed Key Community Care, LLC	Jan-17						
A60477 Palm Accountable Care Organization, LLC Jan-17 A42909 A3257 Piedmont Community Health Collaborative, LLC Jan-17 A62769 A3270 Michigan 2017 ACO Jan-17 7,334 97 0.99 1.135 10,289 11 A06844 A3272 Netrin Primary Care ACO, LLC Jan-17 9,408 88 1.00 0.940 11,330 5 A94589 A3273 Nebraska Health Network, LLC Jan-17 33,355 2,041 0.98 1.027 10,050 3 A93187 A3277 Ventura County Foundation for Medical Care ACO Jan-17 A35853 A3280 Prime Care Managers, LLC Jan-17 16,236 267 1.00 0.985 10,608 6 A68742 A3281 Roper St. Francis Health Alliance Jan-17 26,296 679 0.98 0.927 9,438 2 A51677 A3283 Healthcare Solutions Network Detwork Jan-17 56,891 2,932 1.00 1.076 10,897 4	A02768	A3250	Piedmont Clinic ACO LLC	Jan-17	70,348	2,139	0.97	0.926	9,248	6.1%
A42909 A3257 Piedmont Community Health Collaborative, LLC A62769 A3270 Michigan 2017 ACO Jan-17 7,334 97 0.99 1.135 10,289 11 A06844 A3272 Netrin Primary Care ACO, LLC Jan-17 9,408 88 1.00 0.940 11,330 5 A94589 A3273 Nebraska Health Network, LLC Jan-17 33,355 2,041 0.98 1.027 10,050 3 A93187 A3277 Ventura County Foundation for Medical Care ACO Jan-17 A35853 A3280 Prime Care Managers, LLC Jan-17 16,236 267 1.00 0.985 10,608 6 A68742 A3281 Roper St. Francis Health Alliance Jan-17 26,296 679 0.98 0.927 9,438 2 A51677 A3283 Healthcare Solutions Network Jan-17 56,891 2,932 1.00 1.076 10,897 4	A30142	A3253	Foundation Accountable Care Network	Jan-17	9,566	1,469	0.97	1.176	14,712	6.9%
A62769 A3270 Michigan 2017 ACO Jan-17 7,334 97 0.99 1.135 10,289 11 A06844 A3272 Netrin Primary Care ACO, LLC Jan-17 9,408 88 1.00 0.940 11,330 5 A94589 A3273 Nebraska Health Network, LLC Jan-17 33,355 2,041 0.98 1.027 10,050 3 A93187 A3277 Ventura County Foundation for Medical Care ACO Jan-17 A35853 A3280 Prime Care Managers, LLC Jan-17 16,236 267 1.00 0.985 10,608 6 A68742 A3281 Roper St. Francis Health Alliance Jan-17 26,296 679 0.98 0.927 9,438 22 A51677 A3283 Healthcare Solutions Network	A60477		Palm Accountable Care Organization, LLC	Jan-17						
A06844 A3272 Netrin Primary Care ACO, LLC Jan-17 9,408 88 1.00 0.940 11,330 5 A94589 A3273 Nebraska Health Network, LLC Jan-17 33,355 2,041 0.98 1.027 10,050 3 A93187 A3277 Ventura County Foundation for Medical Care ACO Jan-17 A35853 A3280 Prime Care Managers, LLC Jan-17 16,236 267 1.00 0.985 10,608 6 A68742 A3281 Roper St. Francis Health Alliance Jan-17 26,296 679 0.98 0.927 9,438 2 A51677 A3283 Healthcare Solutions Network Jan-17 56,891 2,932 1.00 1.076 10,897 4	A42909	A3257	Piedmont Community Health Collaborative, LLC	Jan-17						
A94589 A3273 Nebraska Health Network, LLC Jan-17 33,355 2,041 0.98 1.027 10,050 3 A93187 A3277 Ventura County Foundation for Medical Care ACO Jan-17 A35853 A3280 Prime Care Managers, LLC Jan-17 16,236 267 1.00 0.985 10,608 6 A68742 A3281 Roper St. Francis Health Alliance Jan-17 26,296 679 0.98 0.927 9,438 2 A51677 A3283 Healthcare Solutions Network Jan-17 56,891 2,932 1.00 1.076 10,897 4	A62769	A3270	Michigan 2017 ACO	Jan-17	7,334	97	0.99	1.135	10,289	11.0%
A93187 A3277 Ventura County Foundation for Medical Care ACO A35853 A3280 Prime Care Managers, LLC A368742 A3281 Roper St. Francis Health Alliance A3283 Healthcare Solutions Network Jan-17 16,236 267 1.00 0.985 10,608 679 0.98 0.927 9,438 220 1.00 1.076 10,897 420 1000 1000 1000 1000 1000 1000 1000	A06844	A3272	Netrin Primary Care ACO, LLC	Jan-17	9,408	88	1.00	0.940	11,330	5.4%
A35853 A3280 Prime Care Managers, LLC Jan-17 16,236 267 1.00 0.985 10,608 66 A68742 A3281 Roper St. Francis Health Alliance Jan-17 26,296 679 0.98 0.927 9,438 22 A51677 A3283 Healthcare Solutions Network Jan-17 56,891 2,932 1.00 1.076 10,897 4	A94589	A3273	Nebraska Health Network, LLC	Jan-17	33,355	2,041	0.98	1.027	10,050	3.9%
A68742 A3281 Roper St. Francis Health Alliance Jan-17 26,296 679 0.98 0.927 9,438 2 A51677 A3283 Healthcare Solutions Network Jan-17 56,891 2,932 1.00 1.076 10,897 4	A93187	A3277	Ventura County Foundation for Medical Care ACO	Jan-17						
A51677 A3283 Healthcare Solutions Network Jan-17 56,891 2,932 1.00 1.076 10,897 4	A35853	A3280	Prime Care Managers, LLC	Jan-17	16,236	267	1.00	0.985	10,608	6.0%
	A68742	A3281	Roper St. Francis Health Alliance	Jan-17	26,296	679	0.98	0.927	9,438	2.6%
A17907 A3285 Collom & Carney Clinic ACO, LLC Jan-17	A51677	A3283	Healthcare Solutions Network	Jan-17	56,891	2,932	1.00	1.076	10,897	4.1%
	A17907	A3285	Collom & Carney Clinic ACO, LLC	Jan-17						

2015-2017 ID	2018-2020 ID	Name	Initial Start Date	Beneficiaries	Providers	Quality Score	Average Risk Score	Benchmark	Savings
**ACOs that left N	MSSP before 2020 show	blank values							
A81399	A3287	NPG Health Collaborative LLC	Jan-17	16,222	2,105	0.97	0.929	11,646	-5.0%
A13910	A3299	CA Santa Barbara MSSP	Jan-17	11,725	91	0.97	1.060	9,817	8.5%
A70186	A3301	Utah 2017 ACO	Jan-17	19,214	336	0.97	1.008	9,079	4.1%
A73083	A3303	Missouri 2017 ACO	Jan-17						
A27712	A3309	Best Health, ACO LLC	Jan-17						
A58996	A3317	McLaren High Performance Network, LLC	Jan-17	36,743	2,362	0.98	1.062	10,741	3.2%
A66075	A3318	Community Care Collaborative of Pennsylvania and New Jersey LLC	Jan-17	28,089	713	0.97	1.005	10,175	4.3%
A28428	A3320	Texas Panhandle Clinical Partners ACO LLC	Jan-17	15,327	1,084	0.98	0.940	11,919	1.4%
A85734	A3323	Richmond Good Help ACO	Jan-17	36,239	559	0.97	0.984	9,885	5.2%
A21780	A3324	Hampton Roads Good Help ACO	Jan-17	9,305	204	0.99	1.071	10,043	4.8%
A81899	A3325	Southeastern Health Partners Medicare ACO, LLC	Jan-17	57,214	1,639	0.98	0.922	9,042	2.6%
A08031	A3326	Kentucky Good Help ACO	Jan-17						
A60591	A3328	Healthy Communities ACO, LLC	Jan-17						
A61428	A3332	University of Maryland Quality Care Network, LLC	Jan-17						
A83175		South Shore Physician-Hospital Organization, Inc	Jan-17						
A86437	A3355	Allied Providers ACO LLC	Jan-17						
A80158	A3356	Kennebec Region Health Alliance	Jan-17						
A93701	A3367	South Texas ACO Clinical Partners LLC	Jan-17	7,488	250	0.98	1.031	14,158	9.4%
A14287	A3378	AllCare Health Alliance	Jan-17	9,385	379	0.98	0.981	10,944	2.2%
A40688	A3379	Pacific Accountable Care, LLC	Jan-17	9,354	303	0.97	0.930	11,117	6.9%
A94770		Primaria ACO, LLC	Jan-17						
A29197	A3388	Maury Regional Health Network, LLC	Jan-17	6,725	264	0.99	0.974	10,316	-0.7%
A25421	A3391	CHESS Value, LLC	Jan-17	10,295	374	0.97	0.954	9,098	5.2%
A42791	A3396	Emerald Coast ACO, LLC	Jan-17						
A56744	A3397	MercyOne ACO I	Jan-17	24,823	3,633	0.97	0.962	11,127	-1.8%
A78741	A3399	MHN Partners ACO	Jan-17						
A70782	A3442	MUSC Health Alliance, LLC	Jan-17	18,786	1,966	0.97	1.035	10,733	1.8%

2015-2017 ID	2018-2020 ID	Name	Initial Start Date	Beneficiaries	Providers	Quality Score	Average Risk Score	Benchmark	Savings
**ACOs that left N	MSSP before 2020 show	blank values							
A10885	A3451	Care is Primary ACO LLC	Jan-17						
A16074	A3452	Crystal Run Healthcare ACO, LLC	Jan-17	14,672	446	0.97	1.094	12,041	3.6%
A98866	A3457	PA MSSP Legacy + Gateway	Jan-17	5,965	427	1.00	1.051	11,016	4.6%
A16978	A3458	AR MI UT MSSP	Jan-17	6,819	71	0.97	1.076	10,587	13.0%
A04812	A3462	NM Care ACO, LLC	Jan-17						
A36733	A3464	Onslow Partners in Care	Jan-17						
A77005	A3466	Louisiana Primary Care Accountable Care Organization, LLC	Jan-17	10,277	656	0.97	0.838	9,957	10.4%
A24538	A3470	Affirmant Health Partners	Jan-17	67,811	6,340	0.98	1.008	9,786	3.6%
A70159	A3476	Rochester Regional Health ACO, Inc.	Jan-17	18,707	2,565	0.97	0.986	11,176	2.7%
A48800	A3477	Community Health Provider Alliance	Jan-17	17,021	970	0.97	0.843	10,160	9.0%
A79765	A3483	BetterCARE Partners	Jan-17						
A37836	A3504	Novant Health Accountable Care Organization I, LLC	Jan-17	71,171	3,185	0.98	1.016	9,572	2.8%
A44621	A3507	Novant Health UVA Health System Accountable Care Organization, LLC	Jan-17	6,680	226	0.98	0.890	8,578	3.6%
A10434	A3509	OneHealth Nebraska ACO, LLC	Jan-17	12,663	81	0.97	0.922	9,240	4.6%
A81280	A3520	VOP Accountable Care LLC	Jan-17						
A14059	A3527	Kansas Clinical Improvement Collaborative, LLC	Jan-17	34,784	2,826	0.98	0.959	11,933	2.8%
A31531	A3531	UCMCNACO, LLC	Jan-17	8,505	1,848	0.98	1.237	15,082	0.3%
A28656	A3365	TC2, LLC	Jan-17	21,915	1,357	0.97	1.094	11,408	5.4%
A95421		Banner Network Colorado, LLC	Jan-17						
A33636	A3454	Trinity Health Integrated Care	Jan-17	72,956	4,601	0.97	1.035	10,805	3.8%
A86874	A3235	MACIPA	Jan-17	10,563	582	0.97	1.029	11,004	6.1%
A86729	A3327	New York Medical Partners ACO, LLC	Jan-17	49,278	5,191	0.97	1.037	13,168	4.5%
A71094	A3247	TXCIN ACO	Jan-17	9,692	141	0.97	0.945	10,274	1.3%
A46655	A3521	Scripps Accountable Care Organization, LLC	Jan-17	43,512	2,245	0.97	0.995	11,406	2.2%
A37048	A3383	St Joseph's/Candler Advocate Health Network, LLC	Jan-17						
A29630	A3536	Accountable Care Network of Independent Physicians, LLC	Jan-17						
A32693	A3321	Osler Health ACO, LLC	Jan-17						

2015-2017 ID	2018-2020 ID	Name	Initial Start Date	Beneficiaries	Providers	Quality Score	Average Risk Score	Benchmark	Savings
**ACOs that left !	MSSP before 2020 show	blank values							
A96182	A3336	Lifespan Health Alliance, LLC	Jan-17	17,615	1,668	1.00	1.024	10,533	0.3%
A60454	A3274	Premier Care Community, LLC	Jan-17	14,651	184	0.97	0.976	10,562	9.9%
A47728	A3539	Orange Accountable Care Organization of South Florida LLC	Jan-17	15,861	338	0.99	1.157	12,873	11.0%
A28661	A3229	Banner Health Network	Jan-17	58,151	1,717	1.00	1.008	9,979	3.0%
A79400	A3361	UOP ACO, LLC	Jan-17	4,192	87	0.97	1.022	10,689	6.7%
A91221	A3282	St. Rose Quality Care Network, LLC	Jan-17						
A77059		Beth Israel Deaconess Care Organization	Jan-17						
A62006	A3486	Patient Care Network of Oklahoma, LLC	Jan-17	13,278	407	0.97	0.916	10,841	6.0%
A72596	A3473	Houston Methodist Coordinated Care	Jan-17	32,677	1,473	0.99	1.112	12,560	6.5%
A43804	A3302	WV MSSP Community Health Center	Jan-17	22,385	447	0.97	0.946	9,199	6.4%
A92795	A3380	MercyOne ACO III	Jan-17	39,607	1,464	0.97	0.996	9,264	1.8%
A58444	A3363	VillageMD New Hampshire ACO, LLC	Jan-17						
A64256	A3289	OSF Healthcare System	Jan-17	45,220	2,892	0.98	1.049	9,929	5.6%
A94754	A3319	Mid-Atlantic Collaborative Care, LLC	Jan-17	9,744	51	1.00	0.928	9,213	11.6%
A89928	A3266	Empire ACO LLC	Jan-17	6,608	322	0.97	1.224	18,579	-5.4%
A89941		SPACO	Jan-17						
A55626		UCHealth Integrated Network	Jan-17						
A55300	A3510	Baptist Accountable Care, LLC	Jan-17						
A47448	A3446	Caribbean Accountable Care, LLC	Jan-17						
A30824	A3394	Prime Healthcare ACO II LLC	Jan-17						
A44604	A3475	Trillium Health, LLC	Jan-17	12,483	347	1.00	0.896	8,351	5.4%
A37948	A3233	NRH ACO LLC	Jan-17						
	A3547	Physician Partners of Western PA LLC	Jan-18	44,884	3,136	0.99	0.964	9,984	2.9%
	A3548	Bethesda Health Quality Alliance, LLC	Jan-18	15,549	726	0.97	1.065	12,473	2.8%
	A3549	Holy Name Medical Center ACO, LLC	Jan-18	21,867	764	0.97	0.997	11,854	9.4%
	A3551	United Physicians ACO	Jan-18	13,787	546	1.00	1.043	10,951	8.1%
	A3554	Community Health Center Network Of Idaho, LLC	Jan-18	16,750	642	0.97	0.854	9,820	3.3%

2015-2017 ID	2018-2020 ID	Name	Initial Start Date	Beneficiaries	Providers	Quality Score	Average Risk Score	Benchmark	Savings
**ACOs that left I	MSSP before 2020 show	v blank values							
	A3555	Inspire Health Partners, LLC	Jan-18	11,146	347	0.98	0.988	8,771	-3.1%
	A3557	Orange Accountable Care Organization LLC	Jan-18	9,770	168	0.99	1.083	11,583	11.1%
	A3560	St. Luke's Medicare ACO	Jan-18	45,647	2,327	0.98	1.074	10,599	4.0%
	A3562	Primary Comprehensive Care ACO LLC	Jan-18	6,314	116	0.99	0.958	9,621	-0.4%
	A3563	ACO West Virginia	Jan-18	39,824	4,674	0.97	1.054	10,209	0.1%
	A3565	CPSI ACO 2 LLC	Jan-18						
	A3566	Myriad Health Alliance	Jan-18	95,699	4,270	0.98	0.998	11,190	3.0%
	A3570	CPSI ACO 7 LLC	Jan-18						
	A3571	CPSI ACO 8 LLC	Jan-18						
	A3574	Care Pledge Alliance	Jan-18						
	A3575	Wilderness Health ACO	Jan-18	7,885	1,126	0.97	0.961	9,456	-7.0%
	A3576	Berkshire ACO	Jan-18	9,038	1,161	0.97	1.019	11,678	-6.9%
	A3577	Mountlake ACO	Jan-18	12,124	2,135	0.97	0.948	11,209	1.2%
	A3578	Prairie Vista Care Organization	Jan-18	11,704	1,998	0.97	0.930	11,430	1.0%
	A3579	Huntsville ACO	Jan-18	12,102	1,004	0.97	1.016	9,934	6.8%
	A3580	Caravan Health Collaborative ACO	Jan-18	158,429	21,404	0.97	0.936	10,627	3.0%
	A3588	Cleveland Clinic Florida Integrated Health	Jan-18	36,033	1,338	0.98	1.043	11,289	-1.0%
	A3591	ColigoCare, LLC	Jan-18	20,118	739	0.99	1.036	11,453	4.7%
	A3596	Genovista Health, LLC	Jan-18	6,502	140	0.97	1.026	12,360	11.0%
	A3597	Pacific Private Practice Network, Inc	Jan-18	8,903	113	1.00	1.058	15,255	-7.0%
	A3598	Acorn Network, LLC	Jan-18	4,915	403	0.97	1.154	14,648	16.9%
	A3599	CVACC	Jan-18	15,081	861	0.99	1.001	10,364	-4.7%
	A3602	VillageMD Chicago ACO, LLC	Jan-18	24,209	328	0.98	1.005	10,091	3.8%
	A3603	Accountable Care Organization of Aurora, LLC	Jan-18	47,871	3,641	0.99	1.051	10,241	4.9%
	A3612	QHI ACO	Jan-18	19,235	681	0.97	1.036	11,721	1.1%
	A3613	UPQC	Jan-18	6,838	317	0.98	0.932	9,250	7.6%
	A3617	Boulder Valley Care Network, LLC	Jan-18	9,258	499	0.97	0.791	8,264	-0.9%

2015-2017 ID	2018-2020 ID	Name	Initial Start Date	Beneficiaries	Providers	Quality Score	Average Risk Score	Benchmark	Savings
**ACOs that left	MSSP before 2020 show	v blank values							
	A3620	Independent Physicians Accountable Care	Jan-18	10,930	179	0.97	1.027	10,385	-6.2%
	A3621	Kootenai Accountable Care, LLC	Jan-18	12,948	570	0.98	0.913	8,599	-7.3%
	A3623	St. Luke's ACO, LLC	Jan-18	13,865	397	0.97	0.990	9,501	-0.1%
	A3624	UC Davis Health ACO	Jan-18	23,896	1,799	0.97	1.052	13,145	-2.9%
	A3627	Keep Well ACO LLC	Jan-18	8,614	241	0.98	1.289	17,086	-3.3%
	A3629	PathfinderHealth, LLC	Jan-18	9,643	777	0.97	0.895	9,575	2.8%
	A3630	Opportunity MSSP	Jan-18	27,565	250	0.97	0.981	10,122	4.1%
	A3631	MultiCare Connected Care, LLC	Jan-18	36,533	3,508	0.98	1.044	10,337	4.1%
	A3632	Community Healthcare Partners ACO, Inc.	Jan-18	21,672	838	0.97	1.098	12,458	3.8%
	A3633	Baptist Health/UAMS Accountable Care Alliance	Jan-18	38,482	2,788	0.97	1.074	10,874	3.3%
	A3644	Lifecare ACO LLC	Jan-18	15,614	743	0.98	0.984	11,506	3.3%
	A3646	PRIMARY PARTNERS LLC	Jan-18	11,896	179	0.97	1.187	11,139	0.0%
	A3647	CCMH-MRHC ACO	Jan-18	7,623	354	0.97	1.037	10,289	4.2%
	A3648	Stillwater Collaborative Care ACO	Jan-18	15,210	215	1.00	0.972	9,562	-3.2%
	A3649	INTEGRIS ACO	Jan-18	24,277	569	1.00	1.031	10,236	2.9%
	A3663	CHSPSC ACO 1, LLC	Jan-18	8,069	382	0.98	0.921	10,702	5.9%
	A3664	CHSPSC ACO 2, LLC	Jan-18	14,159	1,027	0.97	0.910	9,022	-0.3%
	A3667	GW Health Network	Jan-18	6,670	1,083	0.97	0.876	10,721	6.6%
	A3669	DOCACO GULF COAST, LLC	Jan-18	9,415	78	0.99	0.945	9,507	2.1%
	A3670	The Iowa Clinic, P.C.	Jan-18						
	A3743	Accountable Care of Nevada, LLC	Jan-18						
	A3671	Einstein Care Partners, LLC	Jan-18	10,397	1,098	0.97	0.979	10,724	12.0%
	A3675	Carolinas HealthCare System ACO, LLC	Jan-18	79,112	5,504	0.98	0.957	9,543	1.9%
	A3677	McLeod Healthcare Network, LLC	Jan-18	37,160	1,025	0.97	0.929	8,532	-4.6%
	A3680	SIGNATURE NETWORK LLC	Jan-18						
	A3687	Northeast Georgia Health Partners	Jan-18	22,198	1,053	0.99	1.011	9,342	1.1%
	A3689	St. Dominic Medical Associates, LLC	Jan-18						

2015-2017 ID	2018-2020 ID	Name	Initial Start Date	Beneficiaries	Providers	Quality Score	Average Risk Score	Benchmark	Savings
**ACOs that left	MSSP before 2020 show	w blank values							
	A3692	CHSPSC ACO 15, LLC	Jan-18	9,448	335	0.98	0.987	9,601	5.9%
	A3693	CHSPSC ACO 16, LLC	Jan-18	8,798	646	0.97	0.829	7,873	-0.5%
	A3694	CHSPSC ACO 17, LLC	Jan-18	10,221	711	0.97	1.028	10,602	-7.9%
	A3696	Crestwood Regional Healthcare Alliance	Jan-18	14,399	306	0.99	0.936	8,559	2.9%
	A3698	CHSPSC ACO 21, LLC	Jan-18	12,262	560	0.97	0.992	9,940	-1.6%
	A3702	NorthShore Physician Associates Value Based Care, LLC	Jan-18	49,021	2,077	0.98	0.961	9,842	7.1%
	A3712	CHSPSC ACO 6, LLC	Jan-18	40,486	2,354	0.97	1.005	12,093	-2.1%
	A3714	CHSPSC ACO 7, LLC	Jan-18	20,763	634	0.97	0.992	10,241	3.7%
	A3715	CHSPSC ACO 8, LLC	Jan-18	12,037	536	0.98	0.950	9,817	5.0%
	A3716	CHSPSC ACO 9, LLC	Jan-18	11,096	262	0.97	0.977	9,947	2.2%
	A3717	The Ohio State Health ACO, LLC	Jan-18	13,652	2,651	0.97	1.190	15,660	3.6%
	A3718	Foothill Accountable Care Medical Group, Inc.	Jan-18	6,434	429	0.97	0.981	12,692	8.6%
	A3719	CHSPSC ACO 10, LLC	Jan-18	17,105	568	0.98	1.054	10,345	-0.4%
	A3720	HealthChoice, LLC	Jan-18	19,810	501	0.97	0.941	9,125	-4.2%
	A3722	CHSPSC ACO 12, LLC	Jan-18	11,006	426	1.00	0.965	9,034	-2.1%
	A3723	CHSPSC ACO 13, LLC	Jan-18	27,451	710	0.98	0.981	9,577	-1.8%
	A3724	CHSPSC ACO 14, LLC	Jan-18	13,952	930	0.97	1.004	9,503	7.1%
	A3730	Heritage Valley Healthcare Network ACO, LLC	Jan-18	8,904	576	0.97	0.962	9,353	5.9%
	A3731	Cascadia Care Network LLC	Jan-18	5,706	386	1.00	0.990	11,383	10.5%
	A3732	St. Tammany Hospital Accountable Care Organization, LLC	Jan-18	8,627	574	0.97	1.060	11,962	1.2%
	A3738	Alabama Physician Network, LLC	Jan-18	14,906	3,165	0.97	1.084	12,469	-0.1%
	A3739	Centrus Health of Kansas City LLC	Jan-18	29,017	2,424	0.97	1.140	13,069	-2.7%
	A3745	Space Coast Independent Practice Association, LLC	Jan-18	5,870	133	1.00	1.049	9,936	-0.5%
	A3747	AdventHealth ACO	Jan-18	67,460	3,219	0.97	1.044	10,932	-0.9%
	A3759	Riverside Health Source, LLC	Jan-18	25,654	960	1.00	0.959	9,521	-1.7%
	A3760	White River Health System Clinically Integrated Network, LLC	Jan-18	6,817	441	0.97	1.027	10,067	1.9%
	A3762	Accountable Care Coalition of Alabama, LLC	Jan-18	18,748	231	0.98	0.993	9,039	0.8%

2015-2017 ID	2018-2020 ID	Name	Initial Start Date	Beneficiaries	Providers	Quality Score	Average Risk Score	Benchmark	Savings
**ACOs that left N	ASSP before 2020 show	blank values							
	A3764	Select Physicians Associates, LLC	Jan-18	9,317	156	0.98	1.124	10,948	10.1%
	A3769	UC San Diego Health Accountable Care Network	Jan-18	30,974	2,871	0.97	1.081	12,314	1.8%
	A3770	Family Choice ACO, LLC	Jan-18	11,210	435	0.97	0.864	12,829	14.7%
	A3773	McFarland Clinic, PC	Jan-18						
	A3774	Castell Accountable Care, LLC	Jan-18	51,853	4,255	0.97	1.061	9,655	2.3%
	A3775	UCSF Health ACO, LLC	Jan-18						
	A3783	Privia Quality Network Gulf Coast II, LLC	Jan-18	12,075	382	0.98	0.936	10,795	8.2%
	A3785	CareAllies Accountable Care Network LLC	Jan-18	5,602	105	0.97	0.969	11,296	-0.9%
	A3791	University Health ACO, LLC	Jan-18	10,130	552	0.98	0.992	9,426	-6.1%
	A3795	DMH Health Network, LLC	Jan-18	6,360	321	0.99	1.094	10,003	9.2%
	A3797	NCH ACO, LLC	Jan-18	14,787	413	0.97	0.991	9,752	-3.0%
	A3799	UC Irvine Health Accountable Care Organization	Jan-18	8,048	1,519	0.97	1.202	18,472	3.6%
	A3819	Accountable Care Coalition of Community Health Centers, LLC	Jan-18						
	A3822	Rush Health ACO, Inc.	Jan-18	30,061	2,377	0.97	1.063	12,565	5.4%
	A3825	OhioHealth Medicare ACO	Jan-18	37,992	2,498	0.97	0.978	10,779	-1.7%
	A3832	Connected Care of West Tennessee, LLC	Jan-18	11,062	266	0.97	0.978	10,075	0.4%
	A3834	Steward National Care Network, Inc.	Jan-18	161,364	5,766	1.00	1.064	11,517	3.8%
	A3835	Connected Care of East Tennessee, LLC	Jan-18	9,330	848	0.97	0.996	10,596	-8.9%
	A3837	Healthcare Quality Partners LLC	Jan-18	9,693	103	0.98	1.081	11,843	7.3%
	A3839	Connected Care of Mississippi, LLC	Jan-18						
	A3840	Connected Care of Middle Tennessee, LLC	Jan-18	21,686	3,201	0.97	1.075	11,275	4.2%
	A3841	KENNEDY HEALTH ALLIANCE	Jan-18	10,164	360	0.97	0.992	11,865	5.3%
	A3852	Saint Francis Hospital Medicare ACO, LLC	Jan-18						
	A3859	Accountable Care Coalition of New Jersey, LLC	Jan-18						
	A3864	Baptist Physician Partners ACO, LLC	Jan-18	40,723	499	0.97	0.969	9,853	3.7%
	A3873	Adventist Health Accountable Care, LLC	Jan-18	20,927	862	0.98	0.975	12,731	3.0%
	A3877	Coastal One Health Partners	Jan-18	13,139	585	0.97	1.023	10,380	-2.4%

2015-2017 ID	2018-2020 ID	Name	Initial Start Date	Beneficiaries	Providers	Quality Score	Average Risk Score	Benchmark	Savings
**ACOs that left I	MSSP before 2020 show	blank values							
	A3886	PRIME ACCOUNTABLE CARE WEST, LLC	Jan-18	24,424	251	0.97	0.998	10,453	1.7%
	A3891	NJ MSSP	Jan-18	6,722	98	0.97	1.017	10,603	3.4%
	A3894	Appalachia MSSP	Jan-18	7,207	71	0.97	1.045	9,913	6.7%
	A3895	UMC Accountable Care LLC	Jan-18	5,330	519	0.97	1.005	12,047	7.8%
	A3896	MHC Accountable Care Organization, LLC	Jan-18	12,827	681	0.97	1.085	10,248	-6.3%
	A3899	Southeast Regional MSSP	Jan-18	10,893	78	0.99	1.068	11,193	11.1%
	A3908	MercyOne ACO IV	Jan-18	13,413	287	0.97	0.962	8,706	0.9%
	A3919	Bridges Health Partners Accountable Care Organization	Jan-18	26,746	1,974	0.97	0.998	9,437	4.4%
	A3920	MSHP ACO, LLC	Jan-18						
	A3922	Valley Medical Group-Renton	Jan-18	8,571	472	0.97	0.969	9,297	3.7%
	A4502	Western Accountable Care Organization, LLC	Jul-19	15,649	2,087	0.98	0.839	10,052	-1.1%
	A4510	Arkansas Rural Health Partnership Clinically Integrated Network, LLC	Jul-19	6,912	304	0.97	0.935	10,374	7.0%
	A4513	CAMC Health Network LLC	Jul-19	12,803	1,361	0.97	1.070	10,136	6.4%
	A4516	AtlantiCare Health Solutions, Inc.	Jul-19	13,950	615	0.97	1.024	11,055	2.8%
	A4527	Stratum Med ACO	Jul-19	83,306	3,042	0.97	1.004	9,492	3.3%
	A4529	Fairfield Community Health Partners	Jul-19	5,396	213	0.98	1.016	11,836	-3.5%
	A4531	IHealth Accountable Care LLC	Jul-19	5,456	149	0.97	1.175	13,772	-1.6%
	A4542	CA NC TN MSSP	Jul-19	4,856	92	0.97	0.982	9,805	4.1%
	A4546	KS MSSP Community Health Center	Jul-19	10,346	165	0.98	0.985	10,478	4.7%
	A4547	Alabama Southview 2019-A ACO	Jul-19	5,329	41	0.97	1.014	9,021	4.7%
	A4548	NC MSSP Legacy	Jul-19	23,934	377	0.98	0.957	9,227	8.8%
	A4551	SolutionHealth ACO LLC	Jul-19	16,412	802	0.97	0.972	10,388	1.1%
	A4553	CHS Physician Partners ACO II LLC	Jul-19	6,665	445	0.98	1.090	14,358	5.1%
	A4556	Emergent ACO, LLC	Jul-19	32,784	857	0.98	1.031	9,620	7.2%
	A4557	NH Value Care ACO, LLC	Jul-19	17,867	3,067	0.97	0.934	10,189	3.8%
	A4558	ACO Clinical Partners, LLC	Jul-19	17,928	786	0.99	0.977	10,693	8.7%
	A4559	Beth Israel Deaconess Care Organization	Jul-19	52,966	4,756	0.97	0.990	11,552	1.5%

2015-2017 ID	2018-2020 ID	Name	Initial Start Date	Beneficiaries	Providers	Quality Score	Average Risk Score	Benchmark	Savings
**ACOs that left I	MSSP before 2020 show	v blank values							
	A4563	Connected Care of Southeastern Massachusetts, Inc.	Jul-19	17,609	1,003	0.98	1.022	11,455	2.2%
	A4565	LHS Health Network LLC	Jul-19	8,322	92	0.97	1.070	12,311	0.9%
	A4566	Care Management of Southeast Missouri, LLC	Jul-19	17,130	503	0.98	0.980	9,850	3.5%
	A4568	Heartland Health ACO Inc	Jul-19	7,769	1,076	1.00	0.920	10,442	-2.2%
	A4573	Bryan Health Connect ACO, LLC	Jul-19	12,611	965	0.99	0.940	10,618	0.4%
	A4575	Integra Community Care Network, LLC.	Jul-19	15,600	1,484	0.98	1.051	10,413	1.7%
	A4577	SOMOS ACO	Jul-19	15,829	1,446	0.97	0.931	13,043	18.9%
	A4582	Southeast Health Statera Network	Jul-19	12,718	466	0.98	1.065	10,955	-3.3%
	A4585	Texoma Clinical Partners ACO, LLC	Jul-19	8,574	79	0.99	1.057	11,932	6.7%
	A4588	McAuley Health Partners ACO, LLC	Jul-19	23,679	1,663	0.97	0.966	8,822	2.7%
	A4592	Vytalize Health ACO	Jul-19	10,823	292	0.97	1.098	14,083	-2.2%
	A4596	Lafayette General Health ACO, LLC	Jul-19	6,513	145	0.98	0.919	9,312	5.0%
	A4597	Achiever Health Care Consultation and Management LLC	Jul-19	10,751	106	0.97	0.978	11,954	5.3%
	A4600	Zia ACO	Jul-19	5,282	74	0.97	0.880	7,832	4.2%
	A4601	Excelera ACO, Inc.	Jul-19	4,999	131	0.97	0.856	12,121	14.2%
	A4604	Caravan Collaborative Pathways	Jul-19	96,889	7,607	0.97	1.022	10,546	4.0%
	A4613	NH-Cares ACO LLC	Jul-19	20,197	1,449	0.97	0.914	9,898	5.2%
	A4614	QCIPN	Jul-19	15,819	1,070	0.98	0.983	9,673	3.4%
	A4617	Mayo Clinic Community ACO, LLC	Jul-19	57,696	7,316	0.98	1.106	11,355	5.1%
	A4618	Virginia Care Partners ACO	Jul-19	22,639	133	0.98	0.916	8,903	4.3%
	A4620	Health Plus Network	Jul-19	16,664	457	0.97	1.034	11,549	3.0%
	A4626	West Michigan Accountable Care Organization, LLC	Jul-19	32,834	3,681	0.98	1.002	9,634	1.3%
	A4627	Eminence Health Care, LLC	Jul-19	6,714	194	0.98	1.122	11,750	3.8%
	A4629	TRINITY HEALTH OF NEW ENGLAND ACO LLC	Jul-19	28,075	2,121	0.97	1.079	12,477	6.6%
	A4630	Optimum Independent Practice Association, LLC	Jul-19	15,291	942	0.97	1.081	10,822	0.1%
	A4638	CHI Saint Joseph Health Partners	Jul-19	21,267	1,204	0.97	1.017	9,652	2.3%
	A4641	Mass General Brigham ACO, LLC	Jul-19	126,420	11,143	0.97	1.059	11,608	4.5%

2015-2017 ID	2018-2020 ID	Name	Initial Start Date	Beneficiaries	Providers	Quality Score	Average Risk Score	Benchmark	Savings
**ACOs that left N	MSSP before 2020 show	v blank values							
	A4649	Mercycare Accountable Care Organization, LLC	Jul-19	9,165	124	0.99	1.034	8,904	6.2%
	A4650	Mission Health Coordinated Care	Jul-19	5,078	453	0.98	1.045	12,357	2.5%
	A4651	CareConnectMD ACO, Inc.	Jul-19	19,680	1,527	1.00	1.558	32,669	-12.2%
	A4652	AdvantagePoint Health Alliance - Great Lakes, LLC	Jul-19	8,835	844	0.97	0.883	8,834	-1.4%
	A4654	AdvantagePoint Health Alliance - Blue Ridge, LLC	Jul-19	9,473	340	0.97	1.010	9,762	5.5%
	A4657	AdvantagePoint Health Alliance - Laurel Highlands, LLC	Jul-19	7,464	916	0.98	0.988	9,967	3.1%
	A4659	Care Better ACO, L.L.C.	Jul-19	12,062	353	0.97	0.980	11,285	0.0%
	A4664	HC Health, LLC	Jul-19	8,093	81	1.00	0.871	8,686	5.3%
	A4665	SBMACO, LLC	Jul-19	8,291	393	1.00	0.965	10,747	-0.3%
	A4671	PA MSSP IMG + PMSI	Jul-19	5,055	100	0.97	1.059	10,386	0.9%
	A4678	UT Health San Antonio Regional Physician Network	Jul-19	11,971	1,417	1.00	1.051	11,117	-2.4%
	A4681	Florence Network LLC	Jul-19	5,219	26	0.99	0.921	10,773	1.3%
	A4690	MercyOne ACO V	Jul-19	9,455	320	0.99	1.033	9,734	-1.0%
	A4692	Avera Prairie View ACO	Jul-19	39,919	2,345	0.98	0.974	10,243	-1.9%
	A4701	Freedom Healthcare Alliance, LLC	Jul-19	7,430	80	0.97	0.947	9,594	8.8%
	A4707	Essential Health Partners ACO, LLC	Jul-19	10,621	380	0.99	0.933	10,143	5.6%
	A4709	CALIFORNIA CLINICAL PARTNERS ACO, LLC	Jul-19	18,131	429	0.98	1.026	12,210	7.1%
	A4710	Accountable Care Coalition of Southeast Partners, LLC	Jul-19	3,924	144	0.97	1.076	12,508	7.8%
	A4711	Crozer ACO	Jul-19	10,865	660	0.97	1.035	11,236	1.4%
	A4723	Community Care of Brooklyn IPA, Inc.	Jul-19	10,102	2,669	0.98	1.004	13,438	9.2%
	A4728	Network ACO	Jul-19						
	A4733	UHA ACO LLC	Jul-19	21,261	444	0.98	0.983	12,949	9.9%
	A4737	GA MSSP	Jan-20	15,026	75	1.00	1.009	8,937	5.8%
	A4742	NC MSSP 2020	Jan-20	12,425	205	1.00	1.030	9,339	4.6%
	A4744	MS MSSP Community Health Center	Jan-20	16,504	494	0.98	0.849	9,963	10.7%
	A4749	ACMG Health Systems, Inc.	Jan-20	4,607	61	0.97	1.103	13,133	-3.2%
	A4752	AL MSSP Jupiter	Jan-20	4,738	44	1.00	0.944	8,945	-3.1%

2015-2017 ID	2018-2020 ID	Name	Initial Start Date	Beneficiaries	Providers	Quality Score	Average Risk Score	Benchmark	Savings
**ACOs that left N	MSSP before 2020 show	blank values							
	A4754	Cumberland ACO, LLC	Jan-20	5,601	100	1.00	0.979	10,096	4.9%
	A4756	TX AZ AR CO UT MSSP	Jan-20	6,620	52	1.00	0.985	10,276	3.6%
	A4757	AR MSSP Community Health Center	Jan-20	6,881	166	0.97	0.843	9,450	6.5%
	A4764	Five Star ACO, LLC	Jan-20	11,060	94	1.00	1.067	9,721	2.6%
	A4765	LTC Providers ACO, Inc.	Jan-20	5,646	62	0.98	1.031	10,943	1.0%
	A4768	Banner Network Colorado, LLC	Jan-20	6,165	568	1.00	0.972	9,999	10.3%
	A4771	Emory Healthcare Network Advantage	Jan-20	41,129	4,906	1.00	1.063	11,256	3.8%
	A4774	Pathways ACO	Jan-20	4,733	87	1.00	1.405	15,858	0.7%
	A4775	CA MSSP Legacy	Jan-20	7,456	65	1.00	0.917	11,326	7.8%
	A4776	WV MSSP 2020	Jan-20	6,702	64	1.00	1.021	9,263	2.7%
	A4777	CA MSSP 2020	Jan-20	9,283	41	1.00	1.046	13,905	4.3%
	A4778	Healthier Communities ACO, LLC	Jan-20	9,784	211	1.00	1.053	11,267	6.1%
	A4779	Suburban Health Organization ACO	Jan-20	23,042	1,739	0.97	0.992	10,037	1.7%
	A4794	Advanced Doctors ACO, LLC	Jan-20	5,978	67	1.00	1.160	11,880	4.2%
	A4795	Bluestone ACO	Jan-20	6,091	108	1.00	1.733	28,666	4.8%
	A4796	Piedmont HealthCare Alliance, LLC	Jan-20	7,373	228	0.99	1.084	10,308	1.7%
	A4799	Genesis Accountable Care Organization, LLC.	Jan-20	16,416	682	0.97	0.974	9,235	3.4%
	A4803	WellStar Clinical Partners Medicare ACO, LLC	Jan-20	48,285	3,800	0.97	1.011	10,397	3.7%
	A4806	DVACO-3 LLC	Jan-20	12,186	2,226	1.00	1.087	12,038	0.4%
	A4807	360 ACO	Jan-20	4,638	245	1.00	1.317	25,334	-2.7%
	A4809	Shore Quality Partners ACO, LLC	Jan-20	6,977	167	1.00	1.041	11,937	6.2%
	A4814	Northwest Community HealthCare PHO, LLC	Jan-20	16,944	399	0.98	0.984	9,905	3.7%
	A4818	DuPage Medical Group ACO, LLC	Jan-20	54,303	1,142	1.00	0.982	10,167	2.3%
	A4824	Dignity Health Care Network LLC	Jan-20	70,308	2,119	1.00	0.948	11,711	4.7%
	A4825	Froedtert & The Medical College of Wisconsin ACO, LLC	Jan-20	16,755	1,325	1.00	0.991	9,807	0.3%
	A4830	Stony Brook ACO LLC	Jan-20	15,533	1,494	1.00	1.037	12,977	5.1%
	A4832	SSM IL ACO, LLC	Jan-20	6,383	949	0.97	1.088	11,611	3.3%

2015-2017 ID	2018-2020 ID	Name	Initial Start Date	Beneficiaries	Providers	Quality Score	Average Risk Score	Benchmark	Savings	
**ACOs that left I	**ACOs that left MSSP before 2020 show blank values									
	A4839	EXCEL HEALTH ACO LLC	Jan-20	4,549	68	1.00	1.109	13,033	3.9%	
	A4842	Midwest MSSP	Jan-20	11,055	76	1.00	0.957	9,383	6.2%	
	A4846	Premier ACO	Jan-20	6,046	71	1.00	0.942	9,598	9.0%	
	A4856	MD MSSP	Jan-20	6,767	50	1.00	0.976	9,528	8.6%	
	A4862	NJPACO R, LLC	Jan-20	7,943	58	0.99	1.134	12,982	7.1%	
	A4868	Sentara Accountable Care Organization, LLC	Jan-20	61,975	1,584	1.00	1.044	9,828	4.6%	
	A4873	Accountable Care Coalition of Northeast Partners, LLC	Jan-20	16,588	156	0.98	0.935	11,794	1.3%	
	A4876	Taconic ACO	Jan-20	9,453	679	1.00	0.986	11,311	-1.1%	
	A4884	Empire State Health Partners LLC	Jan-20	7,050	375	0.97	0.972	10,039	3.7%	
	A4885	WellMed Tampa/Orlando Medicare ACO, LLC	Jan-20	7,988	175	1.00	1.105	11,285	6.4%	
	A4888	WellMed DFW Medicare ACO, LLC	Jan-20	8,136	420	1.00	1.058	12,445	8.8%	
	A4889	WellMed Texas Medicare ACO, LLC	Jan-20	27,330	900	1.00	0.980	9,768	11.1%	
	A4893	Edward-Elmhurst Accountable Care, LLC	Jan-20	20,319	866	0.97	1.004	10,743	2.5%	
	A4894	AL MSSP Legacy	Jan-20	22,090	311	1.00	1.077	10,194	4.5%	
	A4895	WellMed Greater Texas Medicare ACO, LLC	Jan-20	4,891	189	1.00	0.977	9,875	5.6%	
	A4901	TUALITY HEALTH PLAN SERVICES	Jan-20	16,259	2,566	1.00	1.060	11,290	1.7%	
	A4911	America's ACO, LLC	Jan-20	5,399	158	1.00	1.151	13,974	1.3%	
	A4922	Circle Health Alliance, LLC	Jan-20	10,255	459	0.98	0.988	10,631	7.7%	
	A4923	Accountable Care Organization of the North Country, LLC	Jan-20	7,244	509	0.98	1.003	9,691	3.7%	
	A4924	Peninsula Regional Clinically Integrated Network, LLC	Jan-20	8,825	73	0.97	0.999	12,014	1.3%	
	A4928	Eastern Idaho Care Partners ACO LLC	Jan-20	8,053	1,341	1.00	0.855	9,908	-0.2%	

© 2021 Milliman, Inc. All Rights Reserved. The materials in this document represent the opinion of the authors and are not representative of the views of Milliman does not certify the information, nor does it guarantee the accuracy and completeness of such information. Use of such information is voluntary and should not be relied upon unless an independent review of its accuracy and completeness has been performed. Materials may not be reproduced without the express consent of Milliman.